

Revenue Insight Of Hospitality Domain

Filter by City

All

Filter by room class

All

Filter by room class

All

Revenue

1.69bn

↑ 0.2%

RevPar

7,337

↑ 0.2%

DSRN

2528

↑ 0.2%

Occupancy %

57.8%

↑ 0.0%

ADR

12.70K

↑ 0.2%

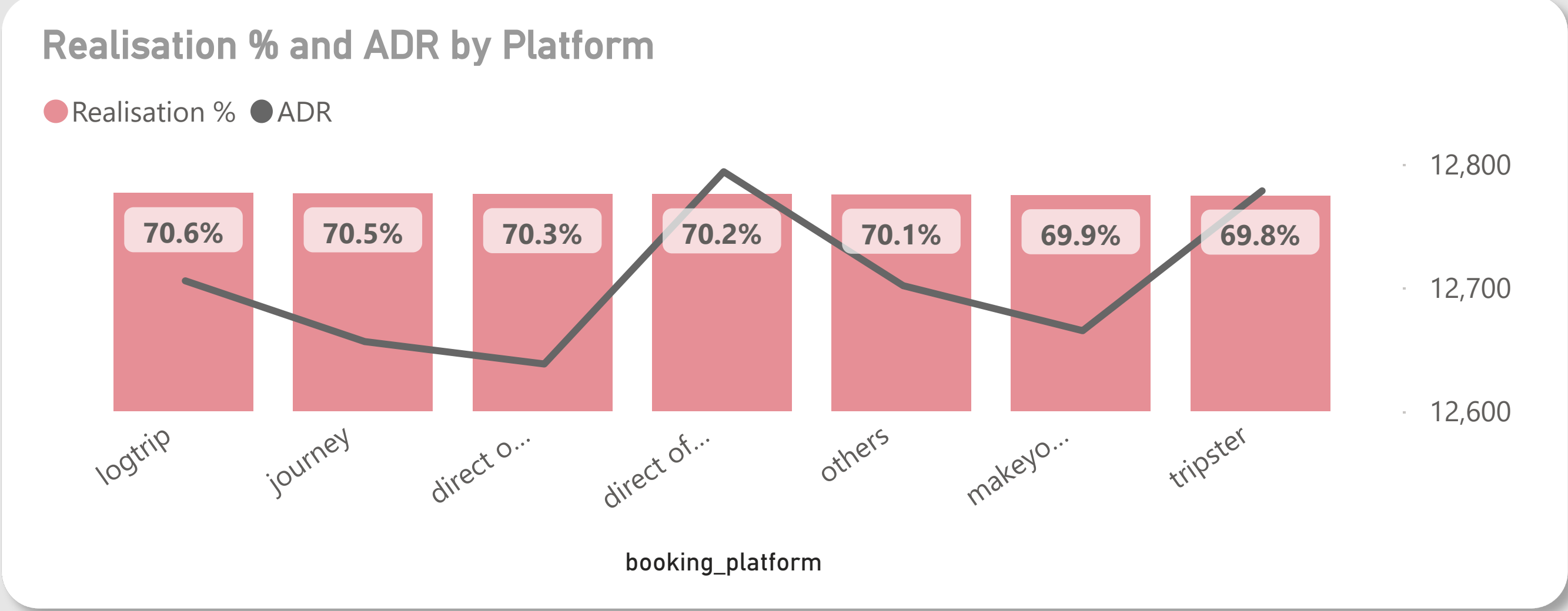
Realisation

70.1%

↓ -0.0%

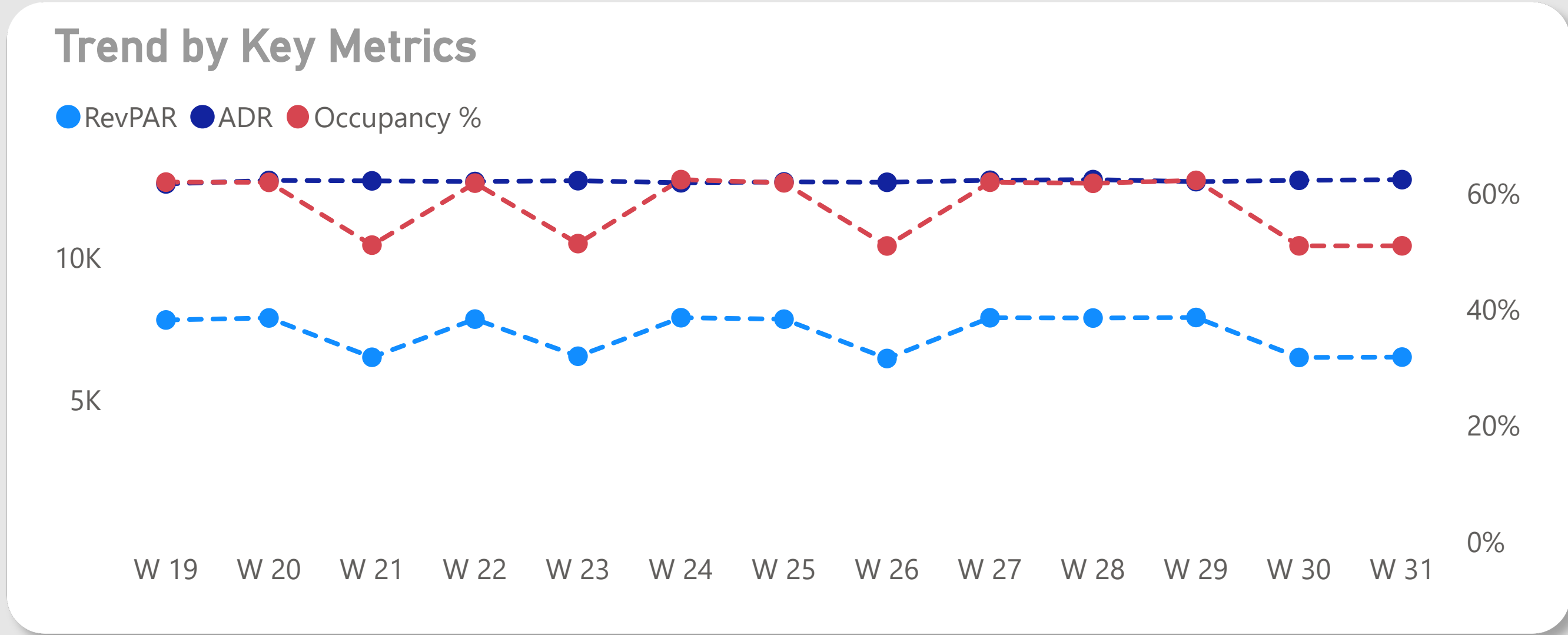
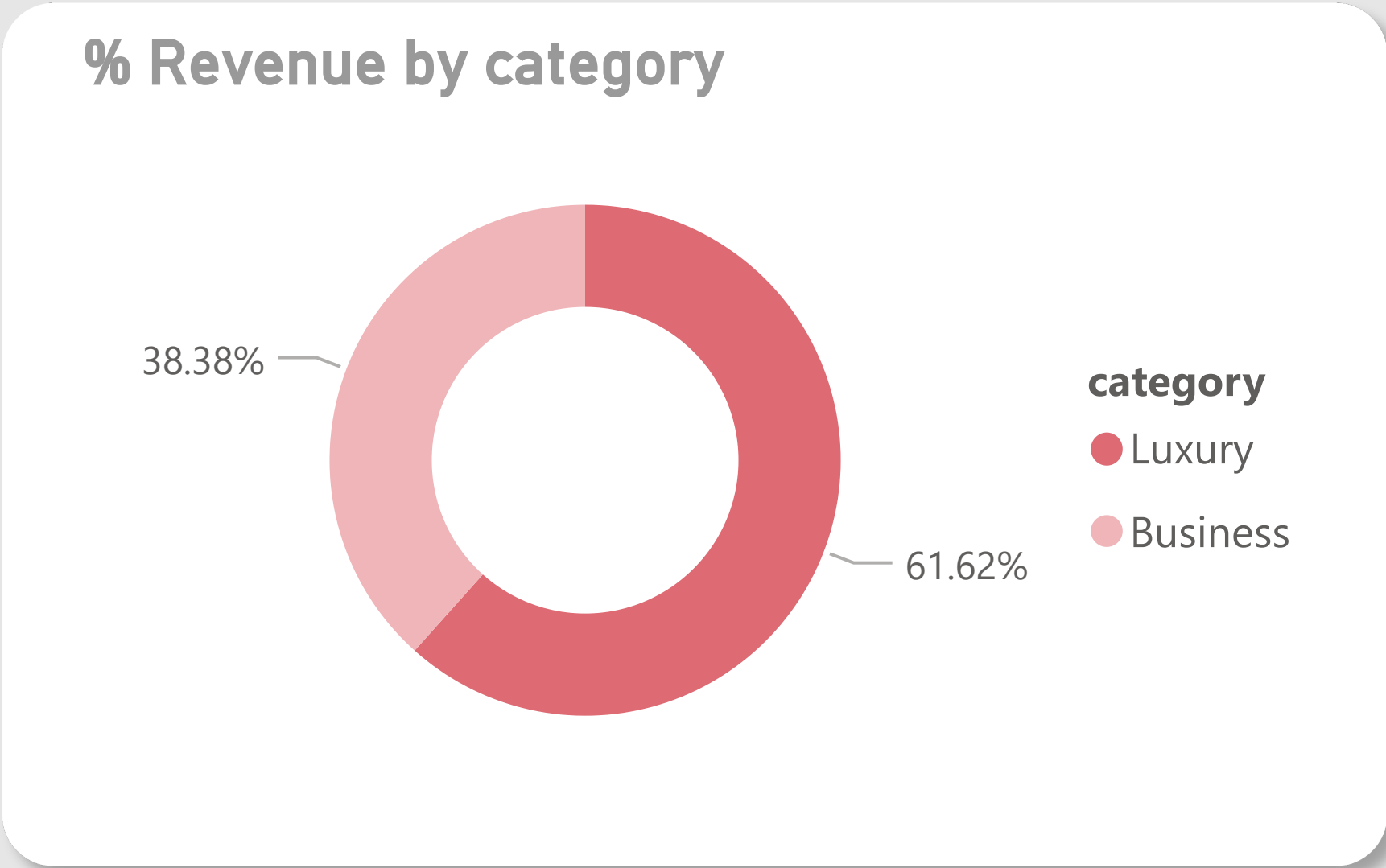
% values in bottom are Week on Week Change

| Day Type | RevPAR | Occupancy % | ADR | Realisation % |
|----------|--------|-------------|--------|---------------|
| Weekend | 7,972 | 62.6% | 12,725 | 70.6% |
| Weekday | 7,083 | 55.8% | 12,682 | 69.9% |
| Total | 7,337 | 57.8% | 12,696 | 70.1% |



May 22Jun 22Jul 22

W 19W 20W 21W 22W 23W 24W 25W 26W 27W 28W 29W 30W 31



Property by Key Metrics

| property_id | property_name | city | Revenue | Total Bookings | RevPAR | Occupancy % | ADR | DSRN | DBRN | DURN | Realisation % | Cancellation % | Average Rating |
|-------------|---------------|-----------|---------|----------------|--------|-------------|--------|------|------|------|---------------|----------------|----------------|
| 19558 | Atliq Grands | Bangalore | 54M | 4316 | 5,527 | 44.3% | 12,468 | 107 | 47 | 33 | 70.1% | 24.5% | 2.37 |
| 17564 | Atliq Seasons | Mumbai | 65M | 3934 | 7,397 | 44.6% | 16,597 | 97 | 43 | 31 | 70.6% | 24.8% | 2.30 |
| 18559 | Atliq Exotica | Hyderabad | 47M | 5192 | 4,061 | 44.6% | 9,111 | 128 | 57 | 40 | 70.6% | 24.3% | 2.33 |
| 17562 | Atliq Bay | Mumbai | 51M | 3388 | 6,803 | 44.9% | 15,167 | 83 | 37 | 26 | 69.6% | 25.4% | 2.37 |
| 18563 | Atliq Palace | Hyderabad | 44M | 4669 | 5,014 | 52.9% | 9,480 | 97 | 51 | 36 | 69.6% | 26.0% | 3.07 |
| 17560 | Atliq City | Mumbai | 87M | 5940 | 7,763 | 53.1% | 14,629 | 123 | 65 | 45 | 69.5% | 25.1% | 3.04 |
| 19561 | Atliq Blu | Bangalore | 72M | 5669 | 6,774 | 53.2% | 12,722 | 117 | 62 | 43 | 69.8% | 24.6% | 3.08 |
| 18558 | Atliq Grands | Hyderabad | 46M | 4420 | 5,514 | 53.4% | 10,331 | 91 | 49 | 34 | 69.7% | 25.1% | 3.06 |
| 16562 | Atliq Bay | Delhi | 56M | 4762 | 6,254 | 52.4% | 11,712 | 88 | 52 | 36 | 69.3% | 25.2% | 2.97 |
| Total | | | 1688M | 132939 | 7,337 | 57.8% | 12,696 | 2528 | 1461 | 1025 | 70.1% | 24.8% | 3.62 |