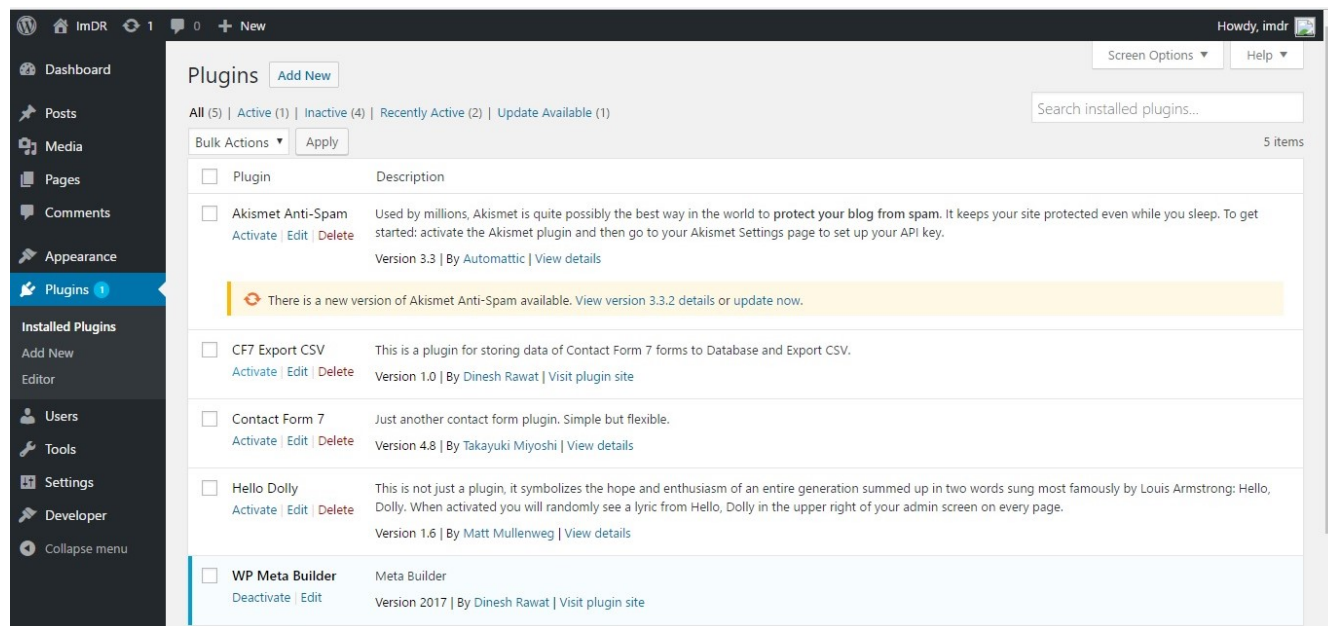
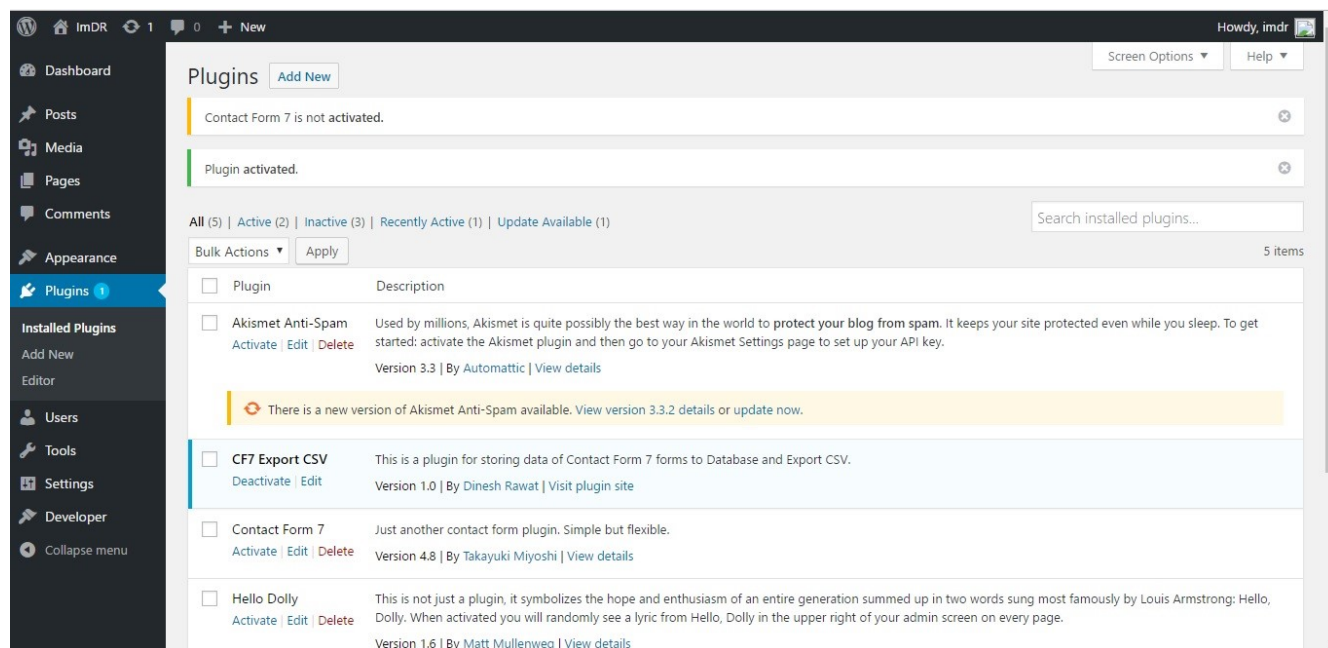


CF7 Export CSV is a plugin for storing data of Contact Form 7 forms into the database and exporting data as **CSV files**. It is a free alternative of Contact Form 7 Database, Contact Form Submissions and CFDB Plugin. This plugin is totally free. There is no limit in adding form's data into the database. You can add multiples form's data into database.

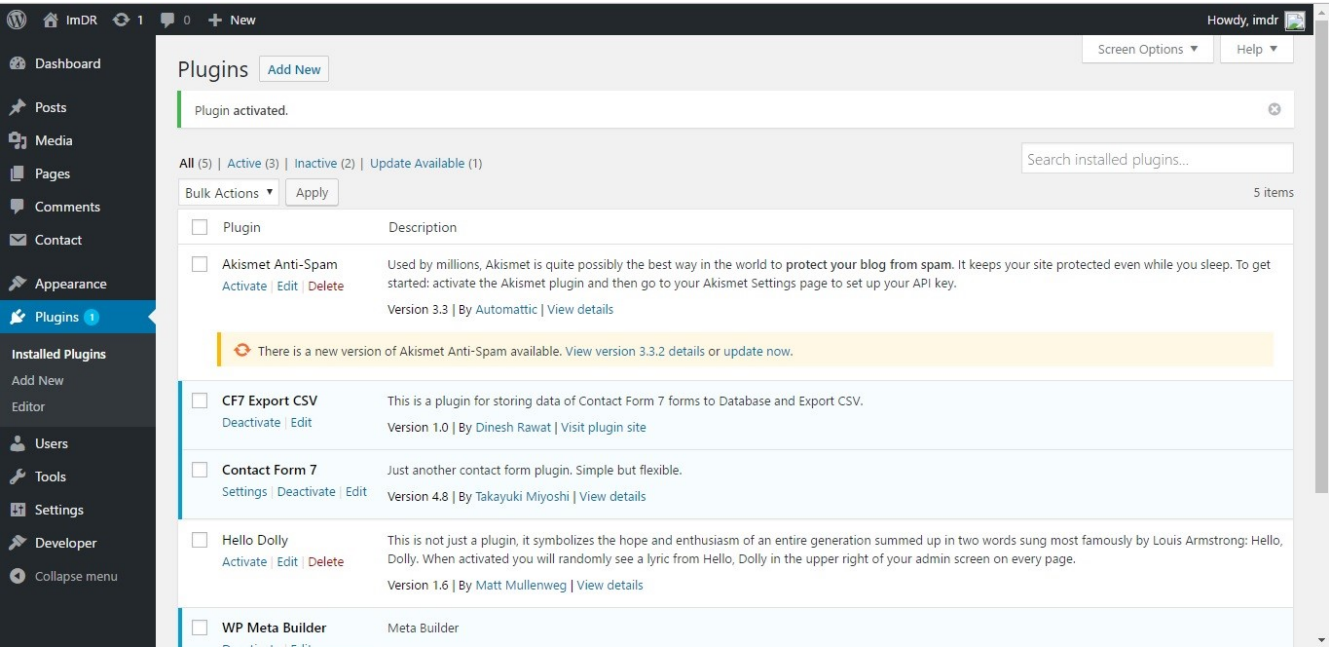
Step 1: Download **cf7-export-csv.zip** and extract it from **wp-content\plugins** (plugin folder).



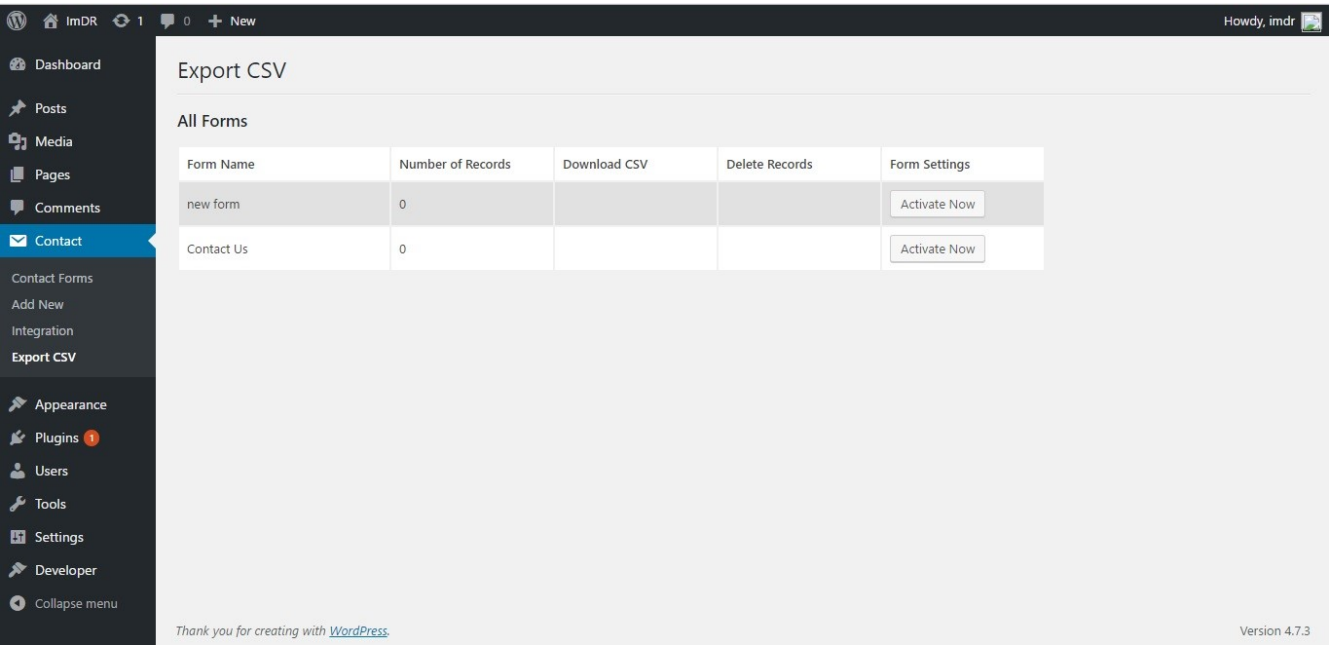
Step 2: Activate **CF7 Export CSV** plugin. It shows a message if **Contact Form 7** is not downloaded or not activated.



Step 3: After activating both the plugins (Contact Form 7 and CF7 Export CSV). Go to menu **Contact>Export CSV**.



Step 4: You can view all created Contact Forms there.



Step 5: Click on “**Active Now**” button for activating database for any form.

Export CSV

Form Deactivated Successfully.

All Forms

| Form Name | Number of Records | Download CSV | Delete Records | Form Settings |
|------------|-------------------|--------------|----------------|---------------|
| new form | 0 | | | Activate Now |
| Contact Us | 0 | | | Activated |

Thank you for creating with [WordPress](#).

Version 4.7.3

Step 6: You can view Number of Records or number of forms submitted.

Export CSV

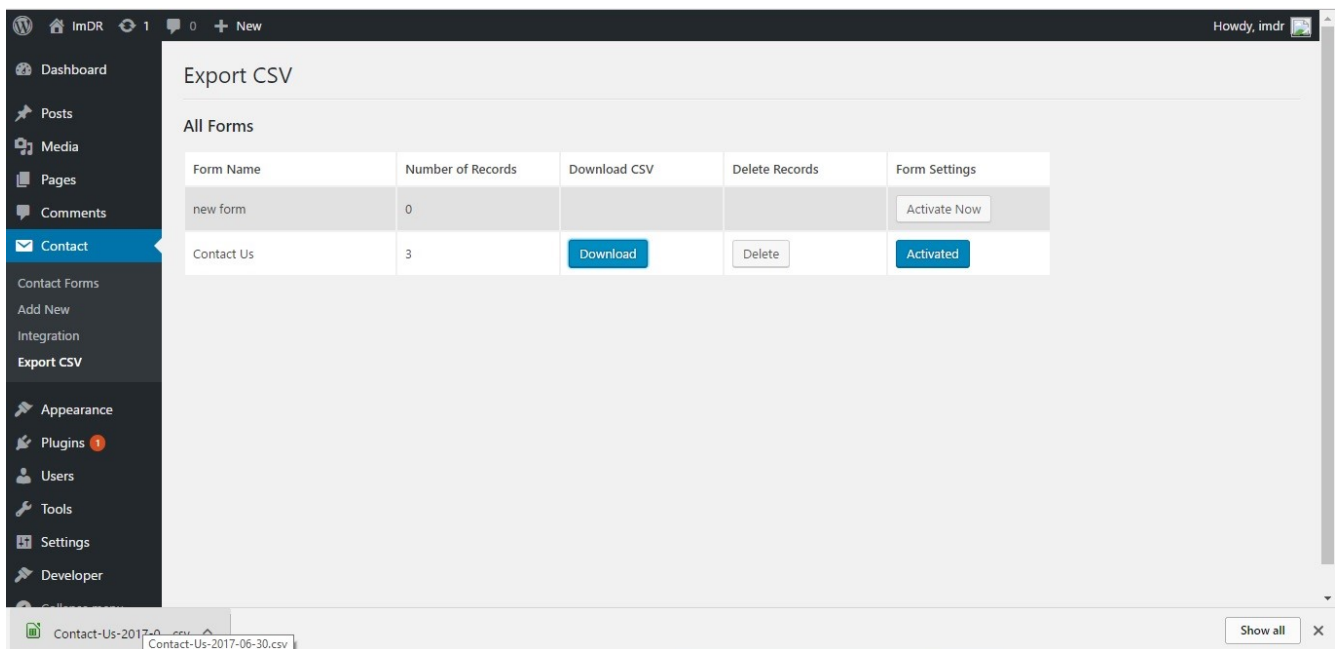
All Forms

| Form Name | Number of Records | Download CSV | Delete Records | Form Settings |
|------------|-------------------|--------------|----------------|---------------|
| new form | 0 | | | Activate Now |
| Contact Us | 3 | Download | Delete | Activated |

Thank you for creating with [WordPress](#).

Version 4.7.3

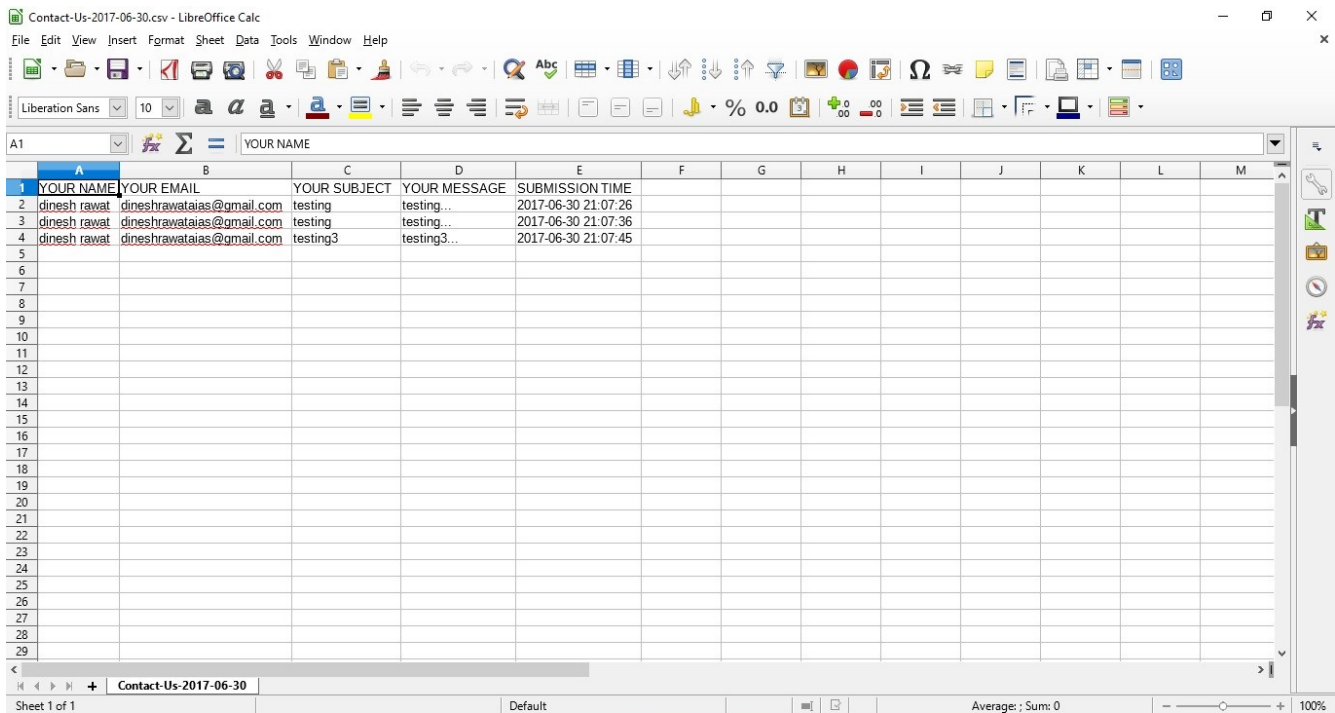
Step 7: Press “Download” button and a file {Form-name}-{date}.csv get downloaded.



The screenshot shows the WordPress 'Export CSV' interface. On the left is a sidebar with navigation links: Dashboard, Posts, Media, Pages, Comments, Contact (highlighted), Contact Forms, Add New, Integration, Export CSV, Appearance, Plugins (1), Users, Tools, Settings, and Developer. The main content area is titled 'Export CSV' and 'All Forms'. It contains a table with the following data:

| Form Name | Number of Records | Download CSV | Delete Records | Form Settings |
|------------|-------------------|--------------|----------------|---------------|
| new form | 0 | | | Activate Now |
| Contact Us | 3 | Download | Delete | Activated |

Below the table, a file download bar shows 'Contact-Us-2017-06-30.csv' with a 'Show all' button.



The screenshot shows the LibreOffice Calc spreadsheet 'Contact-Us-2017-06-30.csv'. The spreadsheet has the following columns: YOUR NAME, YOUR EMAIL, YOUR SUBJECT, YOUR MESSAGE, and SUBMISSION TIME. The data is as follows:

| | A | B | C | D | E | F | G | H | I | J | K | L | M |
|----|--------------|--------------------------|--------------|--------------|---------------------|---|---|---|---|---|---|---|---|
| 1 | YOUR NAME | YOUR EMAIL | YOUR SUBJECT | YOUR MESSAGE | SUBMISSION TIME | | | | | | | | |
| 2 | dinesh rawat | dineshrawat@as@gmail.com | testing | testing... | 2017-06-30 21:07:26 | | | | | | | | |
| 3 | dinesh rawat | dineshrawat@as@gmail.com | testing | testing... | 2017-06-30 21:07:36 | | | | | | | | |
| 4 | dinesh rawat | dineshrawat@as@gmail.com | testing3 | testing3... | 2017-06-30 21:07:45 | | | | | | | | |
| 5 | | | | | | | | | | | | | |
| 6 | | | | | | | | | | | | | |
| 7 | | | | | | | | | | | | | |
| 8 | | | | | | | | | | | | | |
| 9 | | | | | | | | | | | | | |
| 10 | | | | | | | | | | | | | |
| 11 | | | | | | | | | | | | | |
| 12 | | | | | | | | | | | | | |
| 13 | | | | | | | | | | | | | |
| 14 | | | | | | | | | | | | | |
| 15 | | | | | | | | | | | | | |
| 16 | | | | | | | | | | | | | |
| 17 | | | | | | | | | | | | | |
| 18 | | | | | | | | | | | | | |
| 19 | | | | | | | | | | | | | |
| 20 | | | | | | | | | | | | | |
| 21 | | | | | | | | | | | | | |
| 22 | | | | | | | | | | | | | |
| 23 | | | | | | | | | | | | | |
| 24 | | | | | | | | | | | | | |
| 25 | | | | | | | | | | | | | |
| 26 | | | | | | | | | | | | | |
| 27 | | | | | | | | | | | | | |
| 28 | | | | | | | | | | | | | |
| 29 | | | | | | | | | | | | | |

The status bar at the bottom shows 'Sheet 1 of 1', 'Contact-Us-2017-06-30', 'Default', and 'Average: ; Sum: 0'.

Note: You can also delete records.

WordPress

ImDR

1

0

New

Dashboard

Posts

Media

Pages

Comments

Contact

Contact Forms

Add New

Integration

Export CSV

Appearance

Plugins 1

Users

Tools

Settings

Developer

Collapse menu

localhost says:

Do you want to delete all records?

OK

Cancel

Howdy, imdr

Export CSV

All Forms

| Form Name | Number of Records | Download CSV | Delete Records | Form Settings |
|------------|-------------------|--------------|----------------|---------------|
| new form | 0 | | | Activate Now |
| Contact Us | 3 | Download | Delete | Activated |

Thank you for creating with [WordPress](#)

Version 4.7.3