

Cucumber Report

Jan 25, 2023 6:39:10 PM

Start : Jan 25, 6:38:10.169 PM

End : Jan 25, 6:39:08.835 PM

Duration : 58.666 s

Features

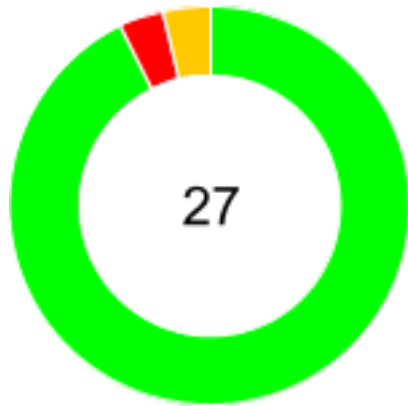
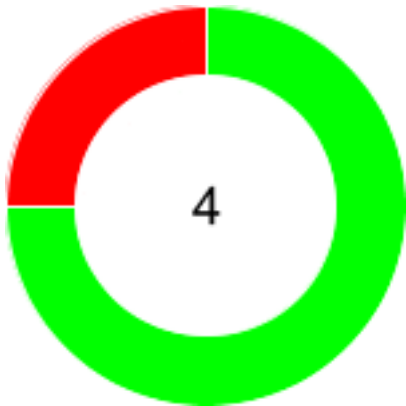
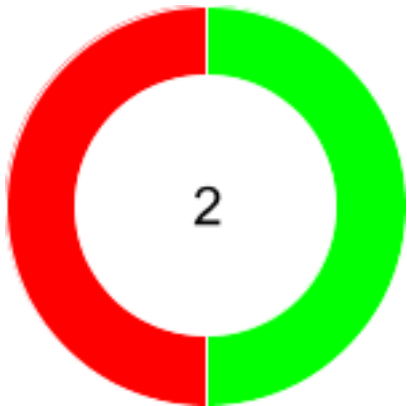
Scenarios

Steps

PASSED - 1
FAILED - 1
SKIPPED - 0

PASSED - 3
FAILED - 1
SKIPPED - 0

PASSED - 25
FAILED - 1
SKIPPED - 1

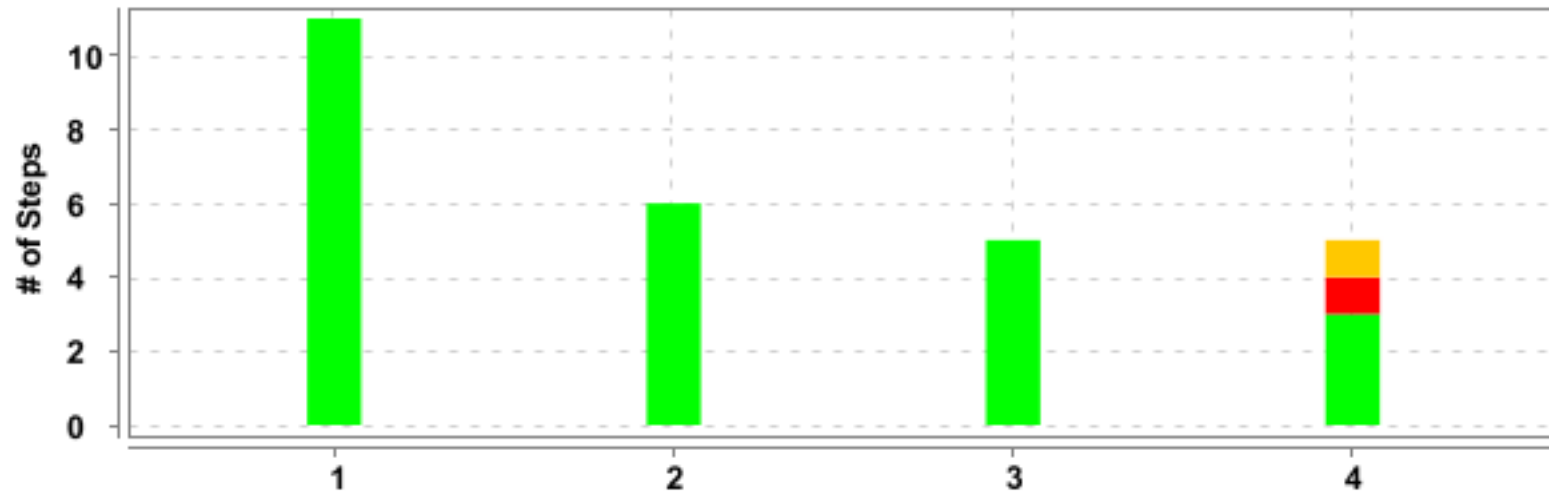


Feature		Scenario				Step			
Name	Duration	T	P	F	S	T	P	F	S
<u>Customers</u>	32.595 s	1	1	0	0	11	11	0	0
<u>Login Page</u>	25.987 s	3	2	1	0	16	14	1	1

Tag	Scenario				Feature			
Name	<i>T</i>	<i>P</i>	<i>F</i>	<i>S</i>	<i>T</i>	<i>P</i>	<i>F</i>	<i>S</i>
@Regression	1	1	0	0	1	1	0	0
@Single	1	1	0	0	1	0	1	0
@Multiple	2	1	1	0	1	0	1	0


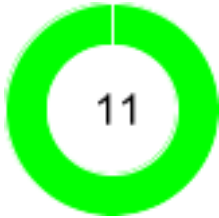


#	Feature Name	T	P	F	S	Duration
1	<u>Customers</u>	1	1	0	0	32.595 s
2	<u>Login Page</u>	3	2	1	0	25.987 s

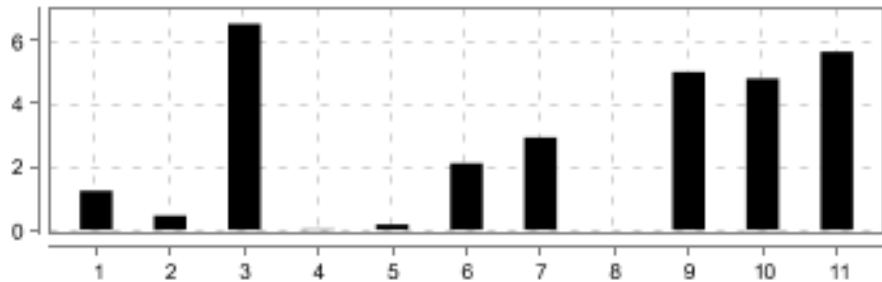



#	Feature Name	Scenario Name	T	P	F	S	Duration
1	<u>Customers</u>	<u>Add new Customer</u>	11	11	0	0	32.589 s
2	<u>Login Page</u>	<u>Successful Login with Valid Credentials</u>	6	6	0	0	10.895 s
3	<u>Login Page</u>	<u>Login Data Driven</u>	5	5	0	0	10.395 s
4	<u>Login Page</u>	<u>Login Data Driven</u>	5	3	1	1	4.611 s

Customers


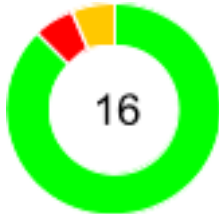
PASSED	DURATION - 32.595 s	Scenarios Total - 1 Pass - 1 Fail - 0 Skip - 0		Steps Total - 11 Pass - 11 Fail - 0 Skip - 0	
/ 6:38:10.169 PM // 6:38:42.764 PM /					

Add new Customer

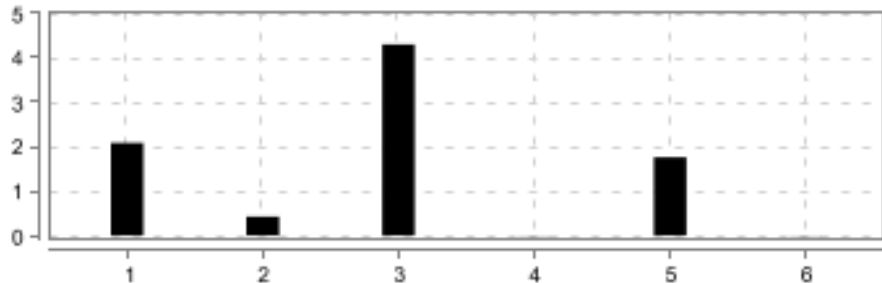

<div>PASSED</div>	<div>DURATION - 32.589 s</div>	<div></div>	<div>Steps</div> <div>Total - 11</div> <div>Pass - 11</div> <div>Fail - 0</div> <div>Skip - 0</div>	<div></div>
<div>/ 6:38:10.175 PM // 6:38:42.764 PM /</div>				
<div>Customers</div>				
<div>@Regression</div>				

#	Step / Hook Details	Status	Duration
1	Given User launch application	PASSED	1.241 s
2	When User enters Email as "admin@yourstore.com" and Password as "admin"	PASSED	0.443 s
3	And Click on Login	PASSED	6.531 s
4	Then Page title should be "Dashboard / nopCommerce administration"	PASSED	0.021 s
5	When User click on customers menu	PASSED	0.171 s
6	And Click on customer menu item	PASSED	2.105 s
7	And Click on Add new button	PASSED	2.933 s
8	Then User can view Add new customer page	PASSED	0.006 s
9	When User enter customer info	PASSED	5.010 s
10	And Click on save button	PASSED	4.794 s
11	Then User can view confirmation message "The new customer has been added successfully."	PASSED	5.650 s

Login Page

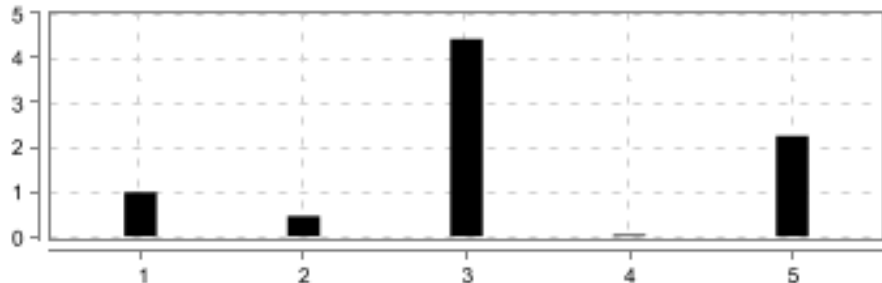

<div>FAILED</div> <div>DURATION - 25.987 s</div>		<div>Scenarios</div> <div>Total - 3</div> <div>Pass - 2</div> <div>Fail - 1</div> <div>Skip - 0</div>	<div></div>	<div>Steps</div> <div>Total - 16</div> <div>Pass - 14</div> <div>Fail - 1</div> <div>Skip - 1</div>	<div></div>
/ 6:38:42.848 PM // 6:39:08.835 PM /					

Successful Login with Valid Credentials

<div>PASSED</div>	<div>DURATION - 10.895 s</div>		Steps	
/ 6:38:42.848 PM // 6:38:53.743 PM /			Total - 6	
Login Page			Pass - 6	
@Single			Fail - 0	
			Skip - 0	

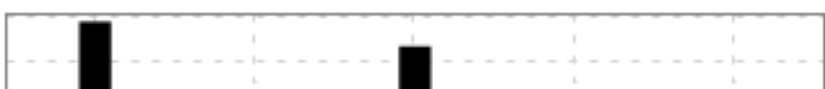

#	Step / Hook Details	Status	Duration
1	Given User launch application	PASSED	2.079 s
2	When User enters Email as "admin@yourstore.com" and Password as "admin"	PASSED	0.425 s
3	And Click on Login	PASSED	4.294 s
4	Then Page title should be "Dashboard / nopCommerce administration"	PASSED	0.007 s
5	When User click on Log out link	PASSED	1.759 s
6	Then Page title should be "Your store. Login"	PASSED	0.006 s

Login Data Driven

<div>PASSED</div>	<div>DURATION - 10.395 s</div>		<div>Steps</div> <div>Total - 5</div> <div>Pass - 5</div> <div>Fail - 0</div> <div>Skip - 0</div>	
<div>/ 6:38:53.788 PM // 6:39:04.183 PM /</div>				
<div>Login Page</div>				
<div>@Multiple</div>				

#	Step / Hook Details	Status	Duration
1	Given User launch application	PASSED	0.992 s
2	When User enters Email as "admin@yourstore.com" and Password as "admin"	PASSED	0.455 s
3	And Click on Login	PASSED	4.423 s
4	Then Page title should be "Dashboard / nopCommerce administration"	PASSED	0.038 s
5	When User click on Log out link	PASSED	2.253 s

Login Data Driven

FAILED		DURATION - 4.611 s			<div>Steps</div> <div>Total - 5</div> <div>Pass - 3</div> <div>Fail - 1</div> <div>Skip - 1</div>	
/ 6:39:04.224 PM // 6:39:08.835 PM /						
Login Page						
@Multiple						

#	Step / Hook Details	Status	Duration
1	Given User launch application	PASSED	0.970 s
2	When User enters Email as "admin1@yourstore.com" and Password as "admin"	PASSED	0.449 s
3	And Click on Login	PASSED	0.860 s
4	Then Page title should be "Dashboard / nopCommerce administration"	FAILED	0.023 s
	java.lang.AssertionError: expected [Dashboard / nopCommerce administration] but found [Your store. Login] at org.testng.Assert.fail(Assert.java:99) at org.testng.Assert.failNotEquals(Assert.java:1037) at org.testng.Assert.assertEqualsImpl(Assert.java:140) at org.testng.Assert.assertEquals(Assert.java:122) at org.testng.Assert.assertEquals(Assert.java:629) at org.testng.Assert.assertEquals(Assert.java:639) at com.stepDef.LoginStep.page_title_should_be(LoginStep.java:39) at ?.Page title should be "Dashboard / nopCommerce administration"(file:///C:/Users/Admin/eclipse-OJT(SELENIUM)/TestNGWithCucumber/src/test/resources/features/Login.feature:28) * Not displayable characters are replaced by '?'.		
5	When User click on Log out link	SKIPPED	0.001 s
	AFTER - com.hook.Hooks.afterScenario(io.cucumber.java.Scenario)	PASSED	0.853 s
	Login Data Driven		

#	Step / Hook Details	Status	Duration
	<div><div><div>Admin area demo</div><div><div>Log in or register</div><div>Please enter the email and the password</div><div>Please enter the email</div><div>Welcome, please sign out</div><div><div>Email</div><div>password</div></div><div><div>Remember me?</div><div>Log in</div></div></div><div>Defaults for admin area</div><div>Admin email: admin@prestashop.com</div><div>Admin password: admin</div></div></div>		