

Sales

Sheet1.Profit

78402279.3

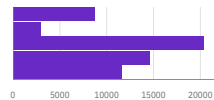
Profit

Sheet1.Quantity\_Sold

58118

Quantity Sold

Sheet1.Quantity\_Sold by Sheet1.Model

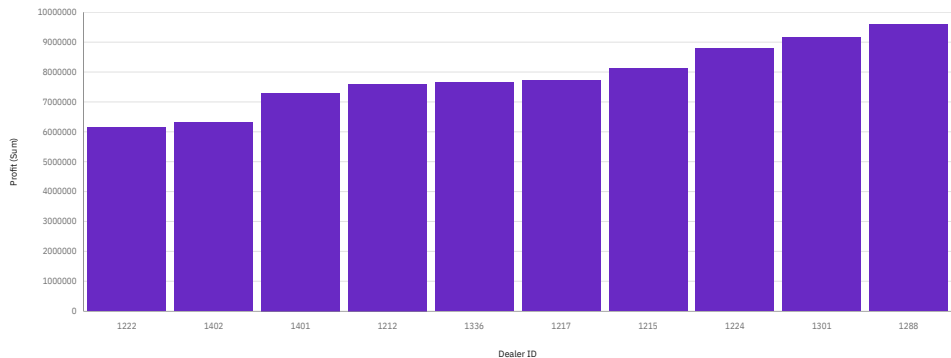


Sheet1.Quantity\_Sold

19.373

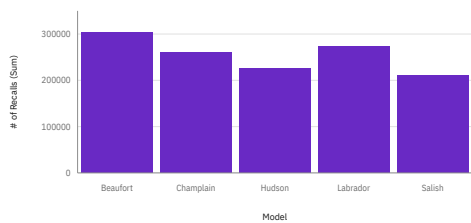
Quantity Sold

Sheet1.Profit by page\_1.Dealer\_ID

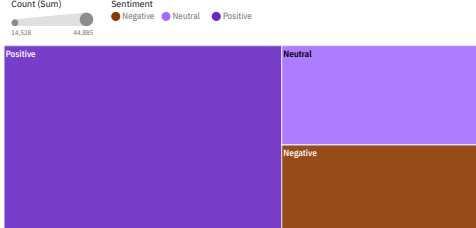


Service

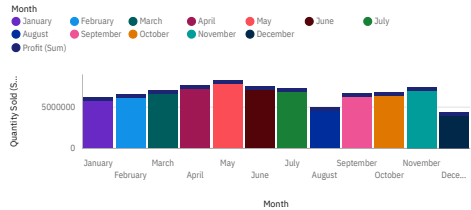
Recalls.Units by Recalls.Model



Sentiment\_csv.Count\_ for Sentiment\_csv.Sentiment hierarchy



Sheet1.Profit compared to Sheet1.Quantity\_Sold by Sheet1.Month\_ colored by Sheet1.Month\_



Recalls.Units by Recalls.Model and Recalls.System\_Affected

