

# SALES DASHBOARD 2019



Revenue

34,492.04K



Sales QTY

209.08K



Profit Margin

58.83%

City

All

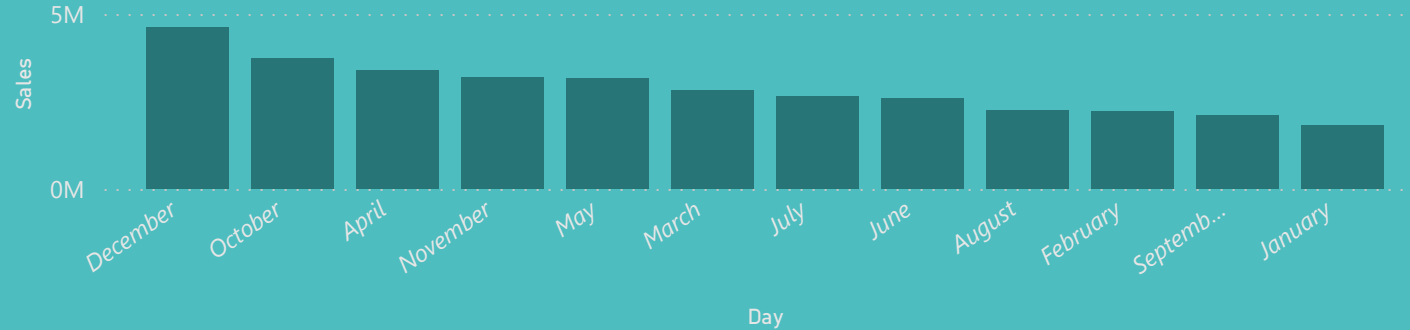
Product

All

Month

- ☐ June
- ☐ March
- ☐ May
- ☐ November
- ☐ October
- ☐ September

Sales by Month




Top 5 Cities by Sales



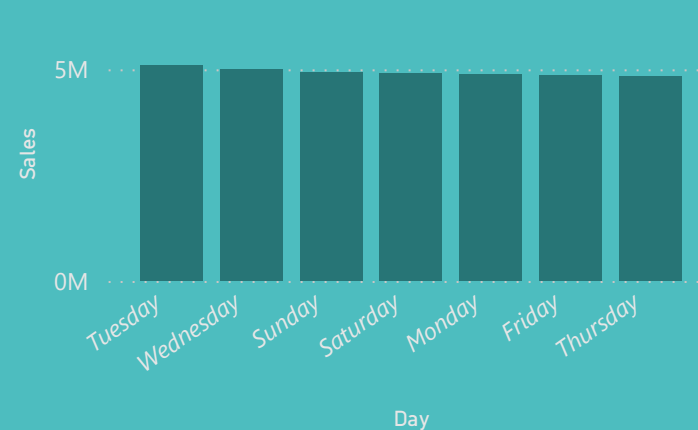
Day

- ☐ Friday
- ☐ Monday
- ☐ Saturday
- ☐ Sunday
- ☐ Thursday
- ☐ Tuesday
- ☐ Wednesday

Top 5 Product by Sales Count



Weekly Sales Distribution by Weekday



Top 5 Best Selling Product

