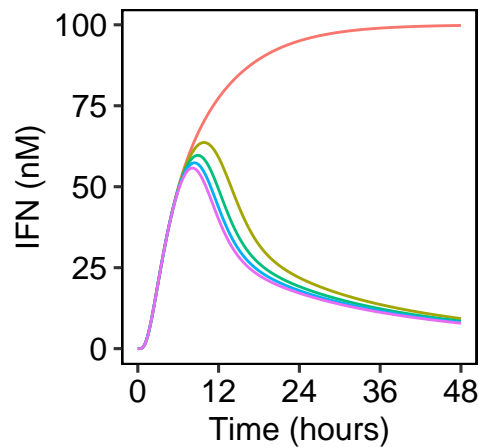
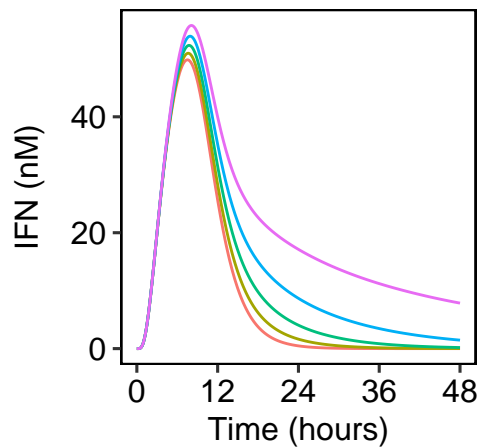


A

ODE Model:
TREX1 Knockdown

**B**

ODE Model:
IRF7 Knockdown



factor(Percent)

— 0

— 0.25

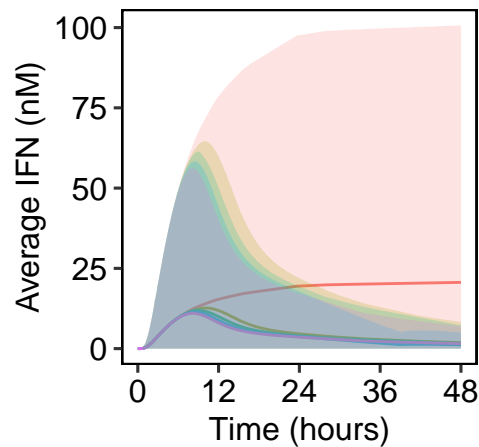
— 0.5

— 0.75

— 1

C

ABM:
TREX1 Knockdown

**D**

ABM:
IRF7 Knockdown

