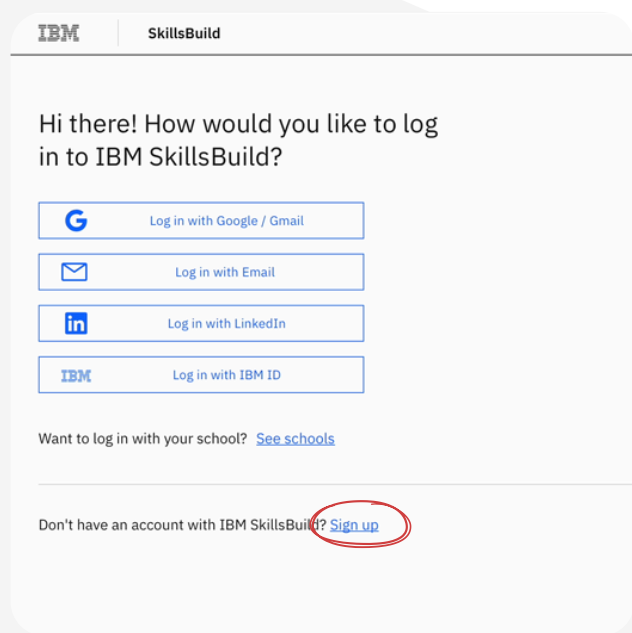


EMBAIXADORES ACADÊMICOS: IBM SkillsBuild


TUTORIAL DE CADASTRO:


Importante para emitir seu certificado e contabilizar sua visita!!!





IBM SkillsBuild

Hi there! How would you like to log in to IBM SkillsBuild?

 Log in with Google / Gmail

 Log in with Email

 Log in with LinkedIn

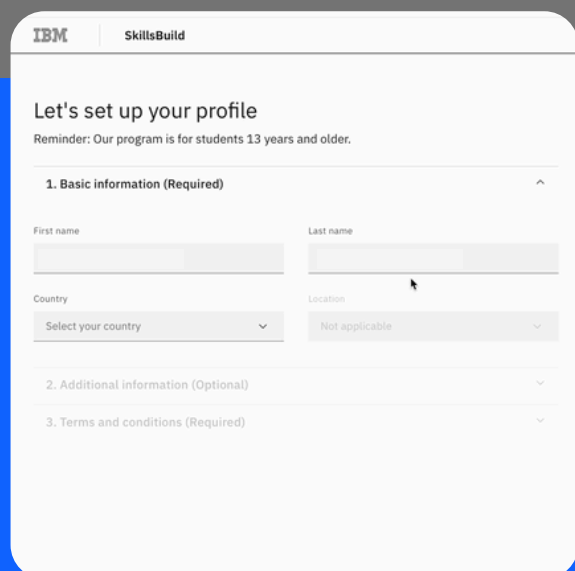
 Log in with IBM ID

Want to log in with your school? [See schools](#)

Don't have an account with IBM SkillsBuild? [Sign up](#)

1) Acesse o link que enviaremos e na primeira tela clique em "Sign Up".

2) Escolha como entrar: use sua conta do Gmail ou LinkedIn.



IBM SkillsBuild

Let's set up your profile

Reminder: Our program is for students 13 years and older.

1. Basic information (Required)

First name

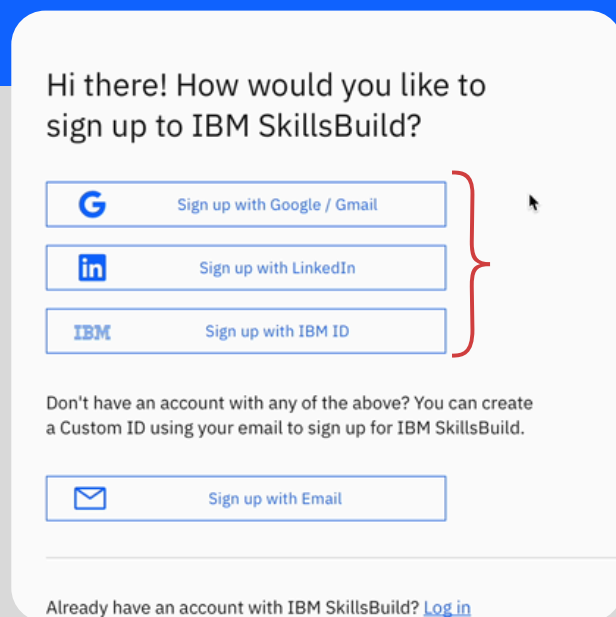
Last name

Country


Location


2. Additional information (Optional)


3. Terms and conditions (Required)




Hi there! How would you like to sign up to IBM SkillsBuild?

 Sign up with Google / Gmail

 Sign up with LinkedIn

 Sign up with IBM ID

Don't have an account with any of the above? You can create a Custom ID using your email to sign up for IBM SkillsBuild.

 Sign up with Email

Already have an account with IBM SkillsBuild? [Log in](#)

3) Preencha seus dados básicos.

EMBAIXADORES ACADÊMICOS: IBM SkillsBuild

TUTORIAL DE CADASTRO:

4) Quando finalizar clique em "Submit".

5) Clique em "Go to SkillsBuild" para entrar na plataforma.

Success! Your account is created.
If you don't get automatically redirected you can click the button below to start your learning journey.

[Go to SkillsBuild](#)

6) Para registrar sua visita, clique em "Mark Complete" e depois em "Submit".

7) Pronto! Seu cadastro está feito e o acesso liberado.

Link para o tutorial em vídeo:

<https://drive.google.com/file/d/1aw6p93dM3B7I-tcDD83pityhyPHHfd2n/view?usp=sharing>

