

# HR Analysis Dashboard

Human Resources

Research & Development

Sales

Count of Employee

393

Count of Employee

0

Daily Rate

312K

sum of Distance

3546

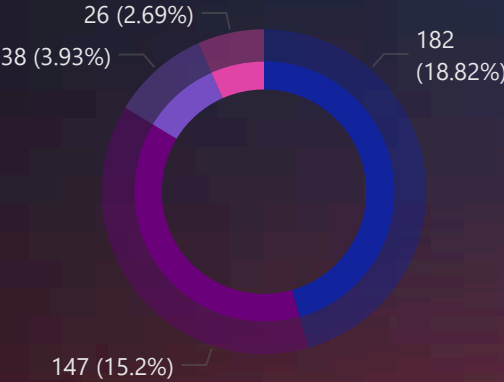
monthly income

4.55K

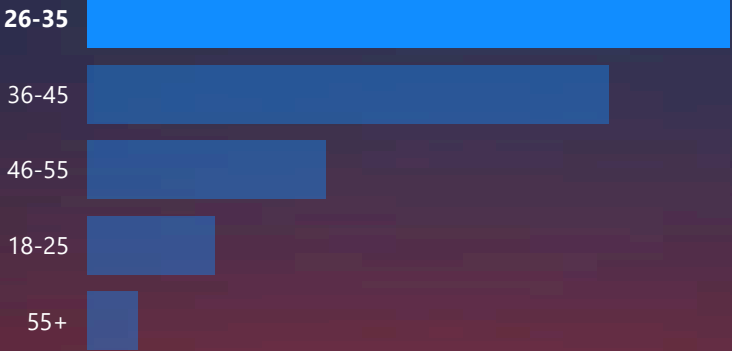
Working year

3004

Attrition of Edgucation



Attrition by Age




JobRole

Healthcare Representative  
Laboratory Technician  
Manager  
Manufacturing Director  
Research Director  
Research Scientist

Total

	1	2	3	4	Ti
Healthcare Representative	19	12	43	17	
Laboratory Technician	47	64	78	66	
Manager	3	13	7	2	
Manufacturing Director	20	13	33	31	
Research Director	7	3	18	8	
Research Scientist	69	57	84	112	
Total	165	162	263	236	

Salary



count of employee



Attrition by Age

