

Sales Dashboard

Beverage Brand

Coca-Cola

Dasani Water

Diet Coke

Fanta

Powerade

Sprite

2M

Revenue

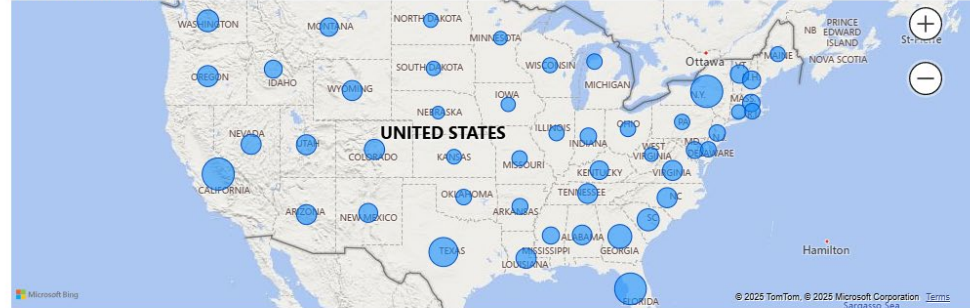
Sum of Revenue by Month Name



0.55

Average of Price per Unit

Sum of Revenue by State



3M

Sum of Units Sold

Sales Dashboard

Beverage Brand

Coca-Cola

Dasani Water

Diet Coke

Fanta

Powerade

Sprite

1M

Revenue

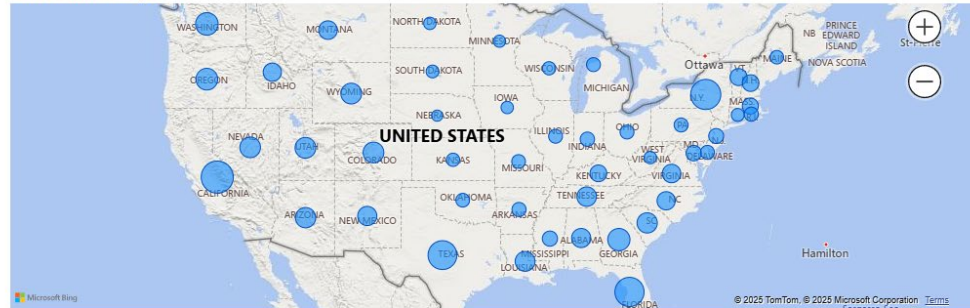
Sum of Revenue by Month Name



0.46

Average of Price per Unit

Sum of Revenue by State



Sales Dashboard

Beverage Brand

Coca-Cola

Dasani Water

Diet Coke

Fanta

Powerade

Sprite

968K
Revenue

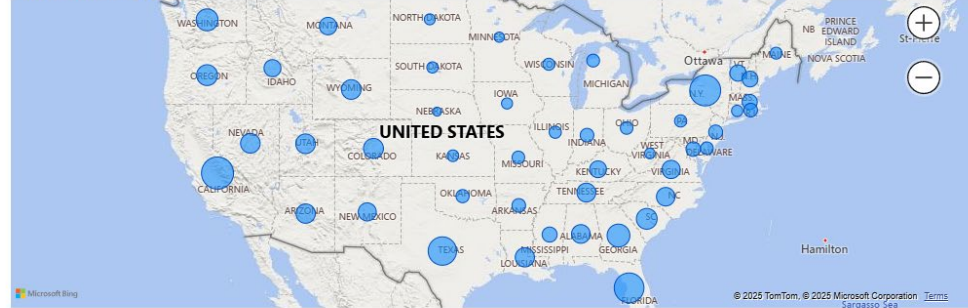
Sum of Revenue by Month Name



0.43
Average of Price per Unit

2M
Sum of Units Sold

Sum of Revenue by State



Sales Dashboard

Beverage Brand

Coca-Cola

Dasani Water

Diet Coke

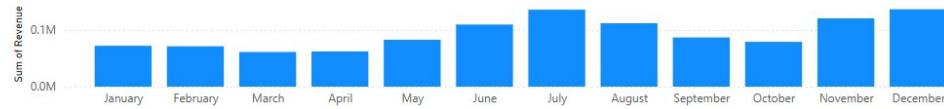
Fanta

Powerade

Sprite

1M
Revenue

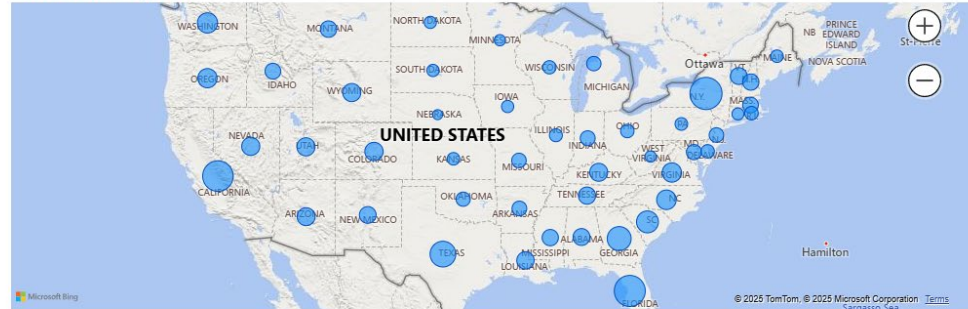
Sum of Revenue by Month Name



0.54
Average of Price per Unit

2M
Sum of Units Sold

Sum of Revenue by State



Sales Dashboard

Beverage Brand

Coca-Cola

Dasani Water

Diet Coke

Fanta

Powerade

Sprite

1M

Revenue

Sum of Revenue by Month Name



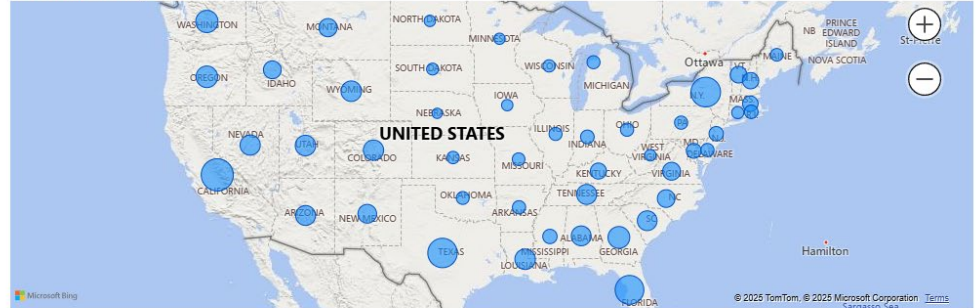
0.42

Average of Price per Unit

3M

Sum of Units Sold

Sum of Revenue by State



Sales Dashboard

Beverage Brand

Coca-Cola

Dasani Water

Diet Coke

Fanta

Powerade

Sprite

2M

Revenue

Sum of Revenue by Month Name



0.47

Average of Price per Unit

4M

Sum of Units Sold

Sum of Revenue by State

