

DashBoard

Details

## Sales Dashboard - Monthly

Year, Month

Multiple selections

\$51.9K

Sum of Sales

6226

Sum of Profit

13.2%

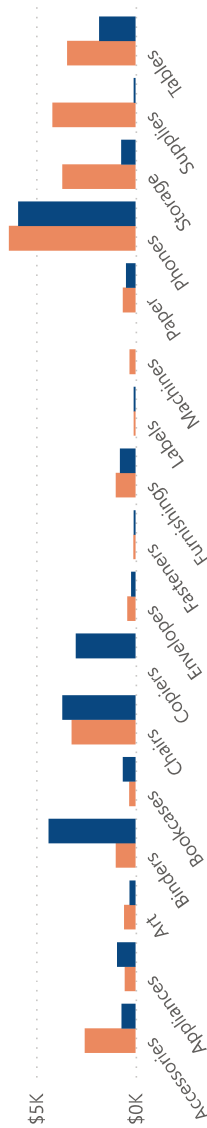
Average of Discount

1002

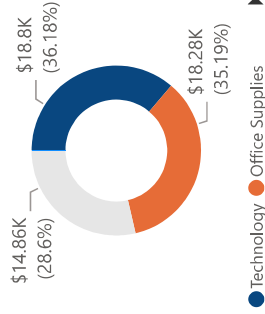
Sum of Quantity

Sum of Sales by Sub-Category and Month

Month ● April ● May

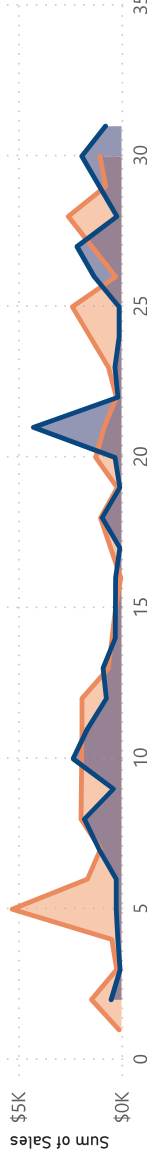


Sum of Sales by Category



Sum of Sales by Day and Month

Month ● April ● May



Customer Name Sum of Sales

Arianne Irving	\$1,881.7
Beth Thompson	\$2,061
Greg Matthias	\$1,769.8
Greg Maxwell	\$4,252.1
Kean Nguyen	\$1,840.1
Kean Thornton	\$2,500.1
Total	\$21,591.1