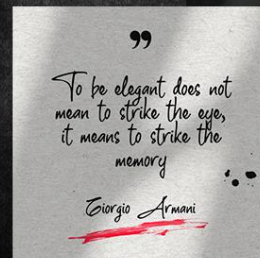
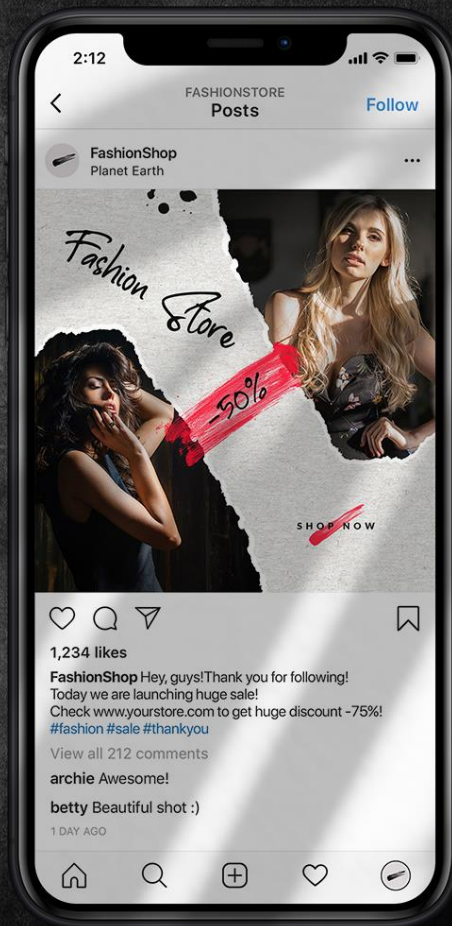


9 PSD
TEMPLATES

Torn Paper INSTAGRAM

9 PHOTOSHOP TEMPLATES

1080×1080px
INSTAGRAM POSTS



Torn Paper - Fashion Instagram Posts


Hello! Thank you so much for purchase!

My name is Andrew Skoch. I'm graphic designer and I'm making super easy to use social media templates, typography mockups and Photoshop actions. Please check my portfolio on [GRAPHICRIVER](#) and [ELEMENTS](#)

If you need any help please feel free to contact me through the contact form on [MY PAGE](#) or via email: andrewsko490@gmail.com

I will be happy for your comments and any feedback. It's always cool to see how my actions and mockups are used. So feel free to contact and show me your work.

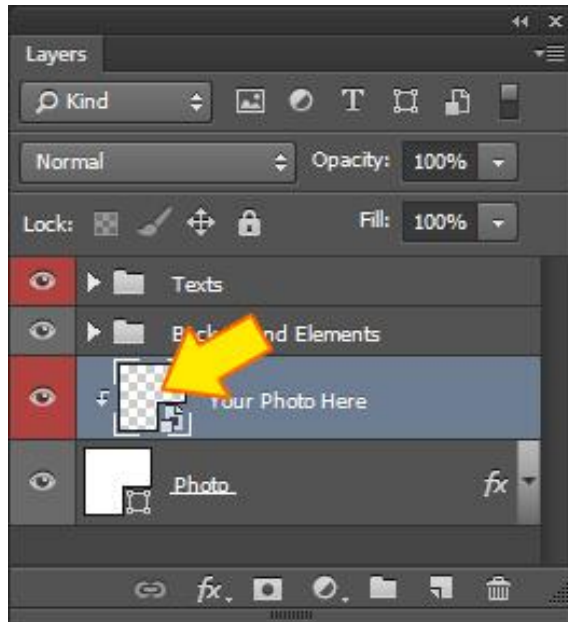
Let's become friends!



First of all install fonts used in templates.

Free Fonts for mockups:

<https://www.dafont.com/the-rambler.font> <https://fonts.google.com/specimen/Lato>



How to use templates:

Go to the “Layers” panel.

If it’s not visible go **Window** -> **Layers**. Or press **F7**

Edit texts via “TEXT” tool. Press “T” to activate tool.

How to place your photos into templates

1. Double click smart object icon
2. Place your text in the just opened window
3. **SAVE using: File/Save** or **ctrl+S** on PC or **cmd+S** on Mac
4. Close the second window

Enjoy results! And good luck with your projects!

If you need any help please feel free to contact me through the contact form on [MY PAGE](#) or via email:
andrewsko490@gmail.com



Thank you!