

# DATA ANALYTICS WITH TABLEAU ASSIGNMENT -2

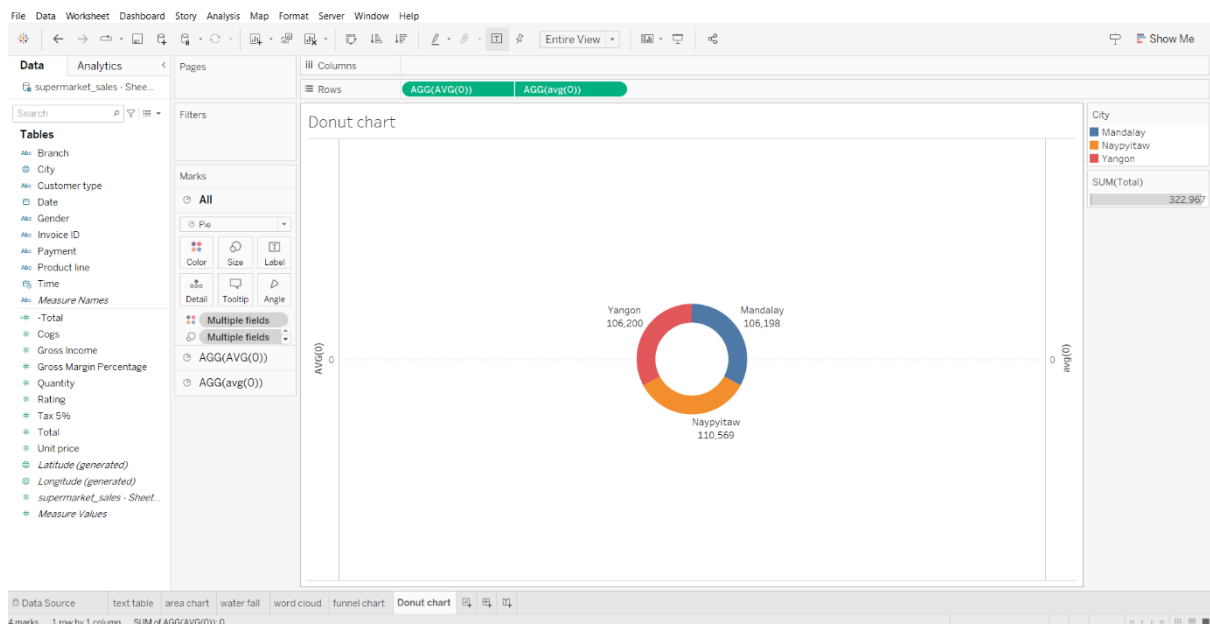
Paleti Indhu

4<sup>th</sup> B.Tech

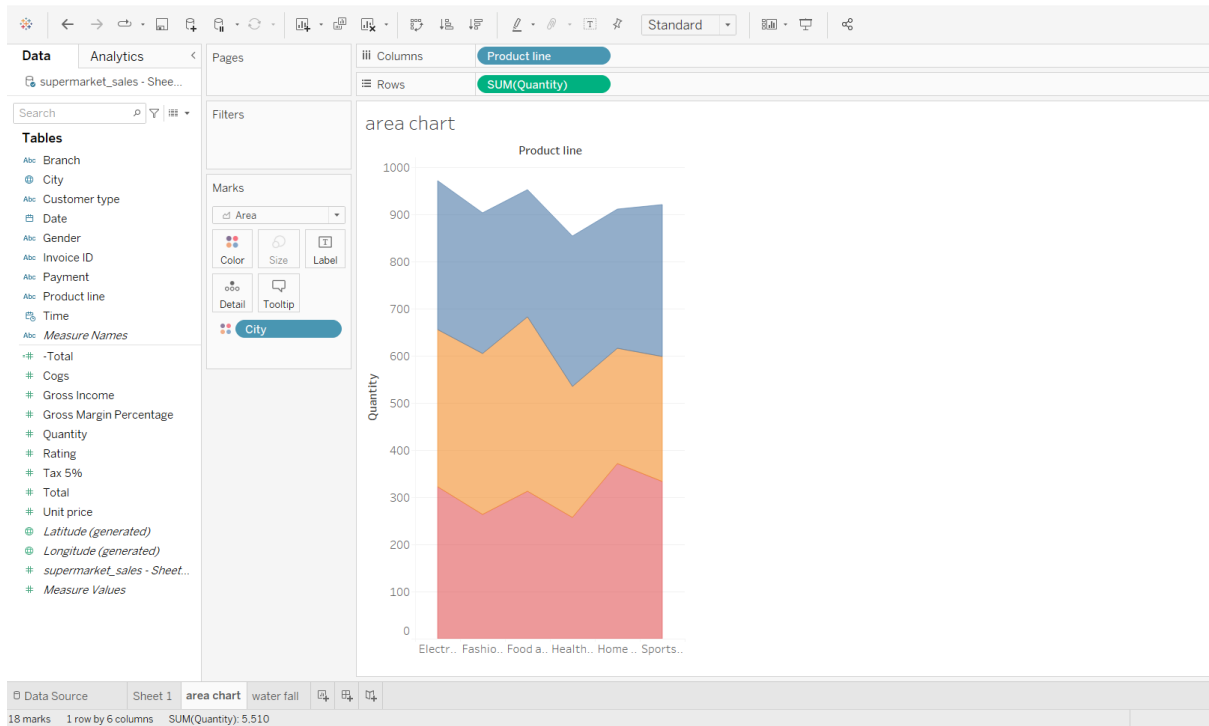
VNITSW

20NN1A05F9

## ● Donut Chart



## ● Area Chart



## ● Text table

text table

Invoice ID

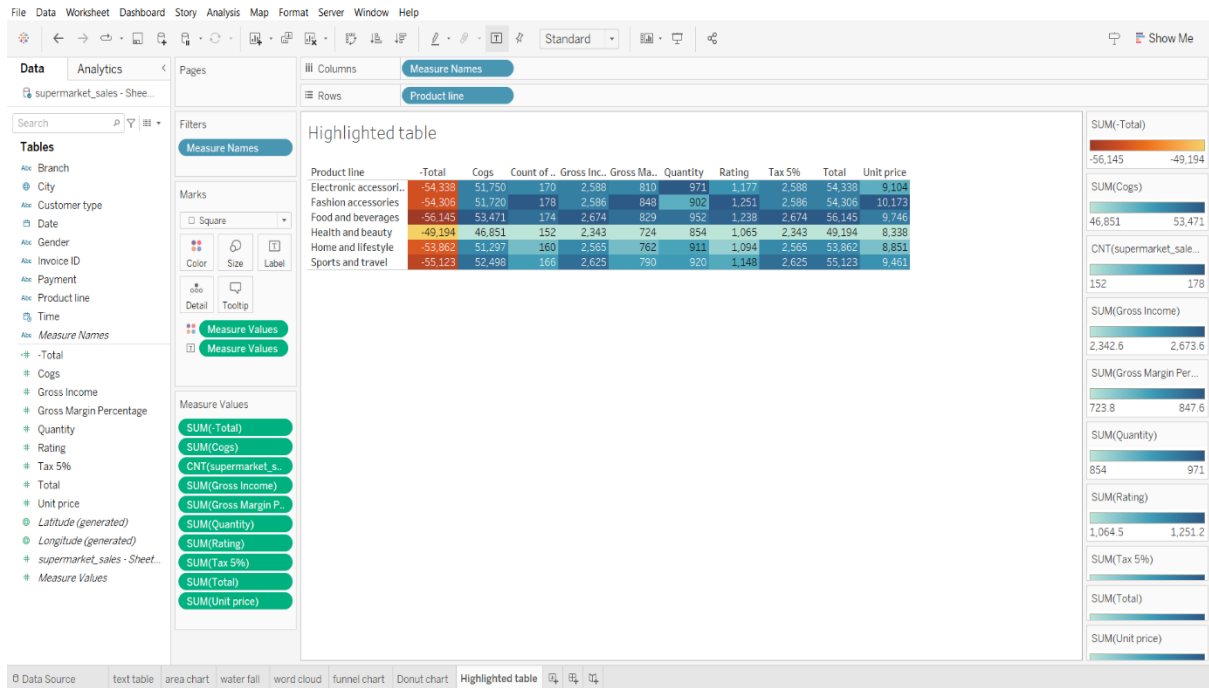
Product line

Electr.. Fashio.. Food a.. Health.. Home.. Sport..

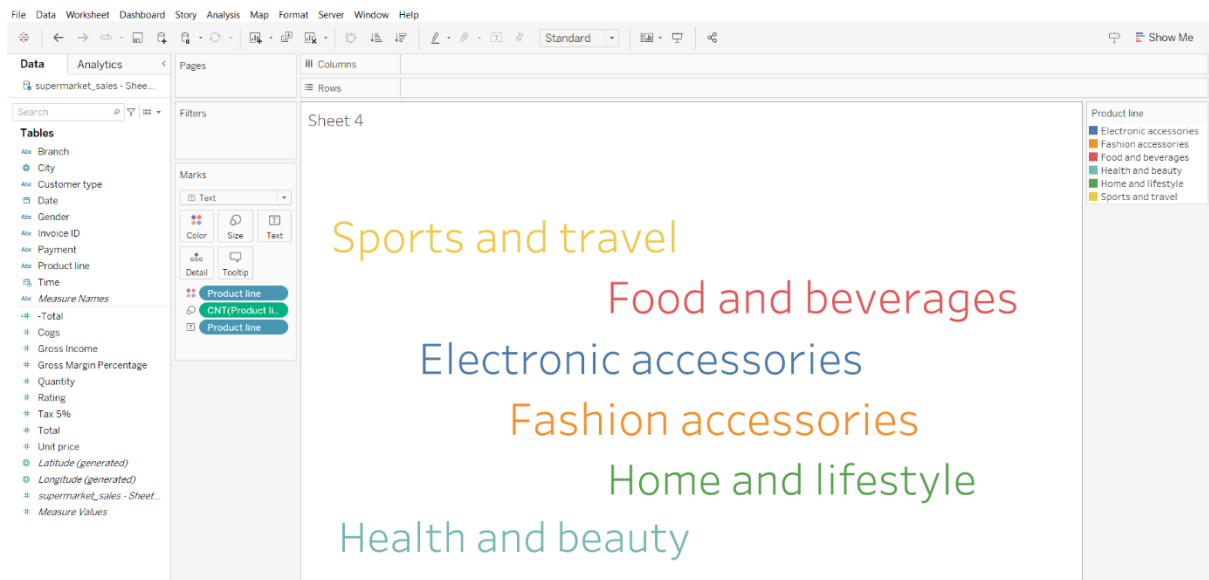
Invoice ID	Product line	Quantity
101-17-6199	Electr..	7.000
101-81-4070	Food a..	4.900
102-06-2002	Home..	6.100
102-77-2261	Food a..	4.200
105-10-6182	Fashio..	6.600
105-31-1824	Home..	8.500
106-35-6779	Home..	5.800
109-28-2512	Food a..	9.900
109-86-4363	Home..	4.500
110-05-6330	Food a..	9.400
110-48-7033	Food a..	9.000
114-35-5271	Home..	8.100
115-38-7388	Food a..	9.500
115-99-4379	Food a..	8.500
118-62-1812	Home..	7.900
120-06-4233	Food a..	9.300
120-54-2248	Food a..	8.000
122-61-9553	Food a..	5.600
123-19-1176	Home..	8.400
123-35-4896	Home..	5.300
124-31-1458	Food a..	6.600
125-45-2293	Food a..	4.200
126-54-1082	Home..	8.800
127-47-6963	Food a..	9.800
129-29-8530	Home..	7.000
130-67-4723	Food a..	9.400
130-98-8941	Food a..	5.700
131-15-8856	Food a..	4.000
131-70-8179	Food a..	4.200
132-23-6451	Food a..	7.800
132-32-9879	Food a..	9.500
132-1A-7220	Food a..	5.000

18 marks 1 row by 6 columns SUM(Quantity): 5,510

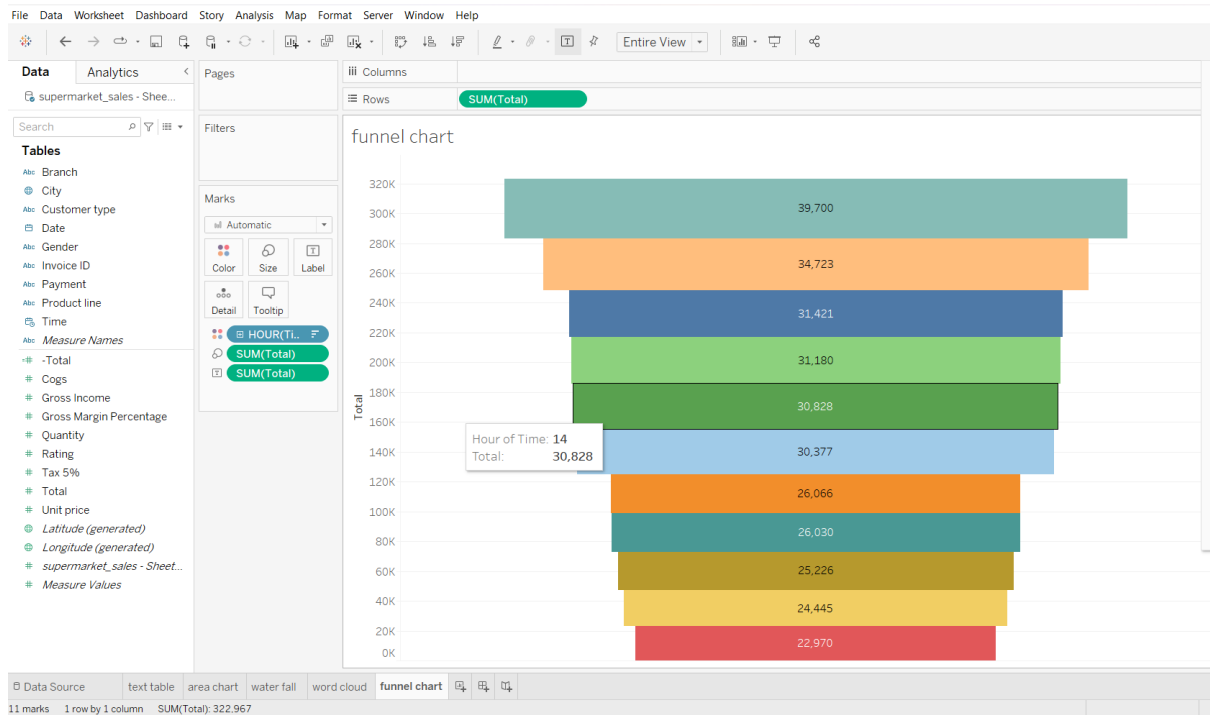
## ● Highlighted table



## ● WordCloud



## ● Funnel Chart



## Waterfall

