

Global Sales Story



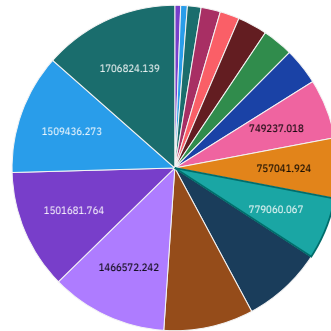
Sales By Sub -Category

- This is a pie chart
- according to this it shows sales by sub category

Sales by Sub-Category

Sub-Category

Labels	Fasteners	Envelopes	Supplies	Paper	Art	Furnishings	Binders	Accessories	Tables	Machines	Appliances
Storage	Bookcases	Chairs	Copiers	Phones							



Sales with in a Country

- This is a word cloud
- according to this sales in a country

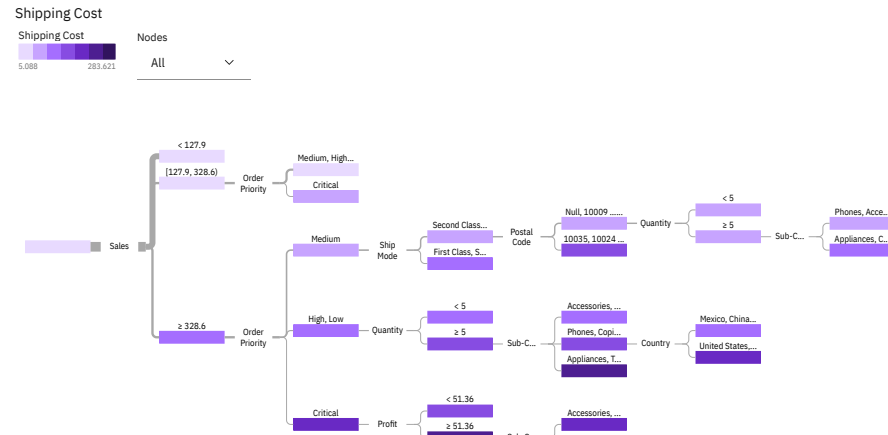
Country sized by Sales

Sales (Sum)
150.51 2297200.86



Shipping Cost

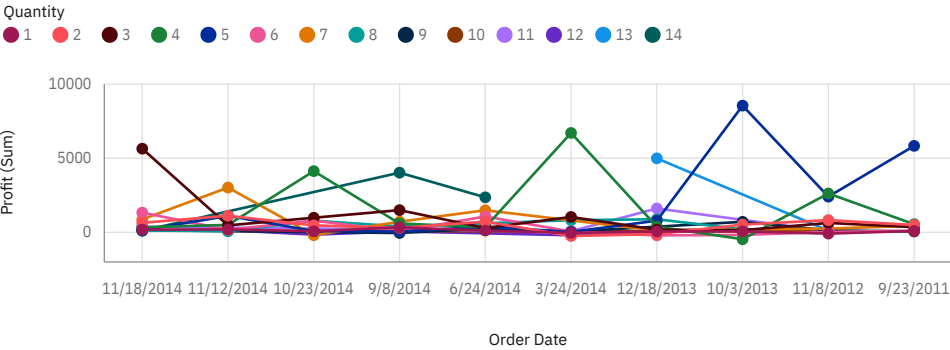
- This is a decision tree
- according to this it shows the shipping cost



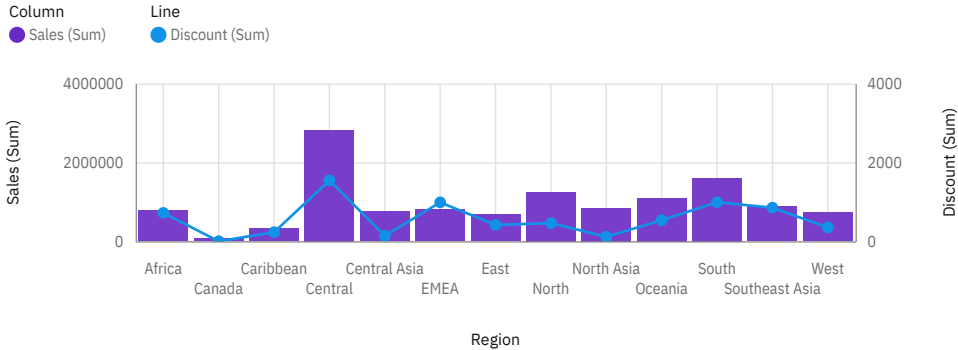
1467457.291

Profit

Profit by Order Date colored by Quantity



1 Discount and Sales by Region



Filter(s) applied to the visualization(s) on the previous page:

Widget 1

Order Date Top 10 by Profit