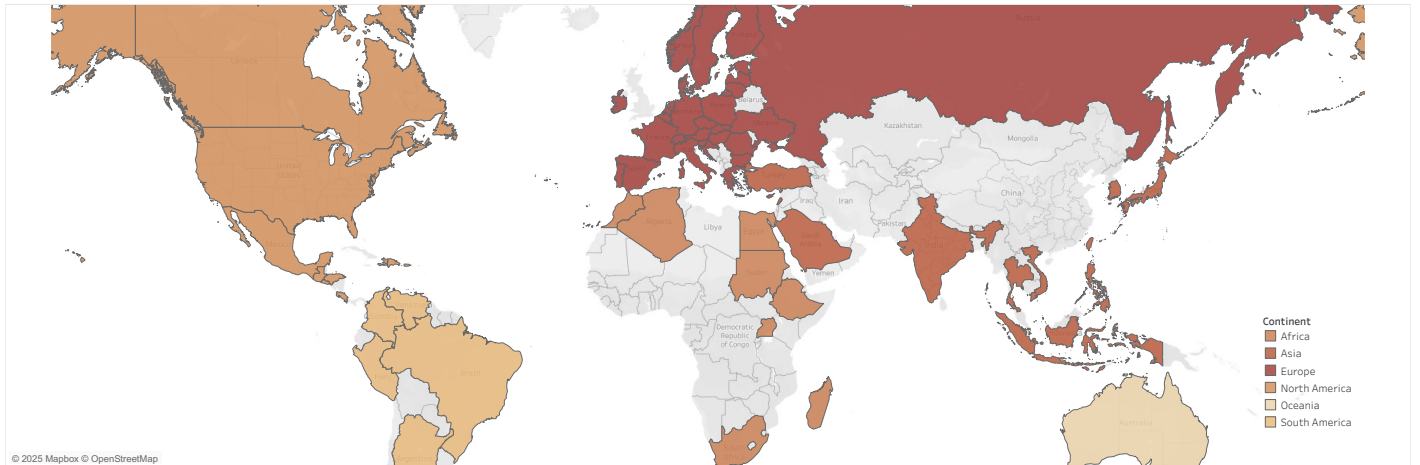


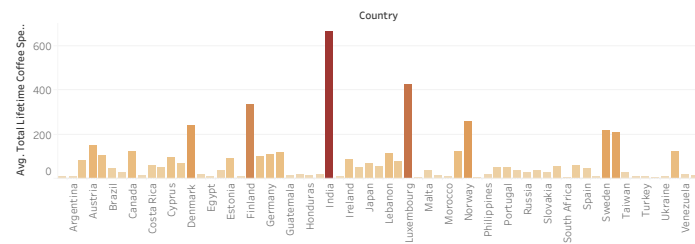


Coffee Analysis- Production vs Consumption

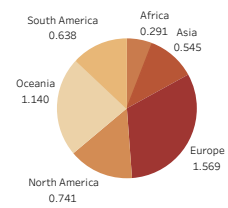
Consumption KG relevance by Continent



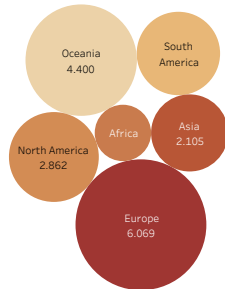
Lifetime Coffee Spend by Country



Average Daily Coffee Consumption by Continent



Average Yearly Coffee Consumption by Continent



Average Production 2020-2025

Avg. 2020 production	11,648.0
Avg. 2021 production	11,458.3
Avg. 2022 production	11,114.0
Avg. 2023 production	11,219.2
Avg. 2024 production	11,701.3
Avg. 2025 production	11,485.6

Top 10 Producers

