




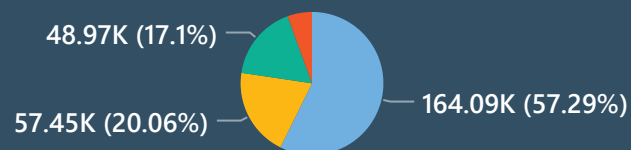
Super-Store Sales Dashboard

% of Profit by Region



Sum of Profit by Ship Mode

Ship Mode ● Standard Class ● Second Class ● First Class



2.30M

Sum of Sales

38K

Sum of Quantity

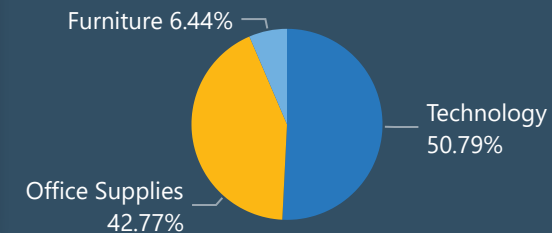
286.40K

Sum of Profit


Statistics Summary :

The Highest Sales and Profits are in State of California in Technology and Office Supplies Categories. State of Texas is the least in profits and sales in all sub-categories.

% of Profit by Category



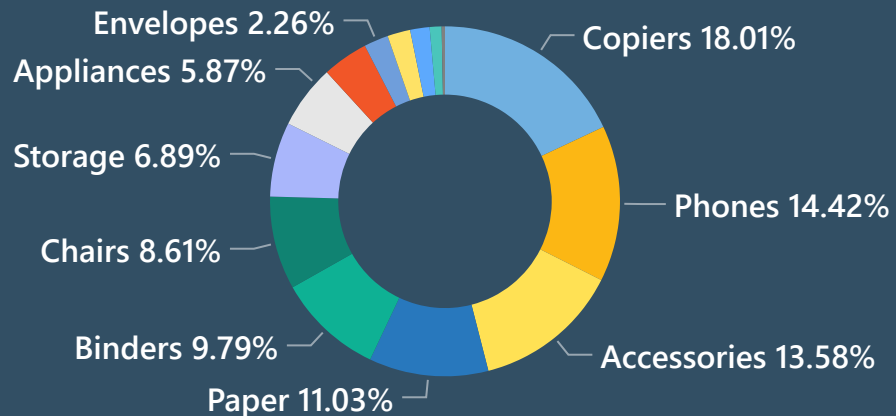
Most 5 Sales by Sub-Category



Least 5 Sales by Sub-Category



% of Profit by Sub-Category



Sub-Category

- Copiers
- Phones
- Accessories
- Paper
- Binders
- Chairs

% of Profit by State

