

Credit Card Transaction Report

Revenue

57M

Total Interest

8.0M

Amount

45.5M

Trans. Count

667.2K

Card category	Revenue	Interest_earned	Annual_fees
Blue	4,71,88,612	66,14,172.6	27,33,690
Gold	25,33,682	3,84,755.2	57,565
Platinum	11,35,608	1,61,629.1	20,665
Silver	56,59,109	8,21,923.0	1,89,590
Total	5,65,17,011	79,82,479.8	30,01,510

Q4

Q3

Q2

Q1

Week_start_date

All

F

M

Low

Medium

High

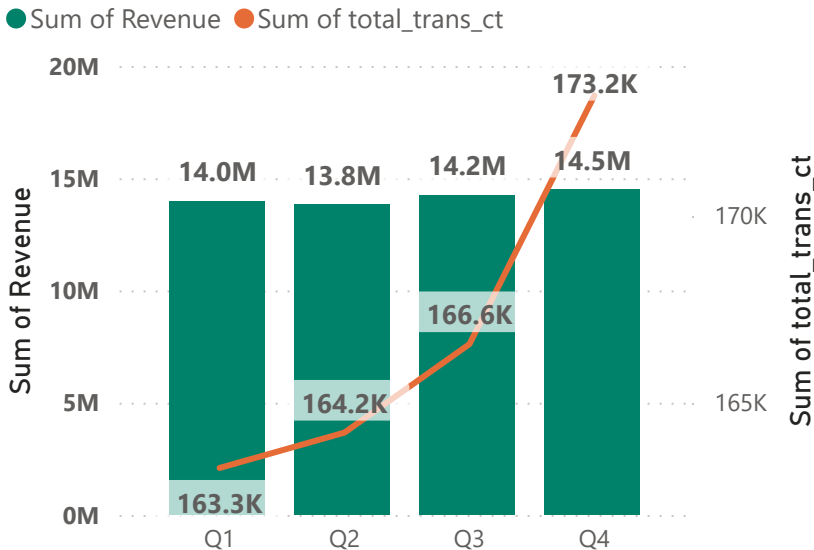
Gold

Silver


Blue

Platinum

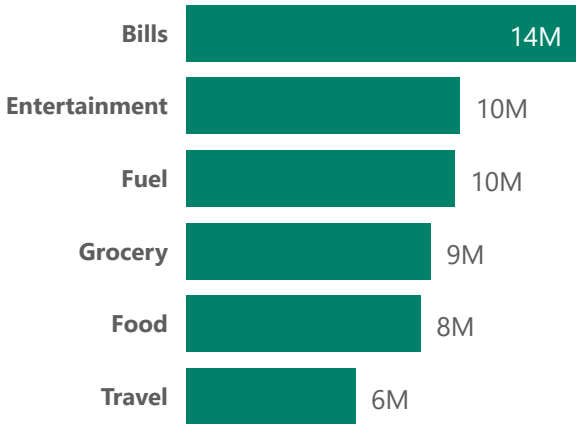
QTR wise Revenue and Transaction count



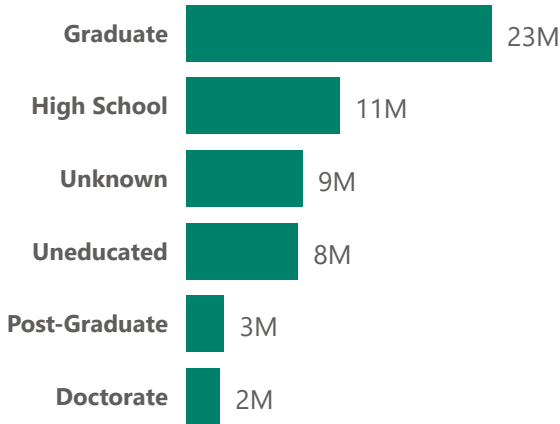
Revenue by Use chip type



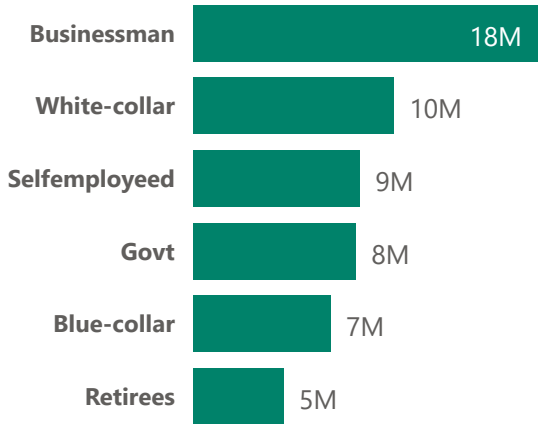
Revenue by Expenditure type



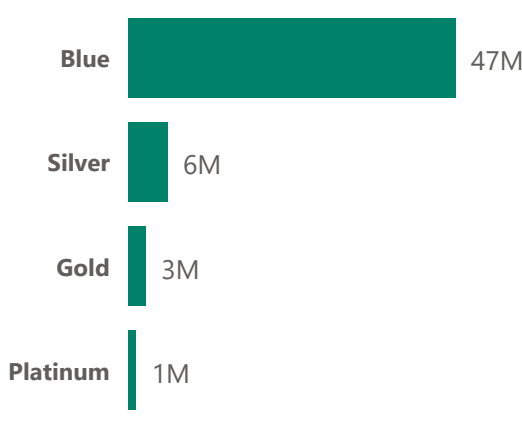
Revenue by Education level



Revenue by Customer Job



Revenue by Card Category



Credit Card Customer Report

Revenue

57M

Total Interest

8.0M

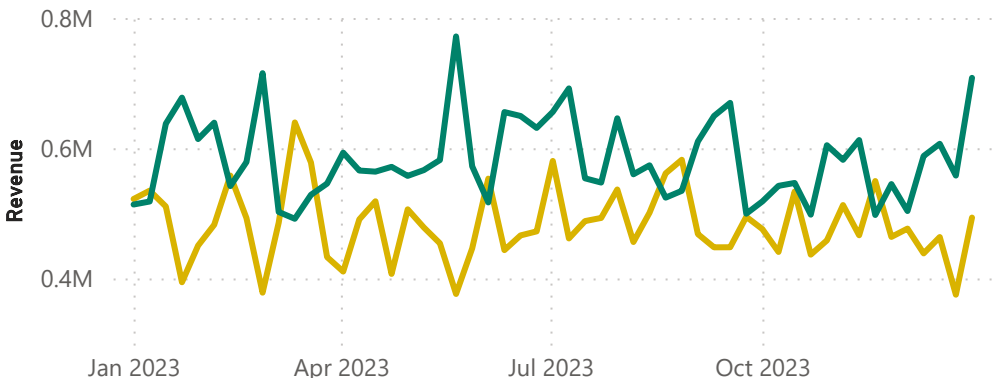
Income

588M

CSS

3.19

Revenue by Week



Q4

Q3

Q2

Q1

Week_start_date

All

Swipe

Online

Chip

Gold

Silver

Blue

Platinum

M

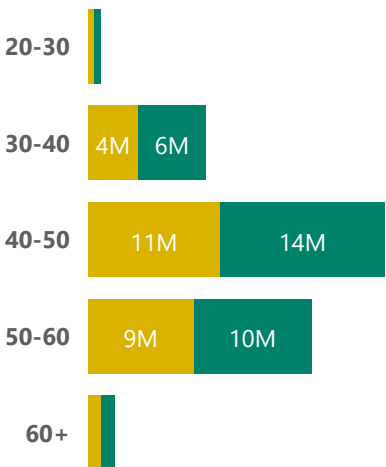
31M

F

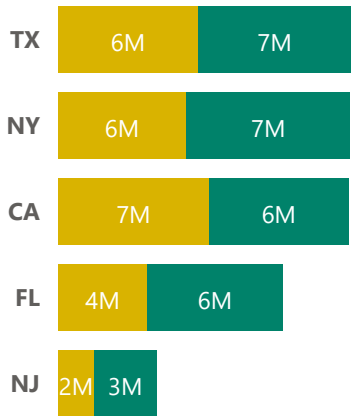
26M

Card category	Revenue	Interest_earned	Sum of income
Blue	4,71,88,612	66,14,172.6	48,89,25,015
Gold	25,33,682	3,84,755.2	2,73,35,142
Platinum	11,35,608	1,61,629.1	1,26,69,620
Silver	56,59,109	8,21,923.0	5,86,70,006
Total	5,65,17,011	79,82,479.8	58,75,99,783

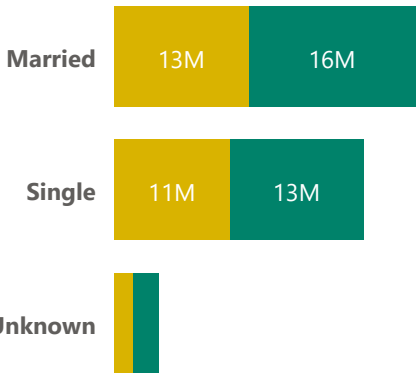
Revenue by AgeGroup



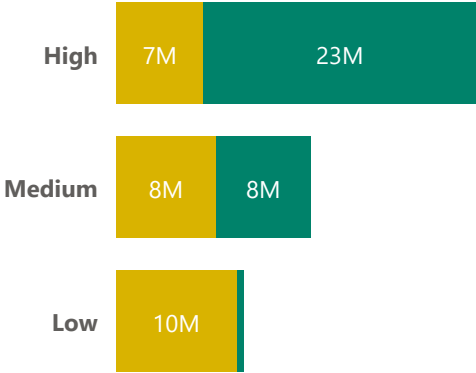
Top 5 States



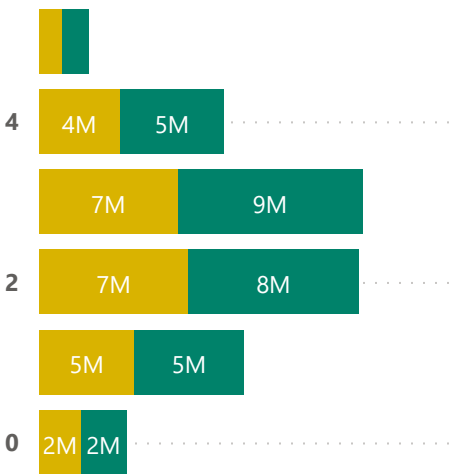
Revenue by Marital Status



Revenue by Income Type



Revenue by Dependent Count



Revenue by Education

