

SS Mortise Locks

Mortise locks are high-security locking systems commonly used for main doors and commercial spaces .They feature a durable mechanism inside the door for a sleek look.




Model	Finish
101	Matt/Glossy



Model	Finish
102	Matt




Model	Finish
103	Antique



Model	Finish
104	SS Matt

Mortise Locks

Mortise locks are high-security locking systems commonly used for main doors and commercial spaces .They feature a durable mechanism inside the door for a sleek look.



Model	Finish
201	Matt/Black



Model	Finish
202	Matt/Black



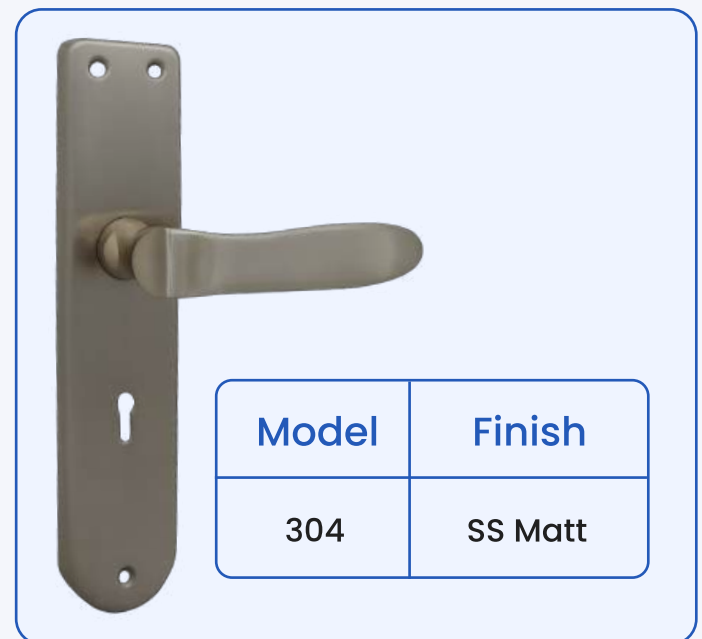
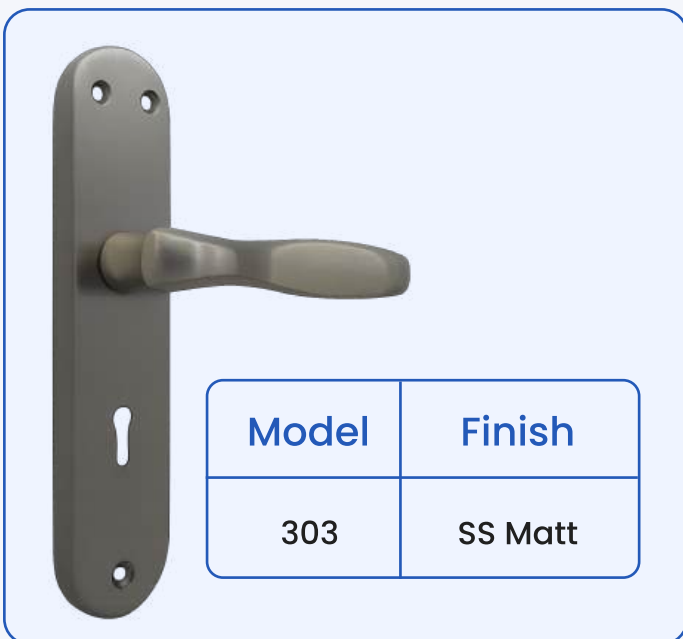
Model	Finish
203	Matt/Black



Model	Finish
204	Matt/Black


SS Mortise Locks

Mortise locks are high-security locking systems commonly used for main doors and commercial spaces .They feature a durable mechanism inside the door for a sleek look.



SS Mortise Locks

Mortise locks are high-security locking systems commonly used for main doors and commercial spaces .They feature a durable mechanism inside the door for a sleek look.



Parameter	Specification
Lock Type	Mortise Lock
Material	Stainless Steel , Mild Steel
Model no	101-204
Size	7 Inch
Door Thickness	30-50 MM
Application	Residential & Commercial Doors

Parameter	Specification
Lock Type	Mortise Lock
Material	Stainless Steel
Model no	301-405
Size	8 Inch
Application	Residential & Commercial Doors
Door Thickness	30-50 MM(60mm Cylinder & 70mm Cylinder optional)

Applications

- Main entrance doors
- Bedroom doors
- Balcony and patio doors
- Suitable for residential and commercial use

Ordering Information

- For bulk orders or more information, visit our page

<https://bluboxexports.com/>

