



AFYA MOJA PATIENT MOBILE APP


USER GUIDE

TABLE OF CONTENTS

1. GETTING STARTED	2
2. SIGN UP	2
3. SIGN IN	3
4. HOME PAGE	3
5. PROFILE	4
6. HEALTH RECORD	4
6.1. HEALTH RECORD – CONDITIONS	5
6.2. HEALTH RECORD – LAB RESULTS	5
6.3. HEALTH RECORD – MEDICATIONS	6
7. VISITS	6
8. DEPENDANTS	7
9. COVID-GUIDE	7
10. FAQ	8

1. GETTING STARTED

On launching the app, a window to Get Started is displayed.




2. SIGN UP

After clicking the Get Started icon, the Welcome window is displayed where you click 'Sign Up' to Create an account.

Afya Moja

Welcome back



Enter Phone No

+254

Enter PIN

e.g 6789

☐ Remember me
 [Forgot PIN?](#)

SIGN IN

Don't have an account? [Sign Up](#)

Signup


Create Account

Let's help you get settled in!

First name *

Last name *

Enter your date of birth *



Gender *

☐ Male
 ☐ Female
 ☐ Other

Phone number *

+254

ID number *

☐ I accept the [Terms and Conditions](#)

Create My account

Already have an account? [Sign In](#)



Signup

Let's help you get settled in!

First name *

Last name *

Enter your date of birth *

Gender *

☐ Male
 ☒ Female
 ☐ Other

Phone number *

+254

ID number *

☒ I accept the [Terms and Conditions](#)

Create My account


Already have an account? [Sign In](#)

3. SIGN IN

After clicking Sign In, enter the phone number and pin to sign in and get your profile data loaded

Afya Moja

Welcome back



Enter Phone No

+254

Enter PIN

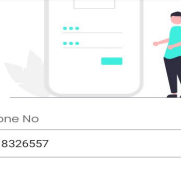
e.g 6789

☐ Remember me
 [Forgot PIN?](#)

SIGN IN

Don't have an account? [Sign Up](#)

Afya Moja



Enter Phone No

+254

Enter PIN

☐ Remember me
 [Forgot PIN?](#)

SIGN IN

Don't have an account? [Sign Up](#)

1 2 ABC 3 DEF

4 GHI 5 JKL 6 MNO

7 PQRS 8 TUV 9 WXYZ

Afya Moja

Welcome Mwangi, Cathy

Profile

Health Record

Visits

Dependants

Loading profile data.

Covid guide

FAQ

4. HOME PAGE

IntelliSOFT Consulting

SAVANNAH Informatics
Informed Decisions

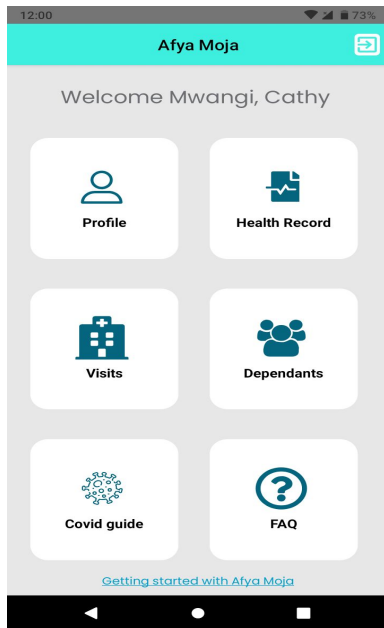
Safaricom
Twasweza

GSMA

carepay

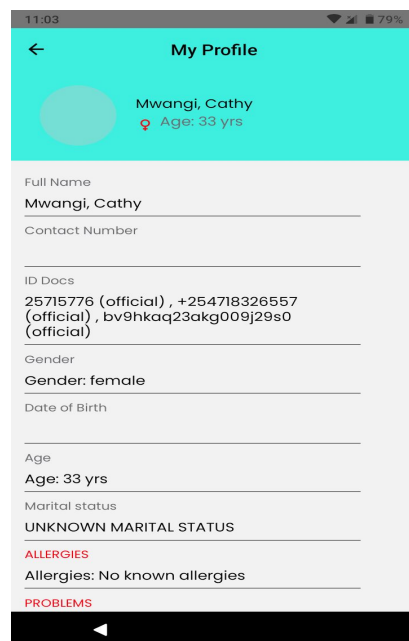
ASK-A-DOC

After successfully logging in, a Home Page will appear displaying the various options on the application. Getting Started with AfyaMoja directs you to the user guide.



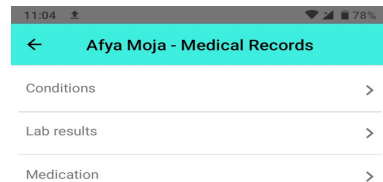
5. PROFILE

Click on Profile to view your Profile data



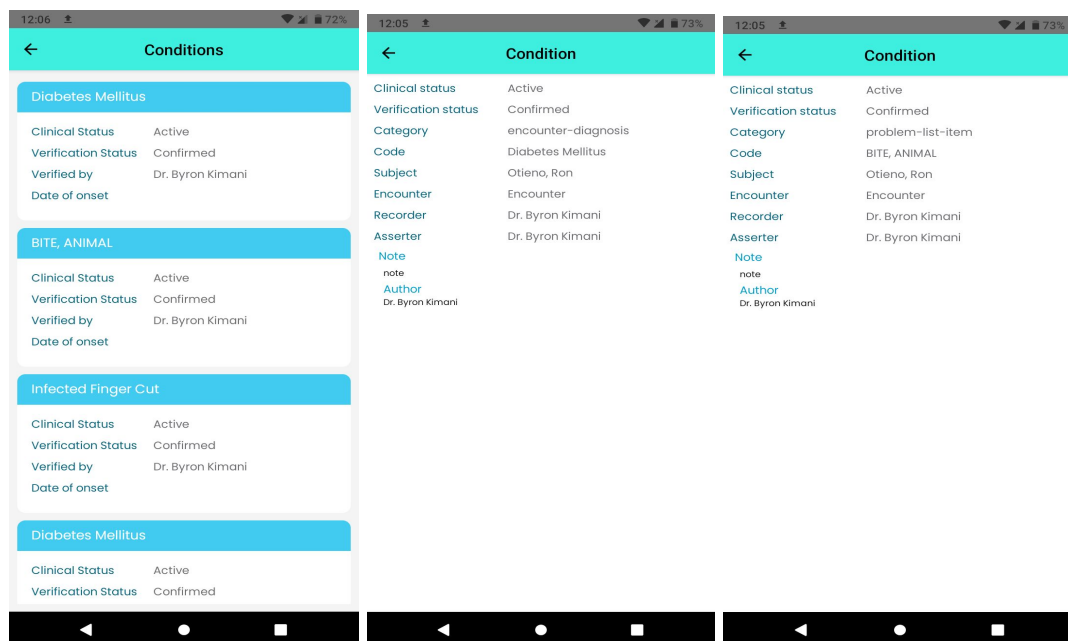
6. HEALTH RECORD

When you select Health Record, the various options to your Medical Records are displayed.



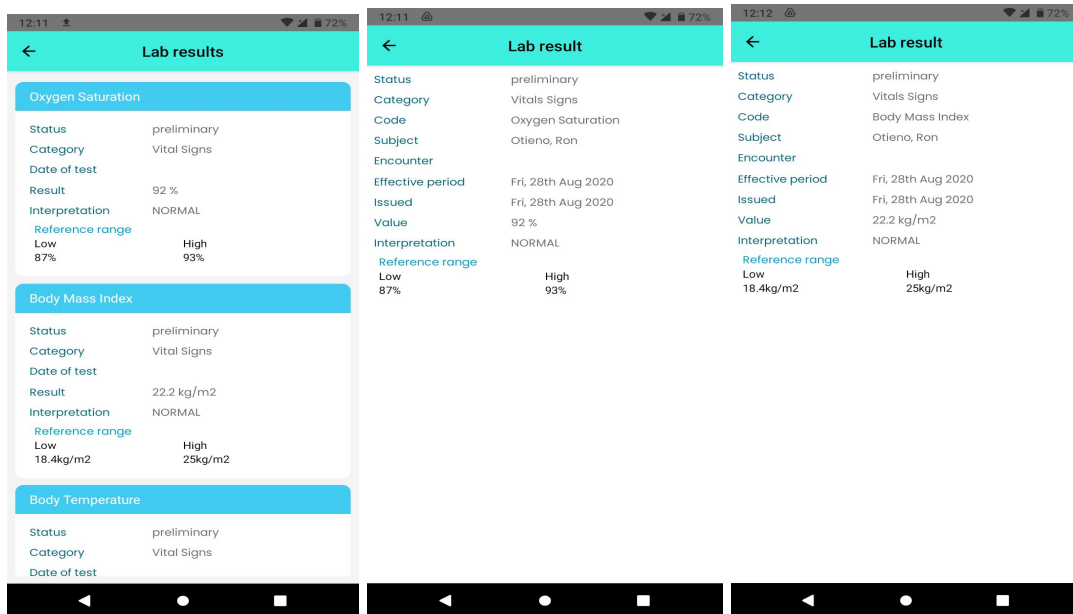
6.1. HEALTH RECORD - CONDITIONS

On clicking Conditions, various conditions are displayed. Select each condition to view details



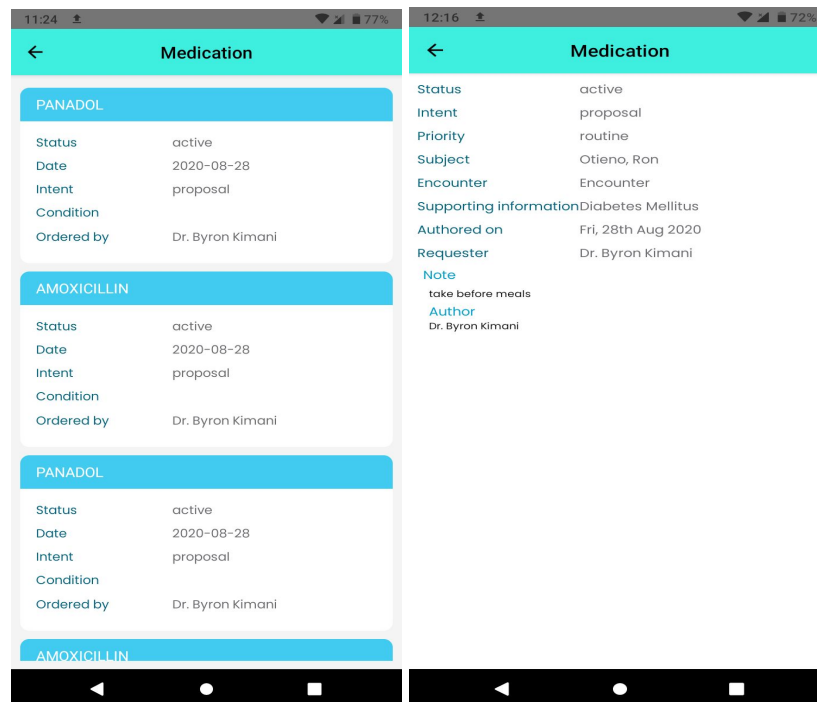
6.2. HEALTH RECORDS - LAB RESULTS

On clicking Lab results, various test results are displayed. Select each test to view the details:



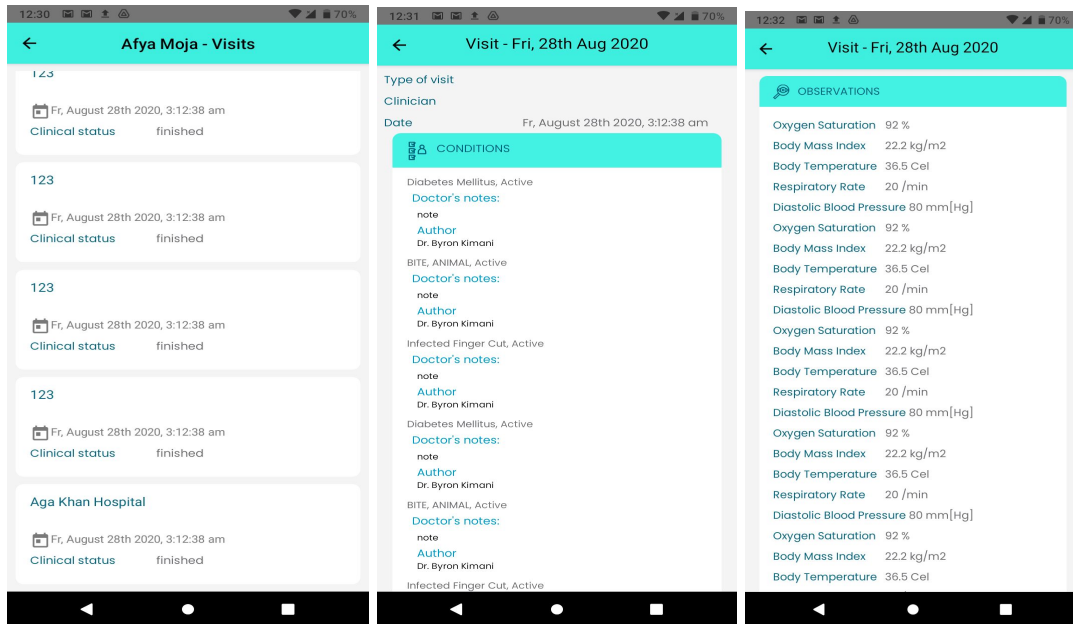
6.3. HEALTH RECORDS – MEDICATION

On clicking Medication, a list of prescribed medicines are displayed. Click on each to view in details:



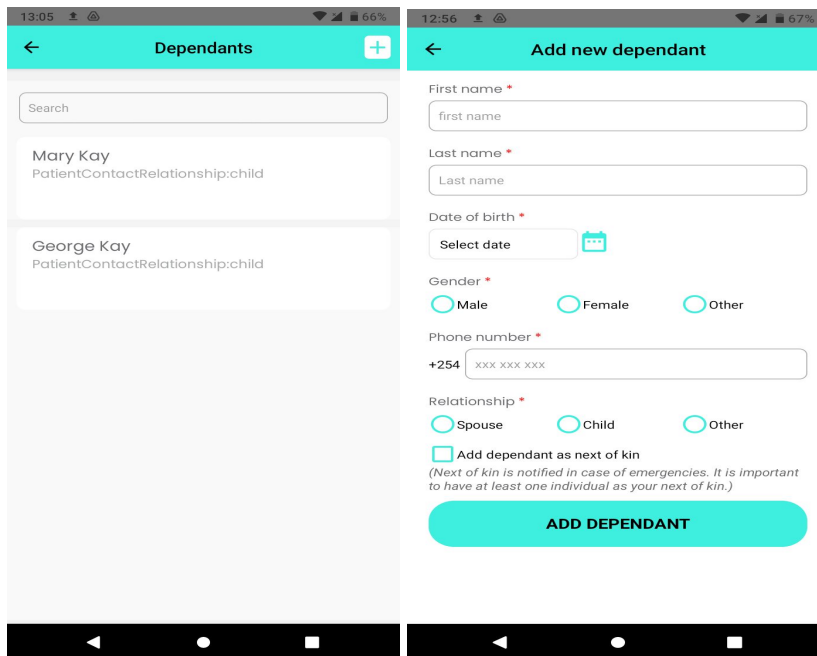
7. VISITS PAGE

On Selecting Visits on the Home page, the various Visits are displayed. Select a Visit to view the Conditions and Observations made on each visit.



8. DEPENDANTS

On Selecting Dependants on the Home page, a list of dependants, an option to search for a dependant and an option to add dependants are displayed.



9. COVID GUIDE

On selecting Covid Guide on the Home Page, a user is directed to a website giving detailed information on the Covid-19 pandemic.



10. FAQ

Directs a user to a link with the Frequently Asked Questions and answers.