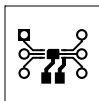
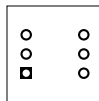



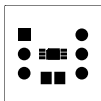
1. Table of Contents (This Page)
Created on Tue Feb 5 21:46:38 2013


- 2. component
- 3. solder
- 4. plated-drill
- 5. componentmask
- 6. soldermask
- 7. topsilk
- 8. bottomsilk
- 9. toppaste
- 10. topassembly
- 11. bottomassembly
- 12. fab

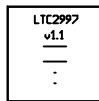




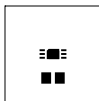


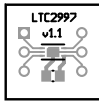










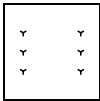




There are 1 different drill sizes used in this layout, 6 holes total

| Symbol | Diam. (Inch) | Count | Plated? |
|--------|--------------|-------|---------|
| Y | 0.038 | 6 | YES |

Title: (unknown) - Fabrication Drawing
Author: Michael Petersen
Date: Wed 06 Feb 2013 04:46:38 AM GMT UTC
Maximum Dimensions: 500.000000 mils wide, 500.000000 mils high



Board outline is the centerline of this 8.000000 mil rectangle - 0,0 to 500.000000,500.000000 mils