



1. Table of Contents (This Page)

Created on Wed Jun 8 18:54:50 2016

- 2. top
- 3. bottom
- 4. plated-drill
- 5. componentmask
- 6. soldermask
- 7. topsilk
- 8. bottomsilk
- 9. topassembly
- 10. bottomassembly
- 11. fab



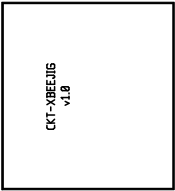


.....

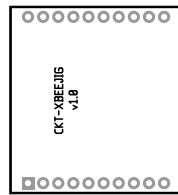
.....














There are 1 different drill sizes used in this layout, 20 holes total

Symbol	Diam. (Inch)	Count	Plated?
⋈	0.032	20	YES

Title: (unknown) – Fabrication Drawing

Author: Michael Petersen

Date: Thu 09 Jun 2016 12:54:50 AM GMT UTC

Maximum Dimensions: 976.140000 mils wide, 898.000000 mils high

⋈

⋈

⋈

⋈

⋈

⋈

⋈

⋈

⋈

⋈

⋈

⋈

⋈

⋈

⋈

⋈

⋈

⋈

⋈

⋈

Board outline is the centerline of this 8.000000 mil rectangle – 0.0 to 976.140000, 898.000000 mils