

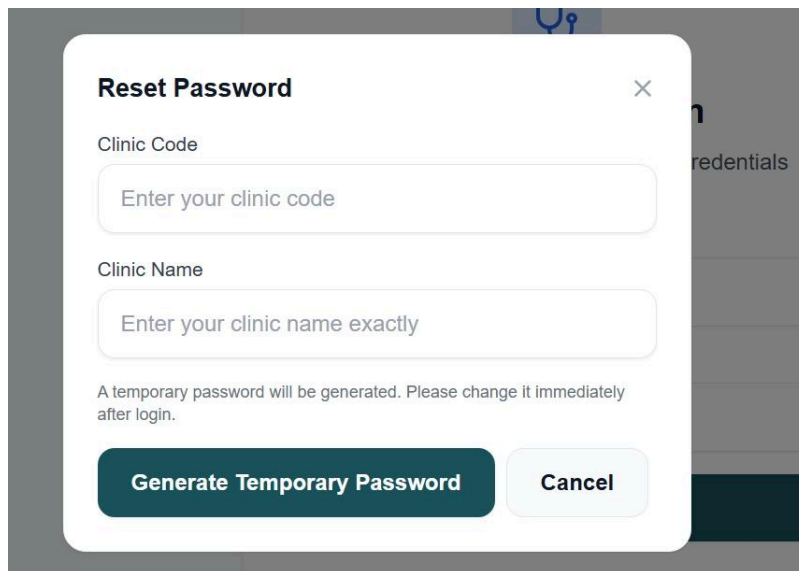
REVISIONS

LOGIN PAGE SECTIONS:

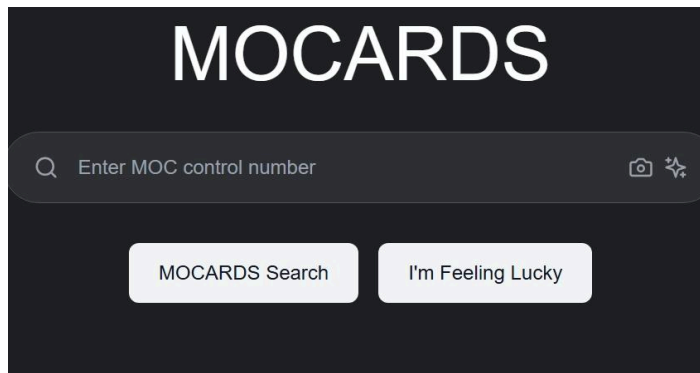
In the **main login page**, left bottom side remove Healthcare Innovation text replace it with “Dental Group”



In the **clinic portal login page** Remove Reset Password Modal Form,, Generating Temporary Password is unnecessary (Only admin will assign what will be the password)
They can change it inside the clinic portal but their profile appears mirror to the admin control room.





In the **Cardlook up** Search Bar remove Im feeling Lucky Button.



The image shows a dark-themed search interface for MOCARDS. At the top, the word "MOCARDS" is displayed in large white letters. Below it is a search bar with the placeholder text "Enter MOC control number". To the right of the search bar are two icons: a camera and a lightning bolt. Below the search bar are two buttons: "MOCARDS Search" and "I'm Feeling Lucky".

Inside Admin Control Room : Masterlist Tab : CLINIC SECTION LIST

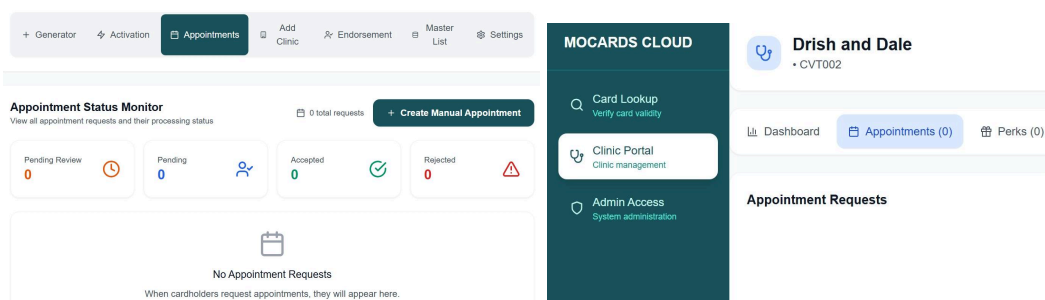
Everything is good and working just add a CRUD Button to reveal the username and password of the clinic. For emergency purposes that clinic forgot the password assigned to their login details. Admin can provide.

Name	Code	Region	Plan	Cards	Contact	Status	Actions
Oradens	CVT001	Calabarzon		100 / 2000	Email Phone	Active	 

INSIDE ADMIN CONTROL ROOM : APPOINTMENTS TAB IS NOT WORKING

Created Manual Appointment does not reflect and deliver to the chosen clinic portal.

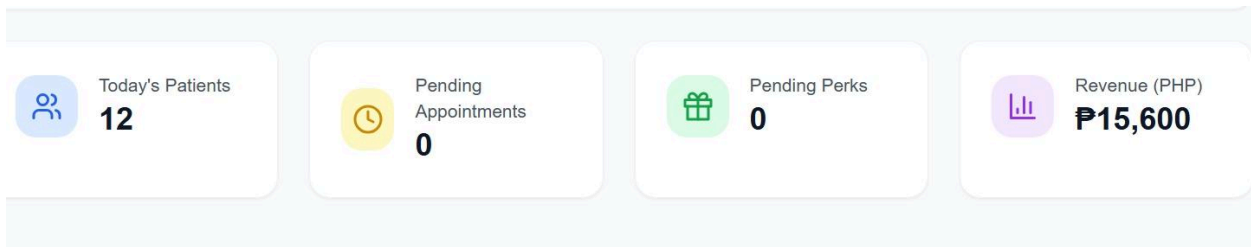
Clinic portal appointment tab also not working.



The image is a screenshot of the MOCARDS Cloud Admin Control Room. The top navigation bar includes links for Generator, Activation, Appointments (selected), Add Clinic, Endorsement, Master List, and Settings. The main content area is divided into two sections. The left section, titled "Appointment Status Monitor", shows a summary of appointment requests with status counts: Pending Review (0), Pending (0), Accepted (0), and Rejected (0). Below this is a message stating "No Appointment Requests" and "When cardholders request appointments, they will appear here." The right section, titled "MOCARDS CLOUD", shows the user profile for "Drish and Dale" (CVT002) and a list of appointment requests. The "Appointments (0)" tab is selected, and the "Perks (0)" tab is also visible.

ADMIN CONTROL ROOM : DASHBOARD
CLINIC PORTAL : DASHBOARD

REVENUE DATA ANALYTIC is not important . We may remove it.



INSIDE CLINIC PORTAL : ASSIGNED CARDS

When a certain control number is clicked within the assigned cards list.. It should toast a modal form or appear on a card page with CRUD allowing the clinic admin to check and uncheck what perks are being redeemed. And these changes mirror to CARDLOOK UP displaying out 5 perks how many are LEFT.

Control Number	Patient Name	Status	Perks Available	Expiry
MOC-01001-4A-CVT002	 Patient 1001	active	<div><div></div></div> 5/5	12/31/2025