

## **PENGECEKAN JURNAL SKRIPSI**

---

Perhatikan beberapa hal berikut sebelum memulai pengecekan.

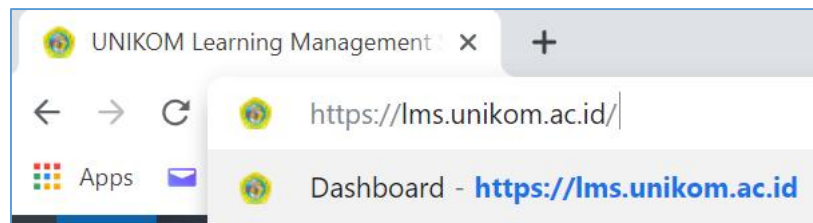
- Pengecekan Jurnal dibuka dalam 2 sesi.
  - o Sesi 1 : **28 Agustus 2019** (pukul 00:00 – 12:00)
  - o Sesi 2 : **31 Agustus 2019** (pukul 00:00 – 12:00)
- Sesi 2 hanya dibuka bagi mahasiswa yang **sudah mengecek jurnalnya di sesi 1** dan memperoleh **tingkat plagiarisme > 24%**.
- Pengecekan jurnal pada setiap tahap hanya dapat dilakukan **satu kali**.  
(maka, pastikan file yang anda inputkan adalah jurnal yang terbaru.)
- Perhatikan format penamaan file.

**NIM\_NAMA MAHASISWA\_NAMA DOSEN PEMBIMBING**

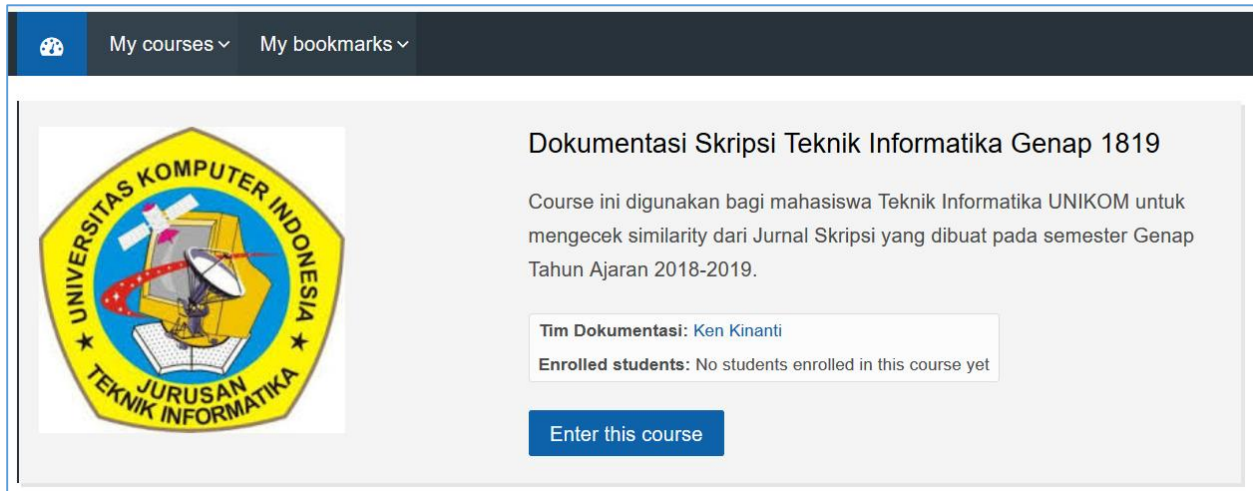
---

Berikut adalah tahapan pengecekan Jurnal Skripsi yang harus diikuti di semester ini.

1. Silahkan akses URL <https://lms.unikom.ac.id/>



2. Pada halaman utama UNIKOM Learning Management System, scroll ke bagian bawah, sampai menemukan course “Dokumentasi Skripsi Teknik Informatika Genap 1819”.



3. Klik “Enter this course”. Maka, akan tampil form “Log in” seperti di bawah ini. Gunakan akun perwalian atau email UNIKOM Anda untuk masuk. (Jika menggunakan “Use UNIKOM Email”, pastikan akun google Unikom yang Anda gunakan sedang aktif. Logout akun google lainnya terlebih dahulu.)

Log in

Username / email


Password

☐ Remember username

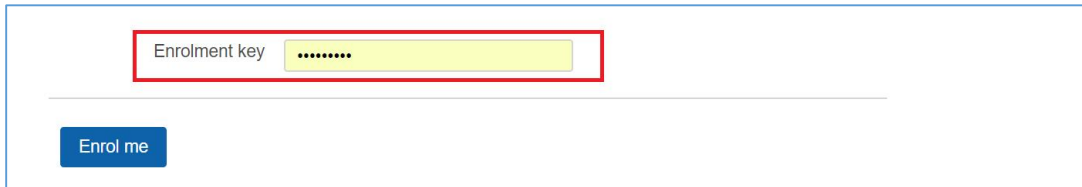
Log in

[Forgotten your username or password?](#)

Log in using your account on:

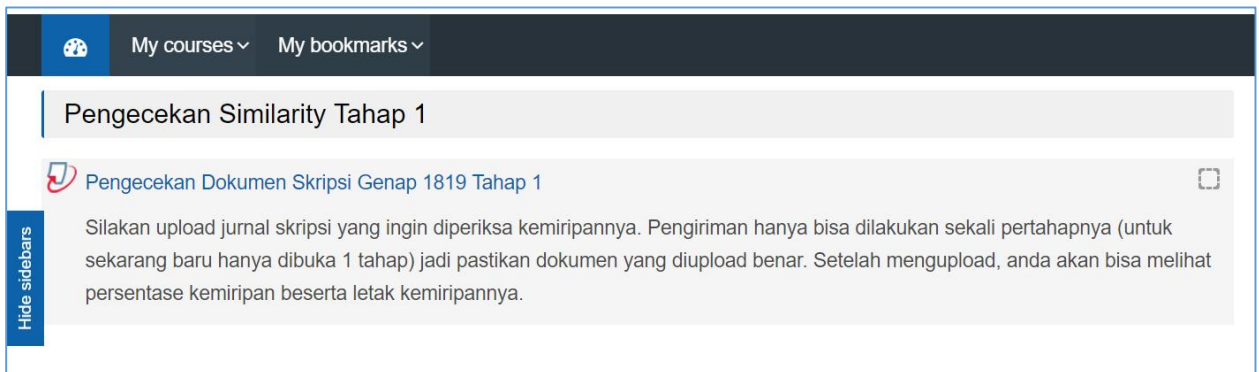
 Use UNIKOM Email (Powered by Google)

- Setelah berhasil masuk, isilah Enrolment key dengan **dokskripsigenap1819**, klik “Enrol me”.



The screenshot shows a web form with a text input field labeled "Enrolment key" containing a masked key "\*\*\*\*\*". Below the input field is a blue button labeled "Enrol me". The entire form is enclosed in a blue border.

- Klik “Pengecekan Dokumen Skripsi Genap 1819 Tahap 1”.



The screenshot shows a Turnitin interface. At the top, there is a dark blue header with "My courses" and "My bookmarks" dropdown menus. Below the header, the main content area is titled "Pengecekan Similarity Tahap 1". Under this title, there is a section titled "Pengecekan Dokumen Skripsi Genap 1819 Tahap 1" with a document icon. To the left of this section is a vertical blue bar with the text "Hide sidebars". The main text in the section reads: "Silakan upload jurnal skripsi yang ingin diperiksa kemiripannya. Pengiriman hanya bisa dilakukan sekali pertahapnya (untuk sekarang baru hanya dibuka 1 tahap) jadi pastikan dokumen yang diupload benar. Setelah mengupload, anda akan bisa melihat persentase kemiripan beserta letak kemiripannya."

- Pada tab “My Submissions”, klik link berikut.



The screenshot shows the "My Submissions" tab in a Turnitin interface. The tab is highlighted in blue. Below the tab, there is a large rectangular area with a red border. Inside this area, there is a red warning triangle icon. Below the icon, the text reads: "You must accept the latest Turnitin User Agreement before you can make a submission. Please click here to read and accept the Agreement." The text "click here" is a blue hyperlink.

Baca Agreement. Klik "I agree".

## Turnitin User Agreement

**Our user agreement has been updated.** Please read our user agreement below and agree or disagree to its terms and conditions:

### Turnitin End-User License Agreement

**\*Users who are not in the European Union refer to Section A only.**

**\*\*Users in the European Union refer to Section B.**

Protecting your personal data and privacy is our top priority. We are fully committed to transparency, accountability and using technology responsibly, no matter what changes emerge from our rapidly evolving digital world. We implement appropriate technical and organizational measures to protect your personal data.

#### **\*Section A (For Users who are not in the European Union)**

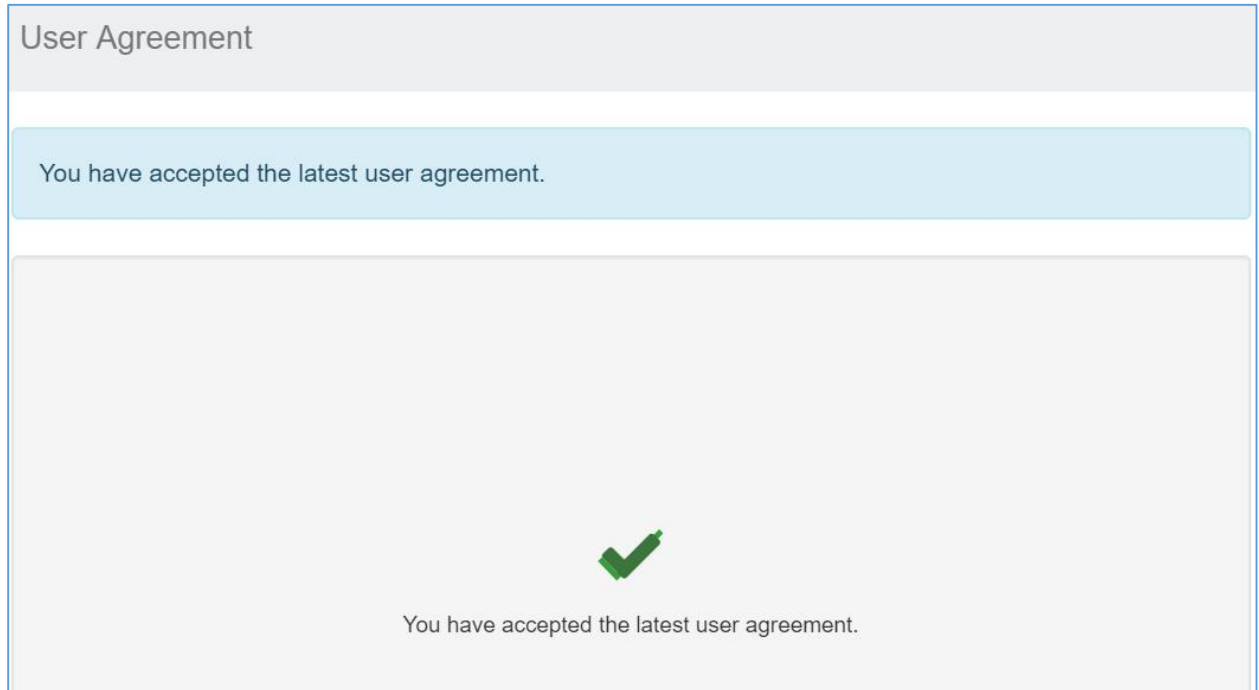
Turnitin and its services (the "Site" or the "Services") are operated and maintained by Turnitin, LLC ("Turnitin"), and provided to you, the user ("You" or "User" or "End-User"), conditionally upon Your acceptance of the terms, conditions, and notices contained herein without modification (the "User Agreement"). Depending on the Turnitin solution utilized, references to 'You', 'student', or 'End-User' shall include any person submitting papers through the Service, however they are defined.

**You should review this User Agreement carefully before continuing. If You breach the User Agreement, Your authorization to use the Site will automatically terminate.**

I disagree

I agree

Maka, akan muncul tampilan sebagai berikut.



7. Kemudian akan muncul tampilan berikut. Klik “Submit Paper”.

Tahap 1

Hide sidebars

Title	Start Date	Due Date	Post Date	Marks Available
Pengecekan Dokumen Skripsi Genap 1819 Tahap 1 - Tahap 1	26 Aug 2019 - 00:00	28 Aug 2019 - 12:00	28 Sep 2019 - 11:00	100

Summary:

Silakan upload jurnal skripsi yang ingin diperiksa kemiripannya. Pengiriman hanya bisa dilakukan sekali pertahapnya (untuk sekarang baru hanya dibuka 1 tahap) jadi pastikan dokumen yang diupload benar. Setelah mengupload, anda akan bisa melihat persentase kemiripan beserta letak kemiripannya.

Refresh Submissions

Submission Title	Turnitin Paper ID	Submitted	Similarity	Grade	
--	--	--	--	N/A	<div>Submit Paper</div> --

8. Isi "Submission Title" dengan **NIM\_NAMA MAHASISWA\_NAMA DOSEN PEMBIMBING** dan Upload File Jurnal Skripsi Anda. Klik "Add Submission".

Submit Paper

Submission Title

File to Submit

Maximum size for new files: 40MB, maximum attachments: 1

Files

You can drag and drop files here to add them.

Add Submission

Submit Paper

Submission Title

10114211\_RIZKY AFRIANDA\_

File to Submit

Maximum size for new files: 40MB, maximum attachments: 1

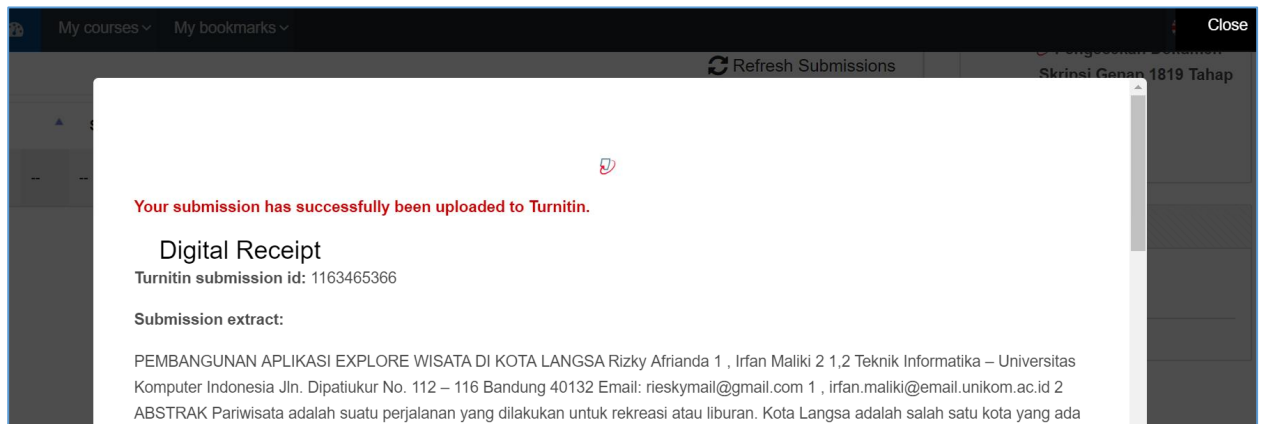
Files

10114211\_R...

Add Submission

Uploading your submission to Turnitin

9. Klik “Close”.

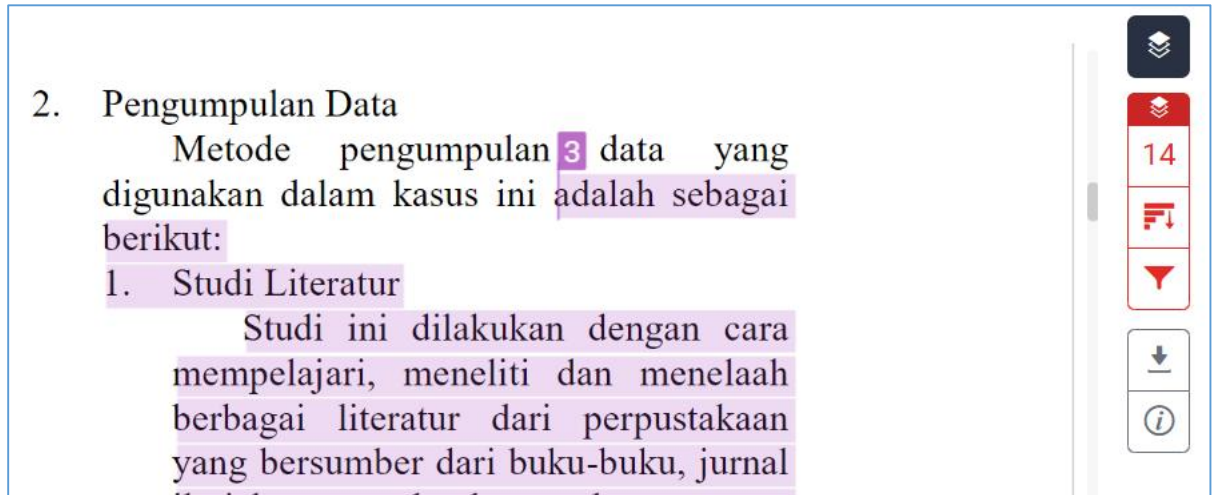



10. Maka, hasil pengecekan akan ditampilkan seperti berikut. Klik “View Digital Receipt”.

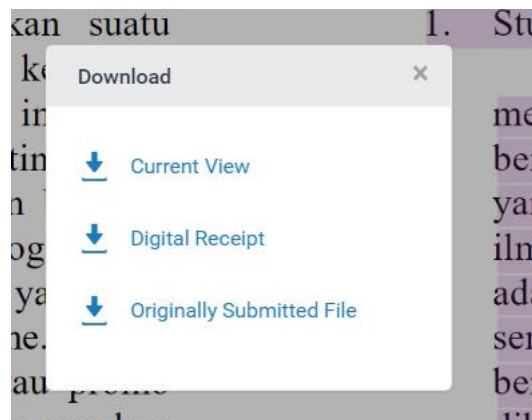
The screenshot shows a table of submission data. The table has columns for Submission Title, Turnitin Paper ID, Submitted, Similarity, Grade, and actions. The first row of data shows a submission by Rizky Afrianda and Irfan Maliki with a Turnitin ID of 1163465366, submitted on 26/08/19 at 11:27, with a similarity of Pending and a grade of N/A. A "View Digital Receipt" button is visible next to the submission title.

	Submission Title	Turnitin Paper ID	Submitted	Similarity	Grade	
View Digital Receipt	<a href="#">10114211_RIZKY AFRIANDA_IRFAN MALIKI</a>	1163465366	26/08/19, 11:27	Pending	N/A	Submit Paper   --

11. Jika nilai Similarity sudah muncul, maka detail dari pengecekan dapat dilihat seperti berikut.



12. Klik tombol download  di bagian kanan halaman. Pilih "Current View".



13. Selesai.