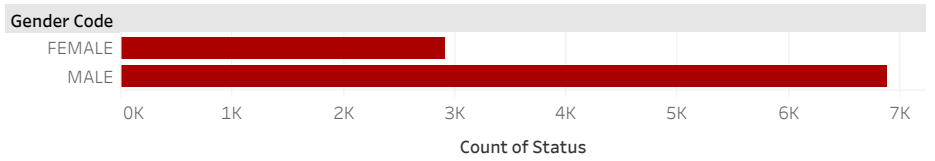


Email Marketing Analysis

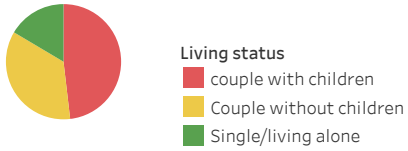
People Sign Up by Gender

Gender Code	Year of Enrolled on			
	2017	2018	2019	2020
FEMALE	125	1,360	1,206	216
MALE	281	3,572	2,613	421

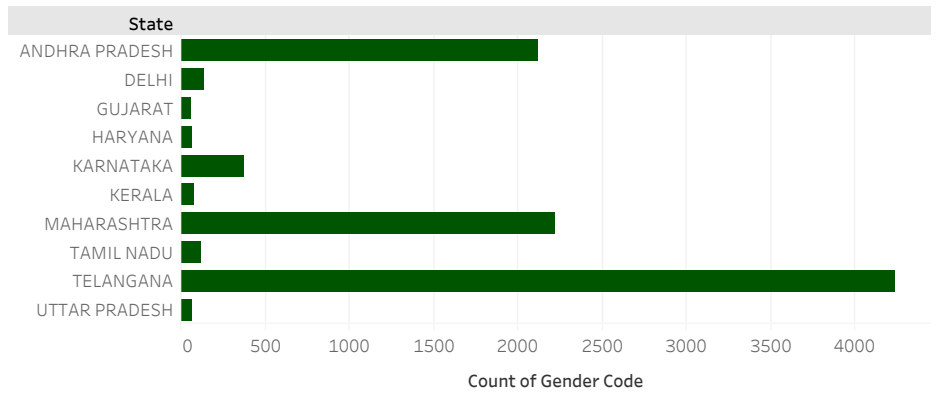
People Sign Up by Activity



People Sign up by Living Status



People Sign Up by State



People Signed Up by City

