

BANK LOAN REPORT | SUMMARY



Total Loan Application

38.6K

MTD

4.31K

MoM

6.91%

Total Funded Amount

\$435.8M

MTD

54M

MoM

13.0%

Total Amount Received

\$473.1M

MTD

58M

MoM

15.8%

Avg Interest Rate

12.05%

MTD

12.4%

MoM

3.5%

Avg DTI

13.33%

MTD

13.7%

MoM

2.7%

Summary

Overview

Details

Purpose

All

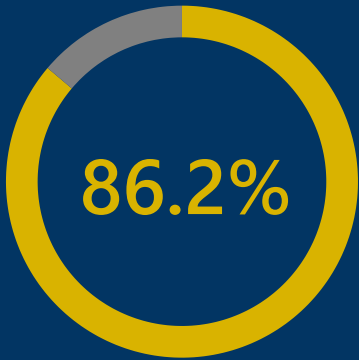
Grade

All

State

All

GOOD LOAN ISSUED



Good Loan Application

33.2K

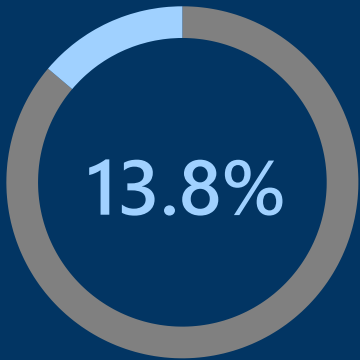
Good Loan Funded Amount

370.2M

Good Loan Total Received

435.8M

BAD LOAN ISSUED



Bad Loan Application

5.3K

Bad Loan Funded Amount

65.5M

Bad Loan Total Received

37.3M

LOAN STATUS

Loan Status	Total Loan Applications	Total Funded Amount	Total Amount Received	MTD Funded Amount	MTD Amount Received	Avg Interest Rate	Avg DTI
Fully Paid	32,145	\$351,358,350.0	\$411,586,256	41,302,025	47,815,851	11.64%	13.17%
Charged Off	5,333	\$65,532,225.0	\$37,284,763	8,732,775	5,324,211	13.88%	14.00%
Current	1,098	\$18,866,500.0	\$24,199,914	3,946,625	4,934,318	15.10%	14.72%
Grand Total	38,576	\$435,757,075.0	\$473,070,933	53,981,425	58,074,380	12.05%	13.33%

BANK LOAN REPORT | OVERVIEW



Total Loan Application

38.6K

MTD

4.31K

MoM

6.91%

Total Funded Amount

\$435.8M

MTD

54M

MoM

13.0%

Total Amount Received

\$473.1M

MTD

58M

MoM

15.8%

Avg Interest Rate

12.05%

MTD

12.4%

MoM

3.5%

Avg DTI

13.33%

MTD

13.7%

MoM

2.7%

Summary

Overview

Details

Select Measure

Total Loan applications

Good VS Bad Loans

All

Grade

All

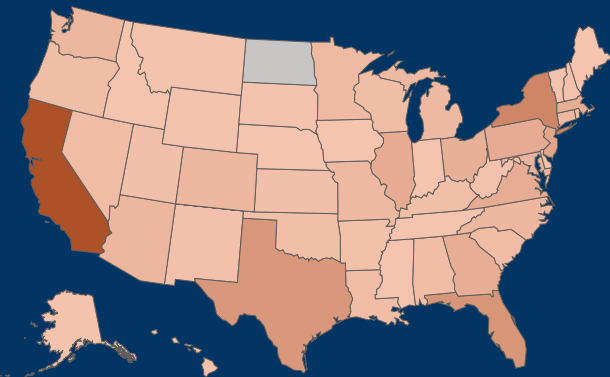
State

All

Total Loan Applications by month

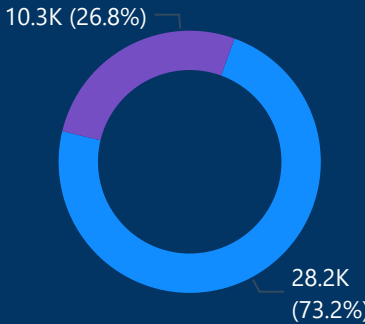


Total Loan Applications by State

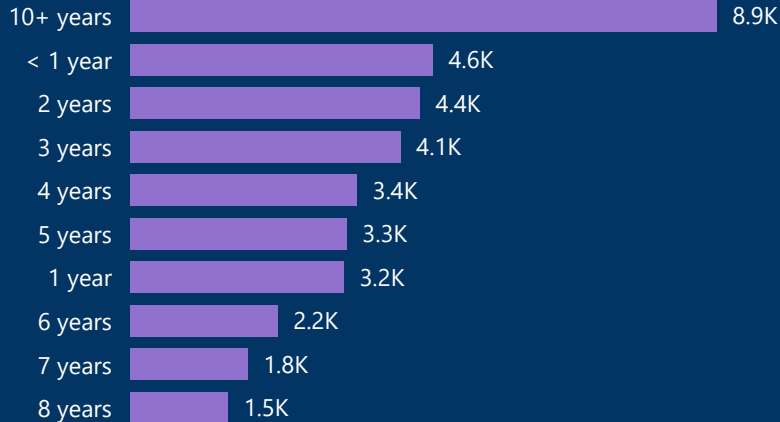


Total Loan applications by Term

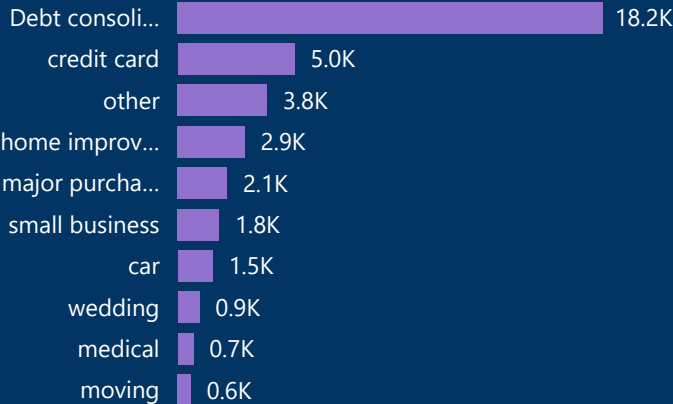
36 months 60 months



Total Loan Applications by Employee Length



Total Loan Applications by Purpose



Total Loan Applications by Home Ownership



BANK LOAN REPORT | DETAILS



Total Loan Application

38.6K

MTD

4.31K

MoM

6.91%

Total Funded Amount

\$435.8M

MTD

54M

MoM

13.0%

Total Amount Received

\$473.1M

MTD

58M

MoM

15.8%

Avg Interest Rate

12.05%

MTD

12.4%

MoM

3.5%

Avg DTI

13.33%

MTD

13.7%

MoM

2.7%

Top 50 Customers by Loan Amount

Id	Purpose	Home_ownership	Grade	Sub_grade	Issue_date	Int_rate	Funded Amount	Sum of installment	Amount Collection
682280	wedding	RENT	E	E1	11/03/2021	16.40%	\$35,000.0	\$858.6	\$8,667.0
702589	wedding	MORTGAGE	E	E3	11/03/2021	17.14%	\$35,000.0	\$872.5	\$41,061.0
822087	wedding	MORTGAGE	C	C2	11/07/2021	13.49%	\$35,000.0	\$805.2	\$46,388.0
853145	wedding	RENT	E	E2	11/08/2021	18.39%	\$35,000.0	\$896.2	\$48,639.0
853673	wedding	MORTGAGE	D	D1	11/08/2021	15.62%	\$35,000.0	\$1,223.9	\$44,062.0
981516	wedding	MORTGAGE	B	B4	11/10/2021	12.42%	\$35,000.0	\$786.0	\$23,913.0
1060697	wedding	MORTGAGE	E	E5	11/12/2021	20.30%	\$35,000.0	\$581.9	\$28,481.0
632417	small business	OWN	F	F1	11/05/2021	20.25%	\$35,000.0	\$932.2	\$10,430.0
682824	small business	MORTGAGE	E	E2	11/03/2021	16.77%	\$35,000.0	\$865.5	\$51,986.0
684988	small business	RENT	D	D5	11/03/2021	16.02%	\$35,000.0	\$1,230.8	\$44,030.0
694714	small business	OWN	G	G2	11/03/2021	20.48%	\$35,000.0	\$791.5	\$5,643.0
700298	small business	MORTGAGE	E	E5	11/03/2021	17.88%	\$35,000.0	\$1,263.2	\$45,476.0
703555	small business	MORTGAGE	D	D1	11/03/2021	14.54%	\$35,000.0	\$824.2	\$4,980.0
705361	small business	MORTGAGE	D	D2	11/03/2021	14.91%	\$35,000.0	\$1,211.8	\$43,478.0
708431	small business	MORTGAGE	C	C2	11/03/2021	13.06%	\$35,000.0	\$797.4	\$44,885.0
711710	small business	MORTGAGE	F	F1	11/03/2021	18.25%	\$35,000.0	\$893.5	\$53,612.0
711711	small business	MORTGAGE	B	B1	11/04/2021	9.63%	\$35,000.0	\$1,123.3	\$39,766.0
732001	small business	MORTGAGE	C	C1	11/04/2021	12.68%	\$35,000.0	\$790.6	\$15,812.0
733951	small business	MORTGAGE	F	F2	11/05/2021	20.62%	\$35,000.0	\$573.0	\$8,501.0
748304	small business	MORTGAGE	F	F2	11/05/2021	20.62%	\$35,000.0	\$608.6	\$35,540.0
752865	small business	MORTGAGE	C	C1	11/05/2021	12.99%	\$35,000.0	\$484.0	\$11,508.0
753772	small business	MORTGAGE	E	E1	11/05/2021	17.99%	\$35,000.0	\$554.1	\$14,745.0
755335	small business	MORTGAGE	E	E5	11/05/2021	19.69%	\$35,000.0	\$622.5	\$36,682.0
756799	small business	MORTGAGE	D	D5	11/05/2021	17.49%	\$35,000.0	\$557.6	\$32,603.0

Summary

Overview

Details

Good VS Bad Loans

All

Grade

All

State

All