

Average of client_num by qtr



client_num by gen



Credit Card Transaction Report

Revenue

57M

Intrest

8M

Total Trans Amt

46M

Total Trans Count

667K

client_num by IncomeGroup



client



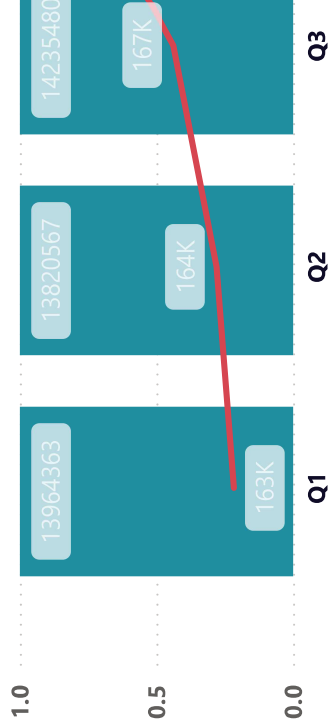
Revenue and total_trans_c

card_category Sum of Revenue Sum of total_trans_amt Sum of interest_earned

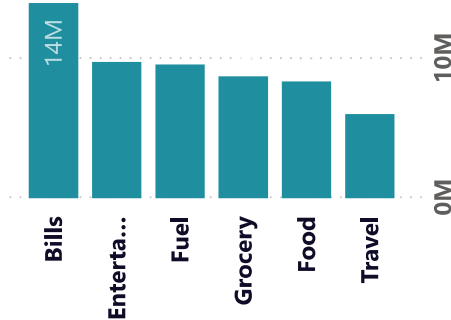
Blue	47188612	37840749	6614173
Gold	2533682	2091362	384755
Platinum	1135608	953314	161629
Silver	5659109	4647596	821923

Total 56517011 45533021 7982480

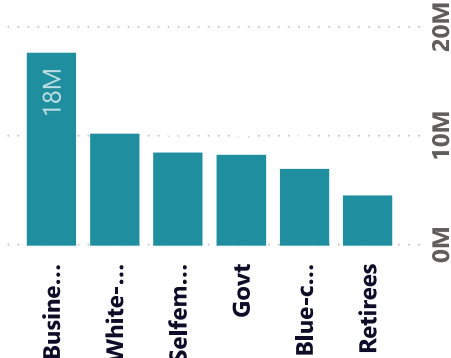
Sum of Revenue Sum of total_trans_ct



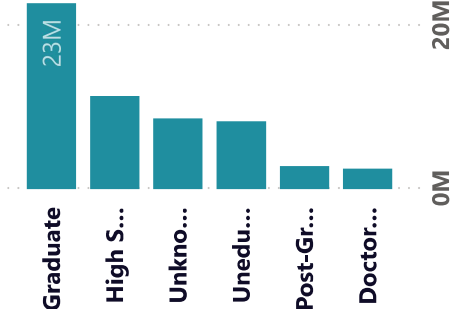
Revenue by exp_type



Revenue by customer_job



Revenue by education_level



Revenue by card_category

