

Overview Of Sales Report 2014-2017

Record Count

2,102

↑ 5.5%

Total Sales

470.5K

↓ -2.8%

Total Profit

61.6K

↑ 24.4%

% Profit

13.10%

↑ 28.0%

Total Quantity

7,979

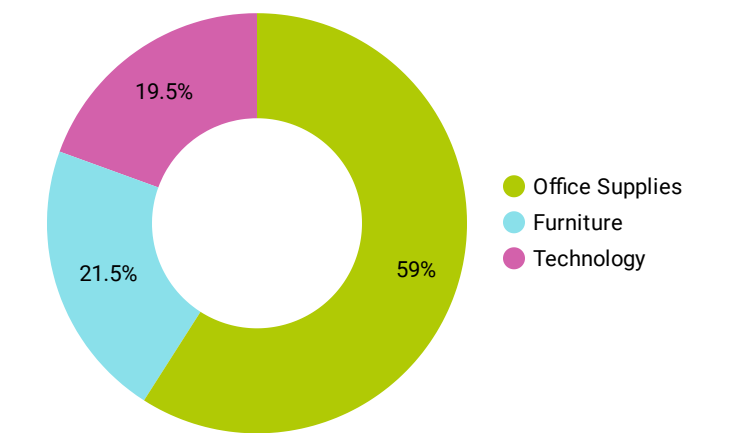
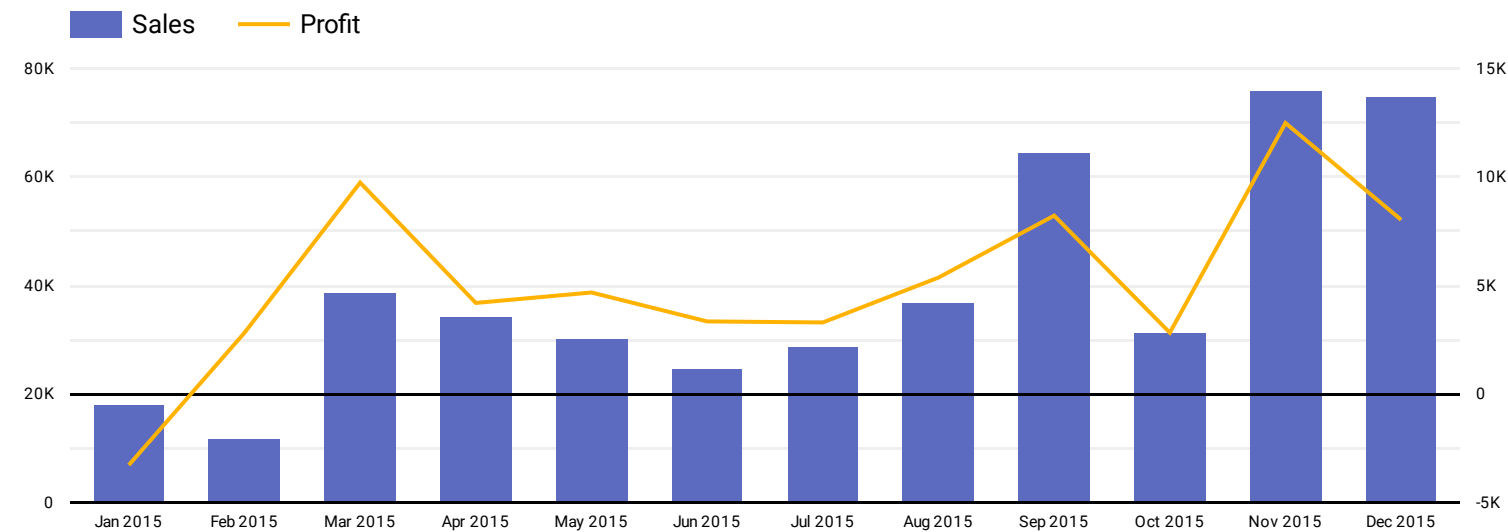
↑ 5.2%

Jan 1, 2015 - Dec 31, 2015

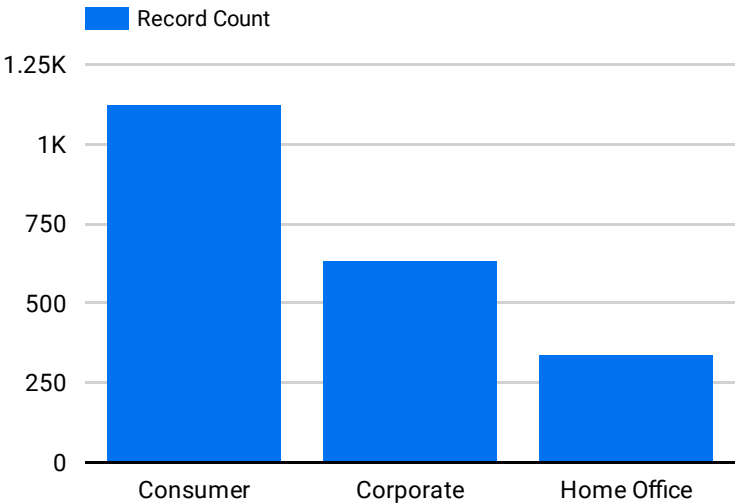
▼

State

▼

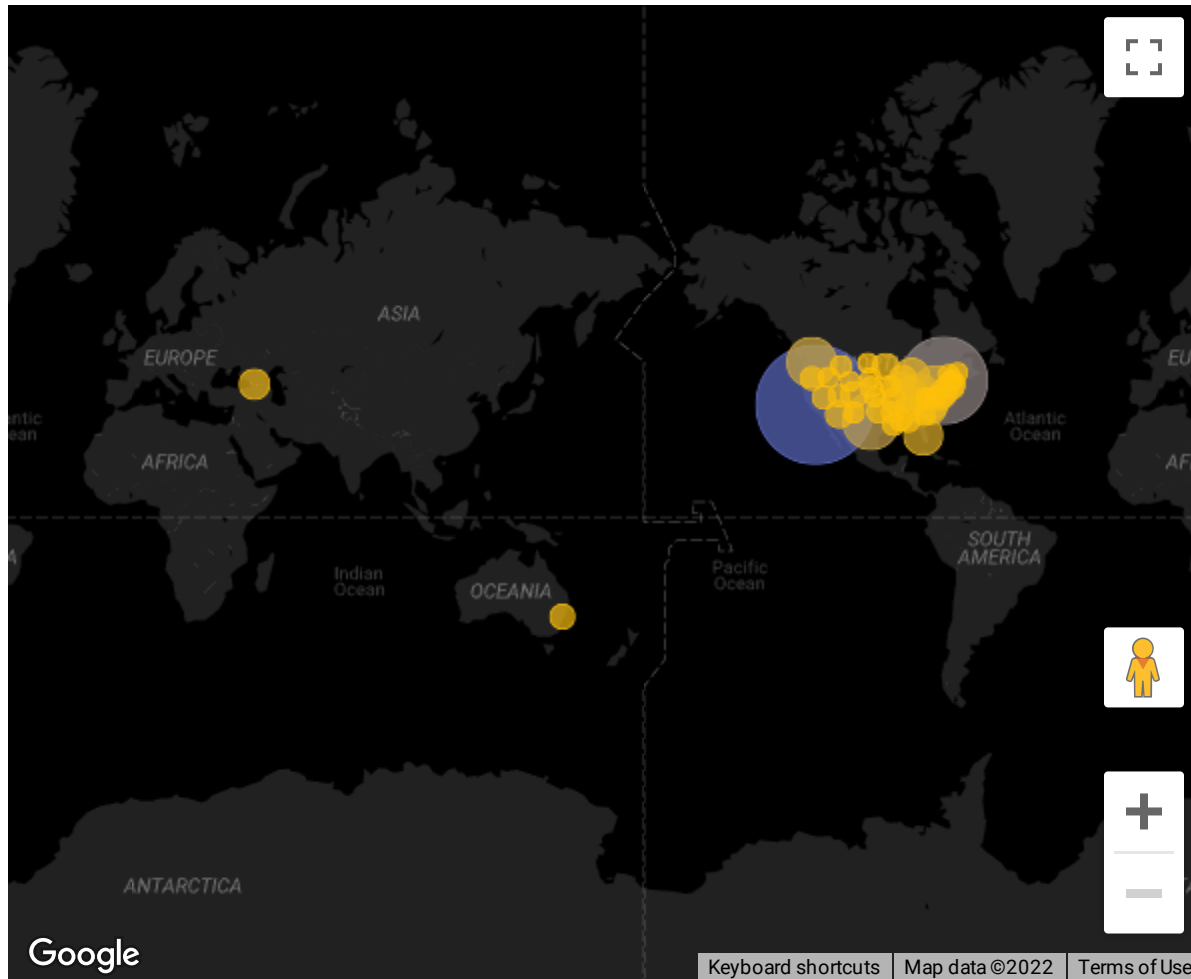


	Customer Name	Postal Co...	State	City	Record Count ▼	Avg. Sales	Avg. Profit
1.	Seth Vernon	10035	New York	New York City	14	525.71	112.27
2.	Ann Chong	10009	New York	New York City	12	187.99	24.82
3.	Stewart Carmichael	19134	Pennsylvania	Philadelphia	12	251.31	-69.94
4.	Paul Prost	30080	Georgia	Smyrna	11	188.68	62.61
5.	William Brown	92804	California	Anaheim	11	176.17	24.76
6.	Naresj Patel	10024	New York	New York City	10	338.56	80.01
7.	Peter Fuller	10035	New York	New York City	10	767.82	54.33
8.	Alejandro Grove	68104	Nebraska	Omaha	10	237.47	69.63



Overview Of Sales Report 2014-2017

Segment ▼



Sales 919.91 • 457,687.63

Sales 919.91 457,687.63

