

# Online Book Store - Project Report

## 1. Introduction

Project Title: Online Book Store

Team Members:

1. Irshad Ahmed M (Frontend Developer): Responsible for designing and implementing the user interface using React.
2. Ganesh Ram K (Backend Developer): Manages server-side logic and API development using Node.js and Express.js.
3. Dhayanithi D(Database Manager): Handles the database schema, connections, and data management with MongoDB.
4. James David P(Tester): Ensures the quality of the application through rigorous testing and debugging.

This project aims to provide a comprehensive online platform for users to browse and purchase a variety of books.



# Online Book Store - Project Report

## 2. Project Overview

### Purpose:

The Online Book Store is developed to offer an easy-to-use platform for book enthusiasts to discover, browse, and purchase books online. The application provides a seamless user experience with efficient search, filter options, and a streamlined checkout process. The project targets both individual customers and small businesses.

### Key Features:

- User authentication and role-based access control (admin and customer).
- Detailed book listings with categories, authors, and rating information.
- Shopping cart with real-time updates and order summary.
- Payment integration (planned for future enhancement).
- Admin dashboard for managing inventory, users, and orders.
- Responsive design for desktop and mobile users.

### BANNER TEMPLATE Bookstore



# Online Book Store - Project Report

## 3. Architecture

### Frontend Architecture:

The frontend is built using React, utilizing modern hooks, context API for state management, and React Router for navigation. The UI components are structured using reusable components and styled with CSS and Material-UI.

### Backend Architecture:

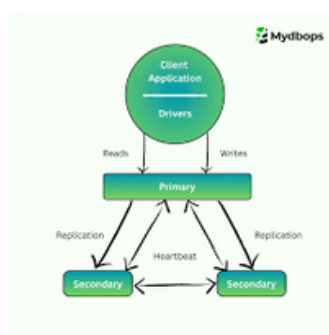
The backend uses Node.js with Express.js to handle RESTful API requests. It includes controllers for handling business logic, routes for API endpoints, and middleware for authentication and error handling.

### Database Architecture:

MongoDB serves as the NoSQL database, using Mongoose for schema definition and database interactions.

### Collections include:

- Users: Stores user credentials, roles, and session data.
- Books: Contains book details, categories, and stock information.
- Orders: Tracks user orders, including items, quantities, and status updates.



# Online Book Store - Project Report

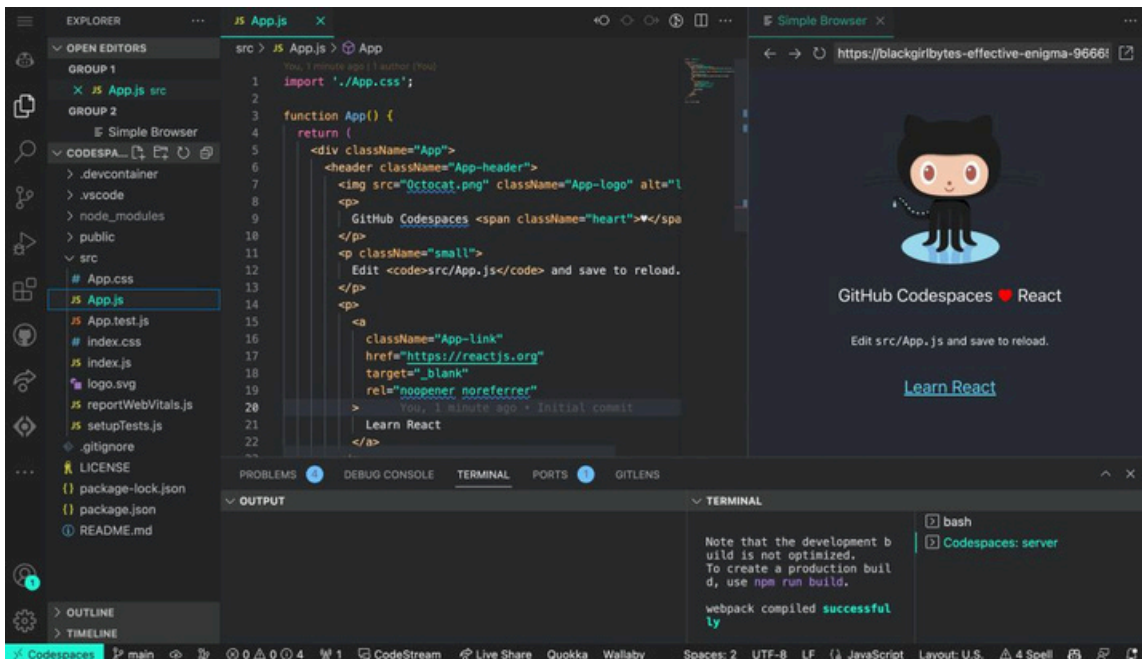
## 4. Setup Instructions

Prerequisites:

- Node.js (v14 or higher)
- MongoDB (local instance or MongoDB Atlas)
- Git for version control

Installation Steps:

1. Clone the repository: `git clone [repository-url]`
2. Install dependencies:
  - Navigate to the client directory and run: `npm install`
  - Navigate to the server directory and run: `npm install`
3. Configure environment variables:
  - Create a `.env` file in both client and server directories.
  - Set variables for database URI, API keys, and JWT secrets.



## Online Book Store - Project Report

### 5. Folder Structure

Client Folder Structure:

- /public: Static files and assets
- /src/components: Reusable UI components
- /src/pages: Different pages of the application (Home, Catalog, Checkout, etc.)
- /src/context: State management using Context API
- /src/services: API call functions

Server Folder Structure:

- /controllers: Business logic for handling API requests
- /models: MongoDB schemas for users, books, and orders
- /routes: Defines API endpoints for authentication, books, and orders
- /middleware: Includes authentication and error handling middleware

## Online Book Store - Project Report

### 6. Running the Application

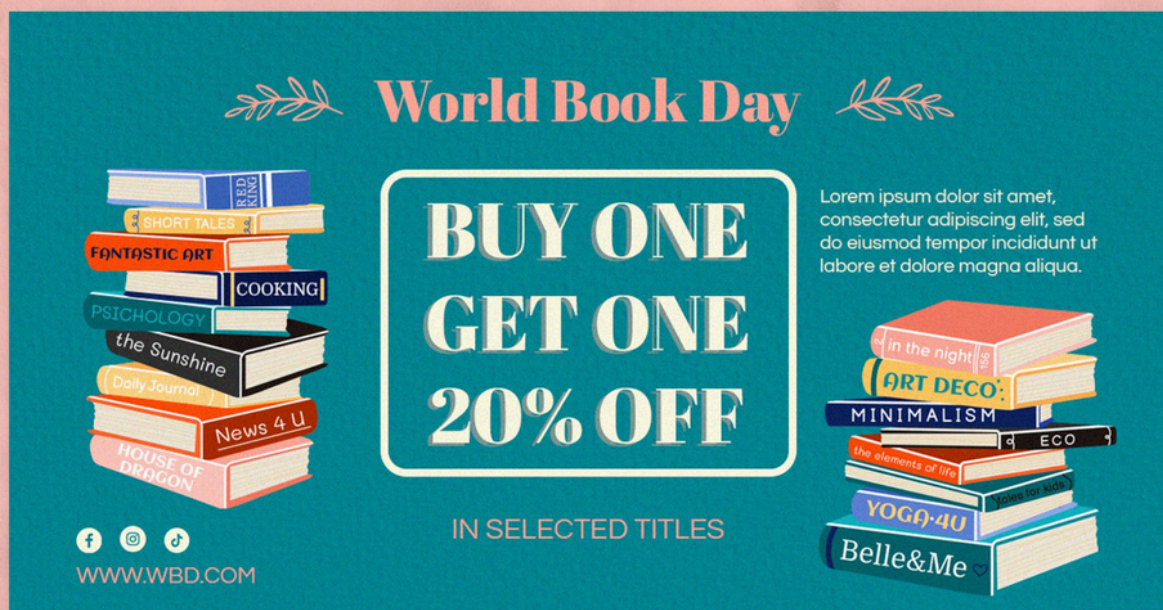
To run the application locally:

1. Start MongoDB service (if using local MongoDB): mongod
2. Start the backend server:
  - Navigate to the server directory and run: npm start
3. Start the frontend server:
  - Navigate to the client directory and run: npm start
4. Access the application at <http://localhost:3000>.

Make sure both the frontend and backend servers are running simultaneously.

### FACEBOOK AD TEMPLATE

World Book Day event plus



## Online Book Store - Project Report

### 7. API Documentation

API Endpoints:

- GET /api/books: Retrieves a list of all books.
- GET /api/books/:id: Fetches details of a specific book by its ID.
- POST /api/auth/register: Registers a new user.
- POST /api/auth/login: Authenticates a user and provides a JWT.
- GET /api/orders: Retrieves all orders for an authenticated user.
- POST /api/orders: Creates a new order.



## Online Book Store - Project Report

### 8. Authentication

Authentication and Security:

The application uses JSON Web Tokens (JWT) for user authentication. Tokens are generated upon successful login and stored in the client-side local storage. Protected routes are secured with middleware that verifies the token before granting access. The system uses bcrypt for hashing passwords.

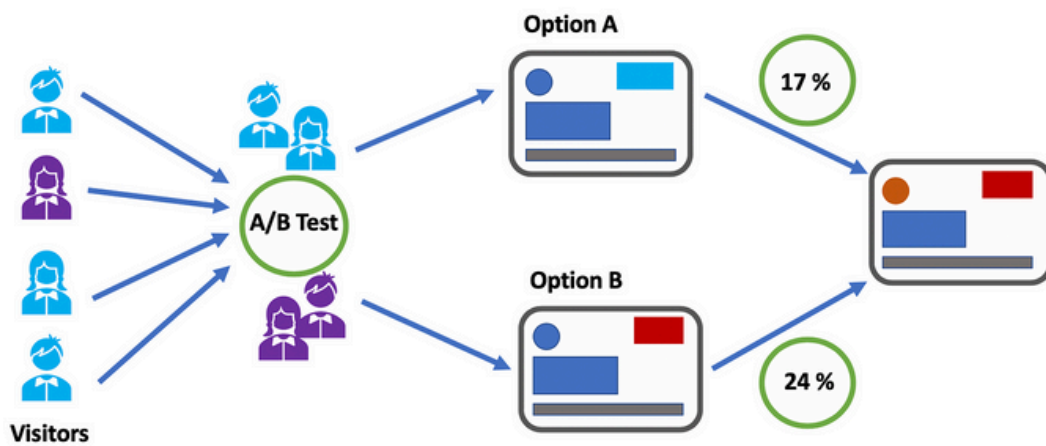


## Online Book Store - Project Report

### 9. Testing

Testing Strategy:

Frontend testing is conducted using Jest and React Testing Library to verify component behavior and UI elements. Backend testing employs Mocha, Chai, and Supertest for API endpoint testing, covering positive and negative test cases. Continuous testing is facilitated through GitHub Actions for CI/CD integration.



## Online Book Store - Project Report

### 10. Known Issues & Future Enhancements

Known Issues:

- UI may have alignment issues on smaller devices.
- The search functionality may not handle special characters correctly.
- Error messages could be more descriptive for API failures.

Future Enhancements:

- Payment gateway integration for seamless transactions.
- Wishlist feature for users to save books for later purchase.
- Integration with a book recommendation engine based on user preferences.
- Enhanced admin analytics dashboard with detailed sales reports.