

Objetivo:

Descubrir y utilizar herramientas de software que se ofrecen en Internet que permitan realizar actividades y trabajos académicos de forma organizada y profesional a lo largo de la vida escolar, tales como manejo de repositorios de almacenamiento y buscadores con funciones avanzadas.

Actividades:

- Crear un repositorio de almacenamiento en línea.
- Realizar búsquedas avanzadas de información especializada.

Actividad en Casa

Creación de cuenta en github.com

The screenshot shows the GitHub 'Join GitHub' page. The browser address bar displays 'GitHub, Inc. [US] | https://github.com'. The navigation bar includes links for 'Personal', 'Open source', 'Business', 'Explore', 'Pricing', 'Blog', 'Support', a search bar, and 'Sign in'/'Sign up' buttons. The main heading is 'Join GitHub' with the tagline 'The best way to design, build, and ship software.' Below this is a progress bar with three steps: 'Step 1: Set up a personal account' (active), 'Step 2: Choose your plan', and 'Step 3: Tailor your experience'.

Create your personal account

Username
[]
This will be your username — you can enter your organization's username next.

Email Address
[]
You will occasionally receive account related emails. We promise not to share your email with anyone.

Password
[]
Use at least one lowercase letter, one numeral, and seven characters.

You'll love GitHub

- Unlimited collaborators
- Unlimited public repositories
- ✓ Great communication
- ✓ Frictionless development
- ✓ Open source community

Create your personal account

Username
IrvingN1996 ✓
This will be your username — you can enter your organization's username next.

Email Address
irving_nie_are@hotmail.com ✓
You will occasionally receive account related emails. We promise not to share your email with anyone.

Password
..... ✓
Use at least one lowercase letter, one numeral, and seven characters.

By clicking on "Create an account" below, you are agreeing to the [Terms of Service](#) and the [Privacy Policy](#).

Create an account

Welcome to GitHub

You'll find endless opportunities to learn, code, and create, @IrvingN.

Completed Set up a personal account	Step 2: Choose your plan	Step 3: Tailor your experience
---	------------------------------------	--

How would you describe your level of programming experience?

- ☐ Totally new to programming ☒ Somewhat experienced ☐ Very experienced

What do you plan to use GitHub for? (check all that apply)

- ☒ School projects ☐ Project Management ☐ Development
☐ Design ☐ Research ☐ Other (please specify)

Which is closest to how you would describe yourself?

- ☐ I'm a professional ☐ I'm a hobbyist ☒ I'm a student
☐ Other (please specify)

What are you interested in?

Search GitHub

[Pull requests](#) [Issues](#) [Gist](#)

[+](#) [-](#) [🔍](#)

Learn Git and GitHub without any code!

Using the Hello World guide, you'll create a repository, start a branch, write comments, and open a pull request.

[Read the guide](#) [Start a project](#)

[Personal](#) [Open source](#) [Business](#) [Explore](#) [Pricing](#) [Blog](#) [Support](#)

Search GitHub

[Your dashboard](#)



Please verify your email address

Before you can contribute on GitHub, we need you to verify your email address. An email containing verification instructions was sent to **irving_nie_are@hotmail.com**.

Didn't get the email? [Resend verification email](#) or [change your email settings](#).

Creación del Repositorio

Search GitHub

[Pull requests](#) [Issues](#) [Gist](#)

[+](#) [-](#) [🔍](#)

Create a new repository

A repository contains all the files for your project, including the revision history.

Owner
 IrvingN

Repository name
practica1_fdp

Great repository names are short and memorable. Need inspiration? [How about cautious-octo-spoon.](#)

Description (optional)
Practica 1 de Fundamentos de Programación

☒ **Public**
Anyone can see this repository. You choose who can commit.

☐ **Private**
You choose who can see and commit to this repository.

☒ **Initialize this repository with a README**
This will let you immediately clone the repository to your computer. Skip this step if you're importing an existing repository.

Add .gitignore: **None**

Add a license: **None** ⓘ


[Create repository](#)

Creacion de Archivos en nuestro Repositorio

The screenshot shows the GitHub web interface for the repository 'IrvingN / practica1_fdp'. At the top, there's a search bar and navigation links for 'Pull requests', 'Issues', and 'Gist'. Below the repository name, there are buttons for 'Watch', 'Star', and 'Fork', each with a count of 0. A navigation bar includes 'Code', 'Issues', 'Pull requests', 'Projects', 'Wiki', 'Pulse', 'Graphs', and 'Settings'. The main content area shows the file 'practica1_fdp / Datos' with a text editor. The editor contains the text 'Nieblas Arellano Irving'. Below the editor is the 'Commit new file' dialog. It has a text input field with 'Laboratorio de Fundamentos de Programacion' and a larger text area with 'Guia para la Practica 1'. There are two radio buttons: 'Commit directly to the master branch.' (selected) and 'Create a new branch for this commit and start a pull request.' Below the dialog are 'Commit new file' and 'Cancel' buttons. The footer shows '© 2017 GitHub, Inc.' and various links like 'Terms', 'Privacy', 'Security', 'Status', 'Help', 'Contact GitHub', 'API', 'Training', 'Shop', 'Blog', and 'About'.

The screenshot shows the GitHub repository page for 'IrvingN / practica1_fdp'. The repository name is at the top, followed by 'Watch', 'Star', and 'Fork' buttons (all with 0 counts). The navigation bar includes 'Code', 'Issues', 'Pull requests', 'Projects', 'Wiki', 'Pulse', 'Graphs', and 'Settings'. Below the navigation bar, the repository name is repeated, followed by 'Edit' and 'Add topics' buttons. The repository statistics show '2 commits', '1 branch', '0 releases', and '1 contributor'. There are buttons for 'Branch: master', 'New pull request', 'Create new file', 'Upload files', 'Find file', and 'Clone or download'. The commit history table shows three commits: 'IrvingN committed on GitHub Laboratorio de Fundamentos de Programacion' (7 minutes ago), 'Datos Laboratorio de Fundamentos de Programacion' (7 minutes ago), and 'README.md Initial commit' (14 minutes ago). Below the commit history is the README file, which has the title 'practica1_fdp' and the content 'Practica 1 de Fundamentos de Programación'.


Subiendo dos imágenes



Drag additional files here to add them to your repository
Or choose your files

Unam.jpg

Facultad de Ingenieria.jpg



Commit changes

Escudo de la UNAM y Facultad de Ingenieria


Add an optional extended description...

☐ Commit directly to the `master` branch.

☐ Create a new branch for this commit and start a pull request. [Learn more about pull requests.](#)

Commit changes

Cancel

 This repository Search

Pull requests Issues Gist

IrvingN / practica1_fdp

Watch 0

Star 0

Fork 0

Code

Issues 0

Pull requests 0

Projects 0

Wiki

Pulse

Graphs

Settings

Practica 1 de Fundamentos de Programación

New Add topics

3 commits

1 branch

0 releases

1 contributor

Branch: master

New pull request

Create new file

Upload files

Find file

Clone or download

IrvingN committed on GitHub

Escudo de la UNAM y Facultad de Ingenieria

Latest commit fc9efcd just now

Datos

Facultad de Ingenieria.jpg

README.md

Unam.jpg

Laboratorio de Fundamentos de Programacion

Escudo de la UNAM y Facultad de Ingenieria

Initial commit

Escudo de la UNAM y Facultad de Ingenieria

11 minutes ago

just now


18 minutes ago

just now

README.md

practica1_fdp

Modificando un Archivo

 This repository Search

Pull requests Issues Gist

IrvingN / practica1_fdp

Watch 0

Star 0

Fork 0

Code

Issues 0

Pull requests 0

Projects 0

Wiki

Pulse

Graphs

Settings

practica1_fdp

Datos

or cancel

Edit file


Preview changes

Spaces 2 No wrap

1 Nieblas Arellano Irving

2 312044026

3 irving_nie_are@hotmail.com




Commit changes

Modificacion de Datos


Se agrego la linea 2 y 3 con numero de cuenta y correo respectivamente

☒ Commit directly to the `master` branch.
☐ Create a new branch for this commit and start a pull request. [Learn more about pull requests.](#)

Commit changes
Cancel


This repository
Search

Pull requests
Issues
Gist

+ -



IrvingN / practica1_fdp

Watch 0
Star 0
Fork 0

Code
Issues 0
Pull requests 0
Projects 0
Wiki
Pulse
Graphs
Settings

Branch: master
practica1_fdp / Datos

Find file
Copy path


IrvingN

Modificacion de Datos
1df82e7 just now

1 contributor

4 lines (3 sloc)
62 Bytes

Raw
Blame
History

```

1 Nieblas Arellano Irving
2 312044026
3 irving_nie_are@hotmail.com


```

© 2017 GitHub, Inc.
Terms
Privacy
Security
Status
Help




Contact GitHub
API
Training
Shop
Blog
About

Revisando la Historia de nuestro Repositorio


This repository
Search

Pull requests
Issues
Gist

+ -


IrvingN / practica1_fdp

Watch 0
Star 0
Fork 0

Code
Issues 0
Pull requests 0
Projects 0
Wiki
Pulse
Graphs
Settings

Practica 1 de Fundamentos de Programación


Edit

New
Add topics

4 commits
1 branch
0 releases
1 contributor

Branch: master
New pull request

Create new file
Upload files
Find file
Clone or download


IrvingN

committed on GitHub
Modificacion de Datos
Latest commit 1df82e7 3 minutes ago

Datos	Modificacion de Datos	3 minutes ago
Facultad de Ingenieria.jpg	Escudo de la UNAM y Facultad de Ingenieria	9 minutes ago
README.md	Initial commit	27 minutes ago
Unam.jpg	Escudo de la UNAM y Facultad de Ingenieria	9 minutes ago