

Price-list



Terms & Conditions

PLEASE NOTE:

All Prices subject to change without notice.

This price list supersedes all other published pricelists.

Pictures featured are indicative of design and option only.

Deliveries may incur additional charges.

Ordering

Chair Solutions requires an official, written Purchase Order from your company (must contain contact details, ABN number and GST component). To ensure that you receive the correct product your Purchase order must feature correct Product codes and descriptions from the Chair Solutions Price List. It is the clients responsibility to ensure that inclusions or exclusions are stated clearly. i.e. If you are going to provide fabric, special options etc. It is the clients responsibility to ensure that all information contained in their Purchase Order is correct and accurate. This includes, but is not limited to, fabric ranges and colours, Product Codes, add-on options, delivery address and contact names. If you have been quoted a price your Purchase Order MUST contain the relevant Quote Reference Number. When processing orders Chair Solutions will check your Purchase Order details against the relevant Price List or the provided Quote Number. Any Purchase Order with a discrepancy will not be entered into the Order/Production system. The Purchase Order will be returned and the order will not be processed until a corrected/amended order has been received. This may result in an extended lead time for your order, but will ensure that the correct product is manufactured with a correct invoicing procedure employed.

Changes/Alterations to Existing Orders

Chair solutions must be advised IN WRITING, via an AMENDED Purchase Order of any changes to an existing order. Faxes and emails to your Chair Solutions office are the only acceptable methods. We will not alter any details in our system until we receive written authority and an amended order. It is the clients responsibility to ensure that this procedure is followed. Chair Solutions reserves the right to reject amendments when the item has passed the fabric acquisition/ upholstery process.

Warranty & Service

Chair Solutions Pty Ltd warrants all chairs for the stated period, under standard 40 hours per week usage (unless stated in writing, from the date of manufacture, to be free from defects in materials and workmanship. Chair Solutions retains the right to repair or replace at its own discretion. Warranty includes parts and labour. This warranty applies to the original purchaser only, proof of purchase is required. All products are warranted for a period of five (5) years or as otherwise specified

Warranty terms do not cover:

- General wear and tear associated with everyday use
- Damage, abuse, misuse, or abnormal use
- Products which have been modified
- Excessive load above the specified weight
- Transportation Charges and Damages
- Fabric is covered under the fabric manufacturers warranty

Warranty Requests

Please ensure that all warranty repairs are requested in writing and include:

- Original Purchase order number for the product
- Type of chair
- Nature of the problem
- Contact name and number of the location of the chair.

We will contact your client to ascertain the nature of the fault and determine a date to retrieve it (usually 2-3 business days from the receipt of the request). Clients will be notified of the outcome and intended course of actions.

Please note:

We will now be advising your client that they may be charged a fee if the issue is not covered under warranty. In these cases we will contact you regarding repair and delivery charges. We will require a Purchase Order to cover the costs before returning the goods to your client.

Credit Request/Returns

If products reach you in damaged condition or not as supplied as per your Purchase Order you must notify Chair Solutions within 24 hours of the receipt of goods. If the chair is damaged and we can replace or repair the item, please follow the Warranty procedure.

Please ensure that all Credit Requests/Returns are advised in wiring to your local Chair Solutions office and include:

- Original Purchase order number for the product
- Type of chair
- Reason for return
- Location of the chair

You will be contacted within 24 hours and advised of the collection date. Please have the goods with then Purchase Order attached ready for collection. We will also supply details for pick up and return.

All transactions subject to Chair Solutions Terms, Conditions and Dealer Procedures.

Terms & Conditions

Please note:

NO PRODUCT WILL BE COLLECTED OR ACCEPTED BACK FOR A CREDIT UNLESS THERE IS ACCOMPANYING PAPERWORK WITH PURCHASE ORDER NUMBER.

The client is responsible for attaching the Purchase Order number and having the product available for collection at the agreed time. We will have the chair collected for return to our factory within 48 hours (courier timetable permitting). Credits will only be issued once a chair has returned back to the factory to be assessed.

Quotes

Quote requests must be in WRITING. Items that are P.O.A on your price list will need to be quoted. Please forward your quote request to your local Chair Solutions Office via fax or email.

Please note that any item requiring an unlisted fabric range must also be requested. Chair Solutions staff will provide you with the relevant fabric category or a quote. Your official Chair Solutions quote will be in writing and contain a Quote Reference Number. Any resulting order MUST contain this reference number to be valid and to avoid any delays with processing. Quotes are valid for 90 days from the date of issue with the possibility of extension on request.

All transactions subject to Chair Solutions Terms, Conditions and Dealer Procedures.

TASK

5	Alpha-Logic
6	Alpha Stool
7	Apollo
8	Atlas
9	Bodyline
10	Cicero
12	CS Work-Mesh
13	CS-Xpress
14	Controller
15	Delta
18	Domino
19	Ergoflip
20	Ergomax
21	Ergopedic
22	Gemina
23	GM
24	Kinetic 360°
25	Lab Stools
26	Leaf
27	Leo
28	Orthopod
29	Ovidio
30	Perching Stool
31	Rexa Range
34	Riteline
36	Selfie
37	Team Air
38	Team Sync
39	Task Options
42	Ascend
44	Tipper Table
44	Table Legs
44	Table Tops

VISITOR

47	Aurora
49	CS One
50	CS 02
51	Design
52	Dora
53	Flite Beam
54	Gemina
55	Jubel
56	Venice Round
57	Venice Linea
58	Venice Beam
59	Venice Bariatric

SOFT

61	Annette
61	Nora
62	Brek
63	Chi
63	Chill
64	Countess
64	Daisy
64	Iris
65	Drop
65	Evie-Flex
66	Flow
67	Foam BeanBags
68	Highway
68	Malibu
69	Koo
69	Koosh
70	Lulu
70	Marcela
71	Megan
71	Paris
72	Quiet
72	Quiet Round
73	Quiet 75
74	Zelig Modular System

Ottomans

75	Box
76	Bunya
76	Clover
77	Honeycomb
77	Pie & Pac
78	Pebble
78	Python/Cut Snake
79	Round
79	Robot
80	Triangle
80	Wave
81	Soft Seating Option
82	Components

Alpha-Logic



USER Up to 120kg
MECH. 2 or 3 lever
BACK Manual Back,
MB 440W x 400H, **HB** 450W x 490H
SEAT 480W x 450D, 420 to 530 seat H
CERT. AFRDI Level 6
FABRIC Made to order in any fabric,
 leather, or vinyl.
DISPATCH 5 to 10 working days *



Name	Back Type	Seat Mech.	Code	Fabric Req.	White Price	C1 (\$13)	C2 (\$17)	C3 (\$20)	C4 (\$25)	C5 (\$35)	C6 (\$39)	C7 (\$43)	C8 (\$50)	C9 (\$61)
Alpha Logic	MB	2 Lever	AL2M	0.8	\$116	\$126	\$130	\$132	\$136	\$144	\$147	\$150	\$156	\$165
Alpha Logic	MB	3 Lever	AL3M	0.8	\$126	\$136	\$140	\$142	\$146	\$154	\$157	\$160	\$166	\$175
Alpha Logic	HB	2 Lever	AL2H	0.9	\$121	\$133	\$136	\$139	\$144	\$153	\$156	\$160	\$166	\$176
Alpha Logic	HB	3 Lever	AL3H	0.9	\$131	\$143	\$146	\$149	\$154	\$163	\$166	\$170	\$176	\$186
Alpha Logic Drafter	MB	2 Lever	AL2MDRF	\$179	\$179	\$189	\$193	\$195	\$199	\$207	\$210	\$213	\$219	\$228



Add Arms

Adjustable Black Arm (set) - \$53
 Slope Adjustable arm- Black or White(Set) - \$47

Adjustable Multidirectional Alloy Arms (set) - \$74
 Adjustable Multidirectional Black Arms (set) - \$63

Alpha Stool



USER	Up to 120kg
MECH.	Height adjust
FABRIC	Made to order in any fabric, leather, or vinyl
DISPATCH	5 to 10 working days *

Name	Code	Fabric Req.	White Price	C1 (\$13)	C2 (\$17)	C3 (\$20)	C4 (\$25)	C5 (\$35)	C6 (\$39)	C7 (\$43)	C8 (\$50)	C9 (\$61)
Alpha Stool	ALSTL01	0.6	\$113	\$121	\$123	\$125	\$128	\$134	\$136	\$139	\$143	\$150
Alpha Stool Drafter	ALSTL02	0.6	\$178	\$186	\$188	\$190	\$193	\$199	\$201	\$204	\$208	\$215

Apollo



USER Up to 135kg
MECH. 2 or 3 lever
BACK Ratchet, **MB** 440W x 390H, **HB** 460W x 545
SEAT 490W x 465D, 420 to 530 seat H
CERT. AFRDI Level 6, GECA
FABRIC Made to order in any fabric, leather, or vinyl.
DISPATCH 5 to 10 working days *

Executive

USER Up to 135kg
MECH. Sync with in-built seat slide
BACK Ratchet, **MB** 440W x 390H, **HB** 460W x 545
SEAT 490W x 465D, 420 to 530 seat H
CERT. AFRDI Level 6, GECA
FABRIC Made to order in any fabric, leather, or vinyl.
DISPATCH 5 to 10 working days *



Name	Back Type	Seat Mech.	Code	Fabric Req.	White Price	C1 (\$13)	C2 (\$17)	C3 (\$20)	C4 (\$25)	C5 (\$35)	C6 (\$39)	C7 (\$43)	C8 (\$50)	C9 (\$61)
Apollo Task	MB	3 Lever HD	APLTAMB	0.8	\$227	\$237	\$241	\$243	\$247	\$255	\$258	\$261	\$267	\$276
Apollo Task	HB	3 Lever HD	APLTAHB	0.8	\$238	\$248	\$252	\$254	\$258	\$266	\$269	\$272	\$278	\$287
Apollo Task, Drafter	MB	3 Lever HD	APLTAMBDRF	0.8	\$292	\$302	\$306	\$308	\$312	\$320	\$323	\$326	\$332	\$341
Apollo Executive	MB	Sync T781	APLSAMB	0.8	\$272	\$282	\$286	\$288	\$292	\$300	\$303	\$306	\$312	\$321
Apollo Executive	HB	Sync T781	APLSAHB	0.8	\$284	\$294	\$298	\$300	\$304	\$312	\$315	\$318	\$324	\$333



Add Arms

Adjustable Black Arm (set) - \$53
 Slope Adjustable arm- Black or White(Set) - \$47

Adjustable Multidirectional Alloy Arms (set) - \$74
 Adjustable Multidirectional Black Arms (set) - \$63

Atlas



Atlas 135

USER	Up to 135kg
MECH.	3-lever, heavy-duty
BACK	Manual Back, 440W x 440H,
SEAT	490W x 465D, 420 to 530 seat H
FABRIC	Made to order in any fabric, leather, or vinyl.
DISPATCH	5 to 10 working days *

Atlas 160

USER	Up to 160kg
MECH.	3-lever, extra heavy-duty
BACK	Manual Back, 440W x 530H,
SEAT	520W x 490D, 420 to 530 seat H
CERT.	AFRDI Rated Load 160kg Multi-Shift
FABRIC	Made to order in any fabric, leather, or vinyl.
DISPATCH	5 to 10 working days *



Name	Max User	Back Type	Seat Mech.	Code	Fabric Req.	White Price	C1 (\$13)	C2 (\$17)	C3 (\$20)	C4 (\$25)	C5 (\$35)	C6 (\$39)	C7 (\$43)	C8 (\$50)	C9 (\$61)
Atlas 160	160kg	HB	3 Lever XHD	AT160M3	0.8	\$242	\$252	\$256	\$258	\$262	\$270	\$273	\$276	\$282	\$291
Atlas 135	135kg	MB	3 Lever HD	AT135M3	0.8	\$175	\$185	\$189	\$191	\$195	\$203	\$206	\$209	\$215	\$224



Add Arms

Adjustable Black Arm (set) - \$53
Slope Adjustable arm- Black or White(Set) - \$47

Adjustable Multidirectional Alloy Arms (set) - \$74
Adjustable Multidirectional Black Arms (set) - \$63

Bodyline



ANY FABRIC



10 YEAR WARRANTY



120 KG MAX USER



ANTI-BACTERIAL



FIRE RETARDANT



Bodyline and Bodyline Duo

USER	Up to 120kg
MECH.	3-lever
BACK	MB 420W x 480H, HB 450W x 520H
SEAT	490W x 465D, 450 - 520 Height Adjustable
CERT.	AFRDI Level 6
FABRIC	Made to order in any fabric, leather, or vinyl.
DISPATCH	5 to 10 working days *

Bodyline Plus

USER	Up to 135kg
MECH.	3-lever Heavy Duty
BACK	MB 420W x 480H, HB 450W x 520H
SEAT	520W x 490D, 450 - 520 Height Adjustable
CERT.	AFRDI Level 6
FABRIC	Made to order in any fabric, leather, or vinyl.
DISPATCH	5 to 10 working days *

Name	Back Type	Seat Mech.	Code	Code	Fabric Req.	White Price	C1 (\$13)	C2 (\$17)	C3 (\$20)	C4 (\$25)	C5 (\$35)	C6 (\$39)	C7 (\$43)	C8 (\$50)	C9 (\$61)
Bodyline	MB	3 Lever	Standard Seat	BDYM3	1.3	\$232	\$249	\$254	\$258	\$265	\$278	\$283	\$288	\$297	\$311
Bodyline	HB	3 Lever	Standard Seat	BDYH3	1.4	\$244	\$262	\$267	\$272	\$279	\$293	\$298	\$304	\$314	\$329



Add Arms

Adjustable Black Arm (set) - \$53
Slope Adjustable arm- Black or White(Set) - \$47

Adjustable Multidirectional Alloy Arms (set) - \$74
Adjustable Multidirectional Black Arms (set) - \$63

Bodyline Plus

Bodyline Plus	MB	3 Lever HD	Large Seat	BDPM3	1.3	\$255	\$272	\$277	\$281	\$288	\$301	\$306	\$311	\$320	\$334
Bodyline Plus	MB	Sync	Large Seat	BDPMS	1.3	\$303	\$320	\$326	\$329	\$336	\$349	\$354	\$359	\$368	\$383
Bodyline Plus	HB	3 Lever HD	Large Seat	BDPH3	1.4	\$267	\$285	\$291	\$295	\$302	\$316	\$321	\$327	\$337	\$352
Bodyline Plus	HB	Sync	Large Seat	BDPHS	1.4	\$315	\$333	\$339	\$343	\$350	\$364	\$370	\$375	\$385	\$400



Add Arms

Adjustable Black Arm (set) - \$53
Slope Adjustable arm- Black or White(Set) - \$47

Adjustable Multidirectional Alloy Arms (set) - \$74
Adjustable Multidirectional Black Arms (set) - \$63

Bodyline Duo

Bodyline Duo	MB	3 Lever HD	Large Seat	BPDM3	1.3	\$296	\$313	\$318	\$322	\$329	\$342	\$347	\$352	\$361	\$375
Bodyline Duo	HB	3 Lever HD	Large Seat	BPDH3	1.4	\$308	\$326	\$331	\$336	\$343	\$357	\$362	\$368	\$378	\$393



Add Arms

Adjustable Black Arm (set) - \$53
Slope Adjustable arm- Black or White(Set) - \$47

Adjustable Multidirectional Alloy Arms (set) - \$74
Adjustable Multidirectional Black Arms (set) - \$63

Cicero



USER	Up to 135kg
MECH.	Integrated Tilt
BACK	Fixed, 550W x HB - 535H, MB - 400H,
SEAT	525W x 565D, 450 to 575 Seat H
CERT.	BIFMA
FABRIC	Made to order in any fabric, leather, or vinyl
DISPATCH	5 to 10 working days *



ANY FABRIC



10 YEAR WARRANTY



135 KG MAX USER



ANTI-BACTERIAL



FIRE RETARDANT

BIFMA

Shell Colour



WHITE



BLACK

Cicero 5 Star PP

Name	Description	Code	Fabric Req.	White Price	C1 (\$13)	C2 (\$17)	C3 (\$20)	C4 (\$25)	C5 (\$35)	C6 (\$39)	C7 (\$43)	C8 (\$50)	C9 (\$61)
Cicero 5 Star PP	Cicero Task- Black Mesh Medium Back with Black Hi Arch 5 star base on 60mm castors	CIC5STMBBLK	0.8	\$320	\$330	\$334	\$336	\$340	\$348	\$351	\$354	\$360	\$369
Cicero 5 Star PP	Cicero Task- Black Mesh Medium Back with Black Hi Arch 5 star base on 60mm castors with arms	CIC5STMBBLKA	0.8	\$373	\$383	\$387	\$389	\$393	\$401	\$404	\$407	\$413	\$403
Cicero 5 Star PP	Cicero Task- White Mesh Medium Back with White Hi Arch 5 star base on 60mm castors	CIC5STMBWHT	0.8	\$354	\$364	\$368	\$370	\$374	\$382	\$385	\$388	\$394	\$422
Cicero 5 Star PP	Cicero Task- White Mesh Medium Back with White Hi Arch 5 star base on 60mm castors with arms	CIC5STMBWHTA	0.8	\$407	\$417	\$421	\$423	\$427	\$435	\$438	\$441	\$447	\$456
Cicero 5 Star PP	Cicero Task- Black Mesh High Back with Black Hi Arch 5 star base on 60mm castors	CIC5STHBBLK	0.8	\$332	\$342	\$346	\$348	\$352	\$360	\$363	\$366	\$372	\$381
Cicero 5 Star PP	Cicero Task- Black Mesh High Back with Black Hi Arch 5 star base on 60mm castors with Arms	CIC5STHBBLKA	0.8	\$383	\$393	\$397	\$399	\$403	\$411	\$414	\$417	\$423	\$415
Cicero 5 Star PP	Cicero Task- White Mesh High Back with White Hi Arch 5 star base on 60mm castors	CIC5STHBWHT	0.8	\$366	\$376	\$380	\$382	\$386	\$394	\$397	\$400	\$406	\$432
Cicero 5 Star PP	Cicero Task- White Mesh High Back with White Hi Arch 5 star base on 60mm castors with Arms	CIC5STHBWHTA	0.8	\$418	\$428	\$432	\$434	\$438	\$446	\$449	\$452	\$458	\$467

Cicero continued on the next page

Cicero *Continued*



USER	Up to 135kg
MECH.	Integrated Tilt
BACK	Fixed, 550W x HB - 535H, MB - 400H,
SEAT	525W x 565D, 450 to 575 Seat H
CERT.	BIFMA
FABRIC	Made to order in any fabric, leather, or vinyl
DISPATCH	5 to 10 working days *



ANY FABRIC



10 YEAR WARRANTY



135 KG MAX USER




ANTI-BACTERIAL



FIRE RETARDANT

BIFMA

Shell Colour



WHITE

BLACK

Cicero Swiss

Name	Description	Code	Fabric Req.	White Price	C1 (\$13)	C2 (\$17)	C3 (\$20)	C4 (\$25)	C5 (\$35)	C6 (\$39)	C7 (\$43)	C8 (\$50)	C9 (\$61)
Cicero Swiss black castors	Cicero Medium back- black on Swiss black base on castors (no arms)	CIC4CBMBBLK	0.8	\$374	\$384	\$388	\$390	\$394	\$402	\$405	\$408	\$414	\$423
Cicero Swiss white castors	Cicero Medium back- white on Swiss white base on castors (no arms)	CIC4CWMBWHT	0.8	\$408	\$418	\$422	\$424	\$428	\$436	\$439	\$442	\$448	\$457
Cicero Swiss black castors, Arms	Cicero Medium back- black on Swiss black base on castors with arms	CIC4CBMBBLKA	0.8	\$427	\$437	\$441	\$443	\$447	\$455	\$458	\$461	\$467	\$476
Cicero Swiss white castors, Arms	Cicero Medium back- white on Swiss white base on castors with arms	CIC4CWMBWHTA	0.8	\$461	\$471	\$475	\$477	\$481	\$489	\$492	\$495	\$501	\$510
Cicero Swiss black castors	Cicero High back- black on Swiss black base on castors (no arms)	CIC4CBHBBLK	0.8	\$386	\$396	\$400	\$402	\$406	\$414	\$417	\$420	\$426	\$435
Cicero Swiss white castors	Cicero High back- white on Swiss white base on castors (no arms)	CIC4CWHBWHT	0.8	\$420	\$430	\$434	\$436	\$440	\$448	\$451	\$454	\$460	\$469
Cicero Swiss black castors, Arms	Cicero High back- black on Swiss black base on castors with arms	CIC4CBHBBLKA	0.8	\$438	\$448	\$452	\$454	\$458	\$466	\$469	\$472	\$478	\$487
Cicero Swiss white castors, Arms	Cicero High back- white on Swiss white base on castors with arms	CIC4CWHBWHTA	0.8	\$473	\$483	\$487	\$489	\$493	\$501	\$504	\$507	\$513	\$522

CS Work-Mesh New



USER	Up to 120kg
MECH.	Syncro
BACK	460W x 520H
SEAT	460W x 460D, 440-550 Seat H.
FABRIC	Black Fabric
DISPATCH	5 to 10 working days



Name	QTY	Code	White Price
CS Work-Mesh Pallet	20 on a pallet	WRKPLT	\$163
CS Work-Mesh Boxed	1x Boxed	WRKBOX	\$179
CS Work-Mesh Fully Assembled	1x Assembled	WRKASM	\$189

CS-Xpress



Name	Delivery	Description	Code	White Price
Alpha	Next day Delivery (Same day dispatch)	Xpress Alpha Logic 3lv High Back in Black fabric Boxed	XPRSAL3H	\$131
CS-One	Next day Delivery (Same day dispatch)	Xpress CS One Sled black PP (2 per Box)	XPRSONESB2	\$144
CS Work-Mesh	Next day Delivery (Same day dispatch)	Xpress CS Work Mesh- Black fabric- Self Assembly	XPRSWRKBOX	\$189
Team Sync	Next day Delivery (Same day dispatch)	Xpress Team Sync in Black Fabric Boxed	XPRSTS	\$190
Team Air	Next day Delivery (Same day dispatch)	Xpress Team Air 3 lever 135kg in Black Fabric Boxed	XPRSTMA3LV	\$225
Atlas	Next day Delivery (Same day dispatch)	Xpress Atlas 160 3lv in Black Fabric Boxed	XPRSAT160M3	\$242
Leaf	Next day Delivery (Same day dispatch)	Xpress Leaf chair with arms- Black- Self Assembly	XPRSLFTSKBLKAD	\$324
Daisy	Next day Delivery (Same day dispatch)	Xpress Daisy Visitor Chair - 4 Star Alloy base - Upholstered in Charcoal Fabric	XPRSDAISY	\$402
Iris	Next day Delivery (Same day dispatch)	Xpress Iris Visitor Chair - Sled Stainless Steel base - Upholstered in Charcoal Fabric	XPRSIRIS	\$444
Countess	Next day Delivery (Same day dispatch)	Xpress Countess Lounge chair- Charcoal grey- self assembly	XPRSCOUNTESS	\$678
Desk Top	Next day Delivery (Same day dispatch)	Xpress desk top 1800 x 750 in white	XPRSTOPDSK1800	\$105

Controller



USER	Up to 200kg
MECH.	Extra-heavy-duty
BACK	Ratchet, 500W x 710H,
SEAT	570W x 530D, 420 to 520 seat H
FABRIC	Made to order in any fabric, leather, or vinyl.
DISPATCH	5 to 10 working days *



Name	Code	Fabric Req.	White Price	C1 (\$13)	C2 (\$17)	C3 (\$20)	C4 (\$25)	C5 (\$35)	C6 (\$39)	C7 (\$43)	C8 (\$50)	C9 (\$61)
Controller	CONT001	2	\$508	\$534	\$542	\$548	\$558	\$578	\$586	\$594	\$608	\$630



Add Arms

Adjustable Multidirectional Alloy Arms (set) - \$74
Adjustable Multidirectional Black Arms (set) - \$63

Delta



USER	Up to 120kg Delta Plus Up to 135kg
MECH.	2 or 3 lever
BACK	Manual or Ratchet, MB 410W x 410H or HB 450W x 500H, or XHB 490W x 590H
SEAT	490W x 465D, 420 to 530 seat H
CERT.	AFRDI Level 6, GECA
FABRIC	Made to order in any fabric, leather, or vinyl.
DISPATCH	5 to 10 working days *



Delta Manual

Name	Back Type	Seat Size	Seat Mech.	Code	Fabric Req.	White Price	C1 (\$13)	C2 (\$17)	C3 (\$20)	C4 (\$25)	C5 (\$35)	C6 (\$39)	C7 (\$43)	C8 (\$50)	C9 (\$61)
Delta Manual	MB	Standard Seat	3 Lever	DLTMM3	0.8	\$157	\$166	\$170	\$172	\$176	\$184	\$187	\$190	\$196	\$205
Delta Manual	HB	Standard Seat	3 Lever	DLTMH3	0.9	\$167	\$179	\$182	\$185	\$190	\$199	\$202	\$206	\$212	\$222
Delta Manual, Drafter	MB	Standard Seat	2 Lever	DLTMM2T	0.8	\$209	\$219	\$223	\$225	\$229	\$237	\$240	\$243	\$249	\$258
Delta Manual, Drafter	MB	Standard Seat	3 Lever	DLTMM3T	0.8	\$219	\$229	\$233	\$235	\$239	\$247	\$250	\$253	\$259	\$268



Add Arms

Adjustable Black Arm (set) - \$53
Slope Adjustable arm- Black or White(Set) - \$47

Adjustable Multidirectional Alloy Arms (set) - \$74
Adjustable Multidirectional Black Arms (set) - \$63

Delta Ratchet

Name	Back Type	Seat Size	Seat Mech.	Code	Fabric Req.	White Price	C1 (\$13)	C2 (\$17)	C3 (\$20)	C4 (\$25)	C5 (\$35)	C6 (\$39)	C7 (\$43)	C8 (\$50)	C9 (\$61)
Delta Ratchet	MB	Standard Seat	3 Lever	DLTRM3	0.8	\$168	\$177	\$181	\$183	\$187	\$195	\$198	\$201	\$207	\$216
Delta Ratchet	HB	Standard Seat	3 Lever	DLTRH3	0.9	\$178	\$190	\$193	\$196	\$201	\$210	\$213	\$217	\$223	\$233
Delta Ratchet, Drafter	MB	Standard Seat	2 Lever	DLTRM2T	0.8	\$220	\$230	\$234	\$236	\$240	\$248	\$251	\$254	\$260	\$269
Delta Ratchet, Drafter	MB	Standard Seat	3 Lever	DLTRM3T	0.8	\$230	\$240	\$244	\$246	\$250	\$258	\$261	\$264	\$270	\$279



Add Arms

Adjustable Black Arm (set) - \$53
Slope Adjustable arm- Black or White(Set) - \$47

Adjustable Multidirectional Alloy Arms (set) - \$74
Adjustable Multidirectional Black Arms (set) - \$63

Delta continued on the next page

Delta Plus



USER	Up to 120kg Delta Plus Up to 135kg
MECH.	2 or 3 lever
BACK	Manual or Ratchet, MB 410W x 410H or HB 450W x 500H, or XHB 490W x 590H
SEAT	490W x 465D, 420 to 530 seat H, Optional Seat sizes page 15
CERT.	AFRDI Level 6, GECA
FABRIC	Made to order in any fabric, leather, or vinyl.
DISPATCH	5 to 10 working days *



Delta Plus Mid-Back

Name	Back Type	Back Size	Seat Size	Seat Mech.	Code	Fabric Req.	White Price	C1 (\$13)	C2 (\$17)	C3 (\$20)	C4 (\$25)	C5 (\$35)	C6 (\$39)	C7 (\$43)	C8 (\$50)	C9 (\$61)
Delta Plus	Manual	MB	Large Seat	3 Lever HD	DPM3	0.8	\$189	\$199	\$203	\$205	\$209	\$217	\$220	\$223	\$229	\$238
Delta Plus	Ratchet	MB	Large Seat	3 Lever HD	DPR3	0.8	\$199	\$209	\$213	\$215	\$219	\$227	\$230	\$233	\$239	\$248



Add Arms

Adjustable Black Arm (set) - \$53
Slope Adjustable arm- Black or White(Set) - \$47

Adjustable Multidirectional Alloy Arms (set) - \$74
Adjustable Multidirectional Black Arms (set) - \$63

Delta Plus High-Back

Name	Back Type	Back Size	Seat Size	Seat Mech.	Code	Fabric Req.	White Price	C1 (\$13)	C2 (\$17)	C3 (\$20)	C4 (\$25)	C5 (\$35)	C6 (\$39)	C7 (\$43)	C8 (\$50)	C9 (\$61)
Delta Plus	Manual	HB	Large Seat	3 Lever HD	DPMH3	0.9	\$199	\$211	\$214	\$217	\$222	\$231	\$234	\$238	\$244	\$254
Delta Plus	Ratchet	HB	Large Seat	3 Lever HD	DPRH3	0.9	\$210	\$222	\$225	\$228	\$233	\$242	\$245	\$249	\$255	\$265



Add Arms

Adjustable Black Arm (set) - \$53
Slope Adjustable arm- Black or White(Set) - \$47

Adjustable Multidirectional Alloy Arms (set) - \$74
Adjustable Multidirectional Black Arms (set) - \$63

Delta continued on the next page

Delta Plus *Continued*



USER	Up to 120kg Delta Plus Up to 135kg
MECH.	2 or 3 lever
BACK	Manual or Ratchet, MB 410W x 410H or HB 450W x 500H, or XHB 490W x 590H
SEAT	490W x 465D, 420 to 530 seat H, Optional Seat sizes page 15
CERT.	AFRDI Level 6, GECA
FABRIC	Made to order in any fabric, leather, or vinyl.
DISPATCH	5 to 10 working days *



Delta Plus Extra High-Back

Name	Back Type	Back Size	Seat Size	Seat Mech.	Code	Fabric Req.	White Price	C1 (\$13)	C2 (\$17)	C3 (\$20)	C4 (\$25)	C5 (\$35)	C6 (\$39)	C7 (\$43)	C8 (\$50)	C9 (\$61)
Delta Plus	Manual	XHB	Large Seat	3 Lever HD	DPMXH3	1	\$216	\$229	\$233	\$236	\$241	\$251	\$255	\$259	\$266	\$277
Delta Plus	Ratchet	XHB	Large Seat	3 Lever HD	DPRXH3	1	\$226	\$239	\$243	\$246	\$251	\$261	\$265	\$269	\$276	\$287



Add Arms

Adjustable Black Arm (set) - \$53
Slope Adjustable arm- Black or White(Set) - \$47

Adjustable Multidirectional Alloy Arms (set) - \$74
Adjustable Multidirectional Black Arms (set) - \$63



Delta Comfort-Duo

Name	Back Type & Size	Seat Size	Code	Fabric Req.	White Price	C1 (\$13)	C2 (\$17)	C3 (\$20)	C4 (\$25)	C5 (\$35)	C6 (\$39)	C7 (\$43)	C8 (\$50)	C9 (\$61)
Delta Duo	MB	Standard Comfortduo	DPDM3	0.9	\$260	\$272	\$276	\$278	\$283	\$292	\$296	\$299	\$305	\$315
Delta Duo	MB	Large Comfortduo	DPDM3LGST	1	\$295	\$295	\$299	\$302	\$307	\$317	\$321	\$325	\$332	\$343
Delta Duo	HB	Standard Comfortduo	DPDH3	1	\$271	\$284	\$288	\$291	\$296	\$306	\$310	\$314	\$321	\$332
Delta Duo	HB	Large Comfortduo	DPDH3LGST	1.1	\$293	\$307	\$312	\$315	\$320	\$331	\$336	\$340	\$348	\$360
Delta Duo, Drafter	MB	Standard Comfortduo	DPDM3T	0.9	\$327	\$338	\$342	\$345	\$349	\$358	\$362	\$365	\$372	\$381
Delta Duo, Drafter	MB	Large Comfortduo	DPDM3LGSTDRF	1	\$349	\$362	\$366	\$369	\$374	\$384	\$388	\$392	\$399	\$410



Add Arms

Adjustable Black Arm (set) - \$53
Slope Adjustable arm- Black or White(Set) - \$47

Adjustable Multidirectional Alloy Arms (set) - \$74
Adjustable Multidirectional Black Arms (set) - \$63

Domino



USER	Up to 135kg
MECH.	Sync, with seat slide
BACK	Adjustable Lumbar, 490W x 500H,
SEAT	500W x 460D, 420 to 530 seat H
CERT.	AFRDI Rated Load 135kg Single-Shift, GECA
FABRIC	Made to order in any fabric, leather, or vinyl.
DISPATCH	5 to 10 working days *



Name	Starbase	Code	Fabric Req.	White Price	C1 (\$13)	C2 (\$17)	C3 (\$20)	C4 (\$25)	C5 (\$35)	C6 (\$39)	C7 (\$43)	C8 (\$50)	C9 (\$61)
Domino Task	Black 5 Star PP Hi Arch	DOM2TskUph	0.7	\$335	\$344	\$347	\$349	\$353	\$360	\$362	\$365	\$370	\$378
Domino Executive	5 Star Alloy Hi Arch	DOM2Uph	0.7	\$367	\$376	\$379	\$381	\$385	\$392	\$394	\$397	\$402	\$410



Add Arms

Adjustable Multidirectional Alloy Arms (set) - \$74
Adjustable Multidirectional Black Arms (set) - \$63

Ergoflip



Ergoflip Task

USER	Up to 120kg
MECH.	3 lever
BACK	450W x 500H
SEAT	590W x 570D, 420 to 550 seat H
DISPATCH	5 to 10 working days *

Ergoflip Stool

USER	Up to 120kg
MECH.	3 lever
SEAT	590W x 570D, 420 to 550 seat H
DISPATCH	5 to 10 working days *



Name		Seat Mech.	Code	White Price	C1 (\$13)	C2 (\$17)	C3 (\$20)	C4 (\$25)	C5 (\$35)	C6 (\$39)	C7 (\$43)	C8 (\$50)	C9 (\$61)
Ergoflip Stool	-	3 Lever HD	EFSTOOL	\$248	-	-	-	-	-	-	-	-	-
Ergoflip Chair	Adjustable Lumbar	3 Lever HD	EF3LVAIB	\$400	-	-	-	-	-	-	-	-	-

Ergomax



USER	Up to 160kg
MECH.	3 lever HD
BACK	570H x 480W
SEAT	560W x 500D, 420 to 520 seat H
FABRIC	Made to order in any fabric, leather, or vinyl.
DISPATCH	5 to 10 working days *



ANY FABRIC



WARRANTY



MAX USER



ANTI-BACTERIAL



FIRE RETARDANT

Name	Seat Mech.	Seat Size	Code	Fabric Req.	White Price	C1 (\$13)	C2 (\$17)	C3 (\$20)	C4 (\$25)	C5 (\$35)	C6 (\$39)	C7 (\$43)	C8 (\$50)	C9 (\$61)
Ergomax	3 Lever HD	Extra Deep	ERGMX001	1.8	\$415	\$438	\$446	\$451	\$460	\$478	\$485	\$492	\$505	\$525



Add Arms

Adjustable Black Arm (set) - \$53

Adjustable Multidirectional Alloy Arms (set) - \$74
Adjustable Multidirectional Black Arms (set) - \$63

Ergopedic



USER	Up to 135kg
MECH.	3-lever, heavy-duty, sync
BACK	Ratchet, 500W x 710H,
SEAT	520W x 490D, 420 to 520 seat H
FEATURE	With Visco overlay, also known as Memory foam
FABRIC	Made to order in any fabric, leather, or vinyl.
DISPATCH	5 to 10 working days *



Name	Seat Mech.	Code	Fabric Req.	White Price	C1 (\$13)	C2 (\$17)	C3 (\$20)	C4 (\$25)	C5 (\$35)	C6 (\$39)	C7 (\$43)	C8 (\$50)	C9 (\$61)
Ergopedic	3 Lever HD	ERGPD3LV	1.8	\$416	\$439	\$447	\$452	\$461	\$479	\$486	\$493	\$506	\$526
Ergopedic	Sync T781	ERGPDSYN	1.8	\$475	\$498	\$506	\$511	\$520	\$538	\$545	\$552	\$565	\$585



Add Arms

Adjustable Black Arm (set) - \$53

Adjustable Multidirectional Alloy Arms (set) - \$74
Adjustable Multidirectional Black Arms (set) - \$63

Gemina




USER	Up to 135kg
MECH.	Height Adjustable
BACK	Fixed, 440W x 375H,
SEAT	440W x 445D, 460 to 540H.
CERT.	BIFMA
FABRIC	Made to order in any fabric, leather, or vinyl
DISPATCH	5 to 10 working days *



BIFMA

Shell Colour



WHITE

BLACK

Name	Back Type	Code	Fabric Req.	White Price	C1 (\$13)	C2 (\$17)	C3 (\$20)	C4 (\$25)	C5 (\$35)	C6 (\$39)	C7 (\$43)	C8 (\$50)	C9 (\$61)
Gemina Task	Black PP	GEM5STBLK	0.8	\$215	\$225	\$229	\$231	\$235	\$243	\$246	\$249	\$255	\$264
Gemina Task	White PP	GEM5STWHT	0.8	\$215	\$225	\$229	\$231	\$235	\$243	\$246	\$249	\$255	\$264
Gemina Swiss Black Castors	Black PP	GEM4CBBLK	0.8	\$269	\$279	\$283	\$285	\$289	\$297	\$300	\$303	\$309	\$318
Gemina Swiss White Castors	White PP	GEM4CWWHT	0.8	\$269	\$279	\$283	\$285	\$289	\$297	\$300	\$303	\$309	\$318

GM



USER	Up to 120kg
MECH.	Multi Lock
BACK	Mid-Back 520W x 580H High-Back 520W x 700H
SEAT	520W x 520D, 450 to 530 Seat H
DISPATCH	5 to 10 working days *

120
KG
MAX USER

5
YEAR
WARRANTY

Name	Back Type	Seat Mech.	Code	Fabric Req.	White Price
GM High-back	Leather HB	5 point Multi Lock	GM009	N/A	\$415

Kinetic 360°



USER	Up to 135kg
MECH.	Sync
BACK	440W x 540H, 440W x 690H with headrest
SEAT	490W x 465D (plus seat slide), 420 to 520 Seat H
FEATURE	With Visco overlay, also known as Memory foam
FABRIC	Made to order in any fabric, leather, or vinyl.
DISPATCH	5 to 10 working days *

12 YEAR WARRANTY	135 KG MAX USER	 ANY FABRIC
-------------------------------	------------------------------	--

Name	Back Type	Option	Code	Fabric Req.	White Price	C1 (\$13)	C2 (\$17)	C3 (\$20)	C4 (\$25)	C5 (\$35)	C6 (\$39)	C7 (\$43)	C8 (\$50)	C9 (\$61)
Kinetic 360	HB	-	K360Hb	1.1	\$494	\$508	\$513	\$516	\$522	\$533	\$537	\$541	\$549	\$561
Kinetic 360	HB	with headrest	K360HbHR	1.2	\$536	\$552	\$556	\$560	\$566	\$578	\$583	\$588	\$596	\$609



Add Arms

Adjustable Multidirectional Alloy Arms (set) - \$74
Adjustable Multidirectional Black Arms (set) - \$63

Lab Stools



USER	Up to 120kg
MECH.	Lab 100 Height Adjustable Lab 200 Height Adjustable Lab 300 2-lever
SEAT	Lab 100 350ø , 450 to 520 Seat H. Lab 200 340W x 260D, 590 to 840H. Lab 300 460W x 460D, 590 to 840H
FEATURES	Wipeable, ACID Resistant PU
CERT.	Lab 300 AFRDI Level 6
DISPATCH	5 to 10 working days *

10 YEAR WARRANTY	120 KG MAX USER	 ANTI-BACTERIAL
-------------------------------	------------------------------	---

Name	Type	Seat Mech.	Code	White Price
Lab 100	Stool	Height Adjustable	LAB100	\$187
Lab 200	Perching Stool	Height Adjustable	LAB200	\$205
Lab 300 Black Ring	Draft, swivel, back adjust, Black PU Ring on castors	2 Lever	LAB300BLK	\$221
Lab 300 Chrome Ring	Draft, swivel, back adjust, Chrome PU Ring on castors, AFRDI Rated	2 Lever	LAB300CHR	\$231

Leaf



USER	Up to 135kg
MECH.	Sync with seat slide
BACK	Adjustable Lumbar, 490w x 570h (Headrest 740-800H),
SEAT	510W x 490D
CERT.	BIFMA
FABRIC	Black Fabric
DISPATCH	5 to 10 working days *

10 YEAR	135 KG
WARRANTY	MAX USER

BIFMA

Name	Arms	Code	Fabric Req.	White Price
Leaf	With Arms	LFTSKBLKAD	N/A	\$324
Leaf with headrest	With Arms	LFTSKHRBLKAD	N/A	\$367


Leo New



USER	Up to 120kg
MECH.	Height Adjustable
SEAT	360W x 240D, 530-760 Seat H.
FABRIC	Made to order in any fabric, leather, or vinyl
DISPATCH	5 to 10 working days *



Shell Colour



Name	Code	Fabric Req.	White Price	C1 (\$13)	C2 (\$17)	C3 (\$20)	C4 (\$25)	C5 (\$35)	C6 (\$39)	C7 (\$43)	C8 (\$50)	C9 (\$61)
Leo Black	LEOBLK	0.8	\$167	\$177	\$181	\$183	\$187	\$195	\$198	\$201	\$207	\$216
Leo White	LEOWHT	0.8	\$167	\$177	\$181	\$183	\$187	\$195	\$198	\$201	\$207	\$216
Leo Red	LEORED	0.8	\$167	\$177	\$181	\$183	\$187	\$195	\$198	\$201	\$207	\$216

Orthopod



USER	Classic 135 Up to 135kg Classic 160 - Up to 160kg
MECH.	Classic 135 - 3 lever, heavy-duty with seat slide Classic 160 - 3 lever, super heavy-duty with seat slide
BACK	Classic 135, 160 Posture Support System, 450W x 500H, High Back Posture Support System, 430W x 740H - 800H
SEAT	Classic 135 490W x 465D, 450 to 560 seat H Classic 160 - Large 520W x 490D, 450 to 560 seat H
FABRIC	Available in 3 fabric ranges + leather
DISPATCH	5 to 10 working days *

Name	Seat Mech.	Seat	Code	Stretch Black	Move Express	Augustus	Black Leather
Orthopod Classic	3 Lever	Standard Seat	THPC3LV	\$499	\$574	\$584	\$678
Orthopod Classic HD	3 Lever	Large Seat	THPCHD3LV	\$441	\$524	\$535	\$631



Add Arms

Adjustable Black Arm (set) - \$53
Slope Adjustable arm- Black or White(Set) - \$47

Adjustable Multidirectional Alloy Arms (set) - \$74
Adjustable Multidirectional Black Arms (set) - \$63

Ovidio




USER	Up to 135kg
MECH.	Integrated Tilt
BACK	470W x 590H,
SEAT	530W x 460D, 400 to 510 Seat H
CERT.	BIFMA
FABRIC	Midnight black or pebble grey mesh.
DISPATCH	5 to 10 working days *

135 KG	5 YEAR
MAX USER	WARRANTY

BIFMA

Colours



Name	Frame Type	Starbase	Code	Price
Ovidio 5 Star PP	Black Mesh, Black Frame	5 Star PP Hi Arch	OVI5STBLK	\$390
Ovidio 5 Star PP	Grey Mesh, White Frame	5 Star PP Hi Arch	OVI5STWHT	\$422
Ovidio 5 Star Italian	Black Mesh, Black Frame	5 Star Italian	OVI5STITBLK	\$422
Ovidio 5 Star Italian	Grey Mesh, White Frame	5 Star Italian	OVI5STITWHT	\$456

Perching Stool



USER	Up to 120kg
MECH.	Forward-tilt
SEAT	490W x 465D, Seat H.
FABRIC	Made to order in any fabric, leather, or vinyl
DISPATCH	5 to 10 working days *

Name	Seat Mech.	Seat Size	Starbase	Code	Fabric Req.	White Price	C1 (\$13)	C2 (\$17)	C3 (\$20)	C4 (\$25)	C5 (\$35)	C6 (\$39)	C7 (\$43)	C8 (\$50)	C9 (\$61)
Perching Stool	Forward Tilt	Standard Seat	Standard 5 Star	PRCH01	0.8	\$210	\$220	\$224	\$226	\$230	\$238	\$241	\$244	\$250	\$259

Rexa Range



USER	Up to 120kg
MECH.	2 or 3 lever
BACK	Manual or Ratchet, MB 420W x 420H, HB 450W x 500H
SEAT	490W x 465D, 420 to 520 seat H
CERT.	AFRDI Level 6, GECA
FABRIC	Made to order in any fabric, leather, or vinyl
DISPATCH	5 to 10 working days *



Rexa Manual

Name	Back Type	Seat Size	Mech.	Code	Fabric Req.	White Price	C1 (\$13)	C2 (\$17)	C3 (\$20)	C4 (\$25)	C5 (\$35)	C6 (\$39)	C7 (\$43)	C8 (\$50)	C9 (\$61)
Rexa Manual	MB	Standard Seat	3 Lever	RXMM3	0.8	\$168	\$177	\$181	\$183	\$187	\$195	\$198	\$201	\$207	\$216
Rexa Manual	HB	Standard Seat	3 Lever	RXMH3	0.9	\$178	\$190	\$193	\$196	\$201	\$210	\$213	\$217	\$223	\$233
Rexa Manual, Drafter	MB	Standard Seat	2 Lever	RXMM2T	0.8	\$220	\$230	\$234	\$236	\$240	\$248	\$251	\$254	\$260	\$269



Add Arms

Adjustable Black Arm (set) - \$53
Slope Adjustable arm- Black or White(Set) - \$47

Adjustable Multidirectional Alloy Arms (set) - \$74
Adjustable Multidirectional Black Arms (set) - \$63

Rexa Ratchet

Name	Back Type	Seat Size	Mech.	Code	Fabric Req.	White Price	C1 (\$13)	C2 (\$17)	C3 (\$20)	C4 (\$25)	C5 (\$35)	C6 (\$39)	C7 (\$43)	C8 (\$50)	C9 (\$61)
Rexa Ratchet	MB	Standard Seat	3 Lever	RXRM3	0.8	\$179	\$188	\$192	\$194	\$198	\$206	\$209	\$212	\$218	\$227
Rexa Ratchet	HB	Standard Seat	3 Lever	RXRH3	0.9	\$189	\$201	\$204	\$207	\$212	\$221	\$224	\$228	\$234	\$244
Rexa Ratchet, Drafter	MB	Standard Seat	2 Lever	RXRM2T	0.8	\$230	\$240	\$244	\$246	\$250	\$258	\$261	\$264	\$270	\$279



Add Arms

Adjustable Black Arm (set) - \$53
Slope Adjustable arm- Black or White(Set) - \$47

Adjustable Multidirectional Alloy Arms (set) - \$74
Adjustable Multidirectional Black Arms (set) - \$63

Rexa Range is continued on next page

Rexa Range *Continued*



USER	Up to 135kg
MECH.	2 or 3 lever Up to 135kg
BACK	Manual or Ratchet, MB 420W x 420H, HB 450W x 500H
SEAT	490W x 465D, 420 to 520 seat H
CERT.	AFRDI Level 6, GECA
FABRIC	Made to order in any fabric, leather, or vinyl
DISPATCH	5 to 10 working days *

Rexa Plus

Name	Back Type	Seat Size	Mech.	Code	Fabric Req.	White Price	C1 (\$13)	C2 (\$17)	C3 (\$20)	C4 (\$25)	C5 (\$35)	C6 (\$39)	C7 (\$43)	C8 (\$50)	C9 (\$61)
Rexa Plus Manual	MB	Large Seat	3 Lever HD	RXPMM3	0.8	\$200	\$209	\$213	\$215	\$219	\$227	\$230	\$233	\$239	\$248
Rexa Plus Manual	HB	Large Seat	3 Lever HD	RXPMH3	0.9	\$210	\$222	\$225	\$228	\$233	\$242	\$245	\$249	\$255	\$265
Rexa Plus Ratchet	MB	Large Seat	3 Lever HD	RXPRM3	0.8	\$210	\$220	\$224	\$226	\$230	\$238	\$241	\$244	\$250	\$259
Rexa Plus Ratchet	HB	Large Seat	3 Lever HD	RXPRH3	0.9	\$220	\$233	\$236	\$239	\$244	\$253	\$256	\$260	\$266	\$276



Add Arms

Adjustable Black Arm (set) - \$53
Slope Adjustable arm- Black or White(Set) - \$47

Adjustable Multidirectional Alloy Arms (set) - \$74
Adjustable Multidirectional Black Arms (set) - \$63

Rexa Range is continued on next page

Rexa Range *Continued*



USER	Up to 135kg
MECH.	3 lever Heavy Duty
BACK	Manual or Ratchet, MB 420W x 420H, HB 500W x 450H
SEAT	490W x 520D, 420 to 530 seat H
CERT.	AFRDI Level 6, GECA
FABRIC	Made to order in any fabric, leather, or vinyl
DISPATCH	5 to 10 working days *



Rexa Comfort-Duo

Name	Back Type	Seat Size	Mech.	Code	Fabric Req.	White Price	C1 (\$13)	C2 (\$17)	C3 (\$20)	C4 (\$25)	C5 (\$35)	C6 (\$39)	C7 (\$43)	C8 (\$50)	C9 (\$61)
Rexa Duo Ratchet	MB	Standard Comfortduo	3 Lever HD	RXPDM3	0.9	\$272	\$284	\$287	\$290	\$294	\$303	\$307	\$311	\$317	\$327
Rexa Duo Ratchet	MB	Large Comfortduo	3 Lever HD	RXPDM3LGST	1	\$293	\$306	\$310	\$313	\$318	\$328	\$332	\$336	\$343	\$354
Rexa Duo Ratchet	HB	Standard Comfortduo	3 Lever HD	RXPDH3	1	\$282	\$295	\$299	\$302	\$307	\$317	\$321	\$325	\$332	\$343
Rexa Duo Ratchet	HB	Large Comfortduo	3 Lever HD	RXPDH3LGST	1.1	\$303	\$318	\$322	\$325	\$331	\$342	\$346	\$351	\$358	\$371



Add Arms

Adjustable Black Arm (set) - \$53
Slope Adjustable arm- Black or White(Set) - \$47

Adjustable Multidirectional Alloy Arms (set) - \$74
Adjustable Multidirectional Black Arms (set) - \$63

Riteline



USER	Up to 120kg Plus Up to 135kg
MECH.	2 or 3 lever
BACK	Mid-Back Ratchet, 420w x 480 h High-Back Ratchet, 450w x 520h
SEAT	490W x 465D, 420 to 530 seat H Plus 520W x 490D, 420 to 530 seat H
OPTION	Comfort-Duo (see page 14)
FABRIC	Made to order in any fabric, leather, or vinyl
DISPATCH	5 to 10 working days *

Riteline

Name	Back Type	Seat Mech.	Code	Code	Fabric Req.	White Price	C1 (\$13)	C2 (\$17)	C3 (\$20)	C4 (\$25)	C5 (\$35)	C6 (\$39)	C7 (\$43)	C8 (\$50)	C9 (\$61)
Riteline	MB	3 Lever	Standard Seat	RLNM3	1.3	\$250	\$267	\$272	\$276	\$282	\$295	\$301	\$306	\$315	\$329
Riteline	HB	3 Lever	Standard Seat	RLNH3	1.4	\$260	\$279	\$284	\$288	\$295	\$309	\$315	\$321	\$330	\$346



Add Arms

Adjustable Black Arm (set) - \$53
Slope Adjustable arm- Black or White(Set) - \$47

Adjustable Multidirectional Alloy Arms (set) - \$74
Adjustable Multidirectional Black Arms (set) - \$63

Riteline Duo

Name	Back Type	Seat Mech.	Code	Code	Fabric Req.	White Price	C1 (\$13)	C2 (\$17)	C3 (\$20)	C4 (\$25)	C5 (\$35)	C6 (\$39)	C7 (\$43)	C8 (\$50)	C9 (\$61)
Riteline Duo	MB	3 Lever HD	Standard Comfortduo	RLNPDM3	1.3	\$299	\$316	\$321	\$325	\$332	\$345	\$350	\$355	\$364	\$379
Riteline Duo	HB	3 Lever HD	Standard Comfortduo	RLNPDH3	1.4	\$310	\$328	\$334	\$338	\$345	\$359	\$364	\$370	\$380	\$395



Add Arms

Adjustable Black Arm (set) - \$53
Slope Adjustable arm- Black or White(Set) - \$47

Adjustable Multidirectional Alloy Arms (set) - \$74
Adjustable Multidirectional Black Arms (set) - \$63

Riteline continued on the next page

Riteline



USER	Up to 120kg Plus Up to 135kg
MECH.	2 or 3 lever
BACK	Mid-Back Ratchet, 420w x 480 h High-Back Ratchet, 450w x 520h
SEAT	490W x 465D, 420 to 530 seat H Plus 520W x 490D, 420 to 530 seat H
OPTION	Comfort-Duo (see page 14)
FABRIC	Made to order in any fabric, leather, or vinyl
DISPATCH	5 to 10 working days *

Riteline Plus

Name	Back Type	Seat Mech.	Code	Code	Fabric Req.	White Price	C1 (\$13)	C2 (\$17)	C3 (\$20)	C4 (\$25)	C5 (\$35)	C6 (\$39)	C7 (\$43)	C8 (\$50)	C9 (\$61)
Riteline Plus	MB	3 Lever HD	Large Seat	RLNPM3	1.3	\$273	\$290	\$295	\$299	\$306	\$319	\$324	\$329	\$338	\$352
Riteline Plus	MB	Sync	Large Seat	RLNPMS	1.3	\$338	\$355	\$360	\$364	\$371	\$384	\$389	\$394	\$403	\$417
Riteline Plus	HB	3 Lever HD	Large Seat	RLNPH3	1.4	\$284	\$302	\$307	\$312	\$319	\$333	\$338	\$344	\$354	\$369
Riteline Plus	HB	Sync	Large Seat	RLNPHS	1.4	\$350	\$368	\$373	\$378	\$385	\$399	\$404	\$410	\$420	\$435



Add Arms

Adjustable Black Arm (set) - \$53
Slope Adjustable arm- Black or White(Set) - \$47

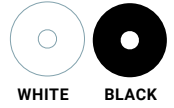
Adjustable Multidirectional Alloy Arms (set) - \$74
Adjustable Multidirectional Black Arms (set) - \$63

Selfie New



USER Up to 135kg
MECH. Self weighted Sync
SEAT 505W x 470D
FABRIC Made to order in any fabric, leather, or vinyl.
DISPATCH 5 to 10 working days *

Shell Colour



Name	Back Type	Code	Fabric Req.	White Price	C1 (\$13)	C2 (\$17)	C3 (\$20)	C4 (\$25)	C5 (\$35)	C6 (\$39)	C7 (\$43)	C8 (\$50)	C9 (\$61)
Selfie Black	Mesh	SELMBLK	0.8	\$422	\$432	\$436	\$438	\$442	\$450	\$453	\$456	\$462	\$471
Selfie Black	Upholstered	SELUBLK	0.8	\$440	\$450	\$454	\$456	\$460	\$468	\$471	\$474	\$480	\$489
Selfie White	Mesh	SELMWHT	0.8	\$422	\$432	\$436	\$438	\$442	\$450	\$453	\$456	\$462	\$471
Selfie White	Upholstered	SELUWHT	0.8	\$440	\$450	\$454	\$456	\$460	\$468	\$471	\$474	\$480	\$489

Team Air



Team Air - Task

USER	Up to 135kg
MECH.	3-lever, heavy-duty
BACK	Adjustable Lumbar, 450W x 500H,
SEAT	490W x 465D, 420 to 520 seat H
CERT.	AFRDI Level 6
FABRIC	Made to order in any fabric, leather, or vinyl
DISPATCH	5 to 10 working days *



Team Air - Heavy Duty

USER	Up to 160kg
MECH.	3-lever, extra heavy-duty
BACK	Adjustable Lumbar, 450W x 500H,
SEAT	520W x 490D, 420 to 520 seat H
CERT.	AFRDI Level 6, AFRDI Rated Load 160kg Multi-Shift, GECA
FABRIC	Made to order in any fabric, leather, or vinyl
DISPATCH	5 to 10 working days *



Name	Max User	Seat Mech.	Seat Size	Code	Fabric Req.	White Price	C1 (\$13)	C2 (\$17)	C3 (\$20)	C4 (\$25)	C5 (\$35)	C6 (\$39)	C7 (\$43)	C8 (\$50)	C9 (\$61)
Team Air Task	135kg	3 Lever HD	Standard Seat	TMA3LV	0.8	\$225	\$235	\$239	\$241	\$245	\$253	\$256	\$259	\$265	\$274
Team Air Task Duo	135kg	3 Lever HD	Standard Comfortduo	TMD3LV	0.8	\$290	\$300	\$304	\$306	\$310	\$318	\$321	\$324	\$330	\$339
Team Air Heavy-duty	160kg	3 Lever XHD	Large Seat	TMA3LV160	0.8	\$282	\$292	\$296	\$298	\$302	\$310	\$313	\$316	\$322	\$331
Team Air Executive	135kg	Sync	Large Seat	TMASYN	0.8	\$248	\$258	\$262	\$264	\$268	\$276	\$279	\$282	\$288	\$297
Team Air Ratchet	135kg	3 Lever HD	Standard Seat	TMR3LV	0.8	\$240	\$250	\$254	\$256	\$260	\$268	\$271	\$274	\$280	\$289
Team Air Ratchet, Drafter	120kg	3 Lever	Standard Seat	TMR3LV	0.8	\$303	\$313	\$317	\$319	\$323	\$331	\$334	\$337	\$343	\$352
Team Air Drafter	120kg	3 Lever	Standard Seat	TMA3LVDRF	0.8	\$288	\$298	\$302	\$304	\$308	\$316	\$319	\$322	\$328	\$337
Team Air Option		Team Air Head Rest		TMAOpHDR	N/A	\$43	-	-	-	-	-	-	-	-	-



Add Arms

Adjustable Black Arm (set) - \$53
Slope Adjustable arm- Black or White(Set) - \$47

Adjustable Multidirectional Alloy Arms (set) - \$74
Adjustable Multidirectional Black Arms (set) - \$63

Team Sync



USER	Up to 135kg
MECH.	Self Weighted Sync with Seat Slide
BACK	Adjustable Lumbar, 450W x 500H,
SEAT	500W x 465D, 450 to 520 seat H
CERT.	AFRDI Level 6 Single-Shift, GECA
FABRIC	Made to order in any fabric, leather, or vinyl
DISPATCH	5 to 10 working days *



Name	Seat Mech.	Code	White Price
Team Sync	Self Weighted Sync with Seat Slide	TS	\$190



Add Arms

Adjustable Black Arm (set) - \$53
Slope Adjustable arm- Black or White(Set) - \$47

Adjustable Multidirectional Alloy Arms (set) - \$74
Adjustable Multidirectional Black Arms (set) - \$63

Task Options

Arms

Adjustable Black Arm	Adjustable Black Arm (set)	OpArmAdjBLK	\$53
Adjustable Multidirectional Arm	Adjustable Multidirectional Alloy Arms (set)	OpArmAdjMDALL	\$74
Adjustable Multidirectional Arm	Adjustable Multidirectional Black Arms (set)	OpArmAdjMDBlk	\$63
Slope Adjustable Arm	Slope Adjustable arm- Black or White	oparmslpbk/wh	\$47

Base

Black Star Base	Hi Arch Black Plastic 5-Star Base	Op5BsHiBLK	\$35
Alloy Star Base	Alloy 5-Star Base	Op5BsALL	\$56
Alloy Star Base	Hi Arch Alloy 5-Star Base	Op5BsHiALL	\$56
Swiss 4 Star Base Black	Swiss 4 Star Base Black	OP4BsSB/SW	\$78
Swiss 4 Star Base White	Swiss 4 Star Base White	OP4BsSB/SW	\$78

Castors

Castor	Brake/ Manual Lock Castor set	OpCstBRK	\$21
Castor	Friction (soft tyre) Castor set	OpCstFRC	\$21
Castor	Glide set	OpCstGLD	\$11
Castor	Heavy Duty 60mm Castor Set	OpCstHD60	\$11
Castor	Sit & Lock Castor Set	OpCstLckSIT	\$21
Castor	Soft Tyre Castor Set	OpCstSFT	\$14
Castor	Stand Lock Castor Set	OpCstLkST	\$22

Task Options to be continued on the next page

Task Options *Continued*

Mech

Mech	Heavy Duty Mechanism	OpHDmech	\$16
Mech	Seat Slide - 50mm 5-point	OpStStSI	\$34

Gas

Gas	SHORT 100 Gas Strut	OpGas100Short	\$16
Gas	Chrome 140 Gas Strut	OpGas140Chrome	\$16
Gas	MID 200 gas Strut	OpGas200Mid	\$21

Draft

Draft	Draft Ring Only 457 dia (Black)	OpDraftRingBlk	\$47
Draft	Draft Ring Only 510dia (Chrome) AFRDI Certified	OpDraftRingChr	\$58
Draft	Draft Kit- Black PP Ring & 270 gas lift	OpDrftK	\$63
Draft	Heavy Duty draft kit- 510 dia chrome draft ring, heavy duty 270 gas lift, heavy duty base	OpDrftKHD	\$74

20mm Visco	20mm Visco Overlay	OpVsc20mm	N/A	\$37	-	-	-	-	-	-	-	-	-
Back	ExHb for Rexa or Delta models only	OpBckExHi	0.2	\$11	\$14	\$14	\$15	\$16	\$18	\$19	\$20	\$21	\$23
Box	Box chair for delivery	OpBox	N/A	\$16	-	-	-	-	-	-	-	-	-
Fabric	SCOTCH GUARD Fabric Protection- Spray Application	OpFABPRT	N/A	\$7	-	-	-	-	-	-	-	-	-
Pump	Lumbar Pump	OpLmp	N/A	\$66	-	-	-	-	-	-	-	-	-

Task Options to be continued on the next page

Task Options *Continued*

Seat

Seat	Large Seat- 520w x 490d	OpStLG	0.1	\$16	\$17	\$18	\$18	\$19	\$20	\$20	\$20	\$21	\$22
Seat	Extra Large Seat- 540w x 500d	OpStLG X	0.1	\$29	\$30	\$31	\$31	\$32	\$33	\$33	\$33	\$34	\$35
Seat	Extra Deep Seat Kit - 530w x 530d plus large 700dia black plastic base *Not available on all model. Please check suitability.*	OpStLg XD Kit	0.1	\$58	\$59	\$60	\$60	\$61	\$62	\$62	\$62	\$63	\$64
Seat	Extra Wide Seat Kit - 570w x 520d plus large 700dia black plastic base *Not available on all model. Please check suitability.*	OpStLg XW Kit	0.1	\$58	\$59	\$60	\$60	\$61	\$62	\$62	\$62	\$63	\$64
Seat	Extra Large Comfortduo seat- 560w x 515d	OpStLGCD	0.1	\$29	\$30	\$31	\$31	\$32	\$33	\$33	\$33	\$34	\$35
Seat	Small Seat- 480dw x 450d	OpStSml	No charge to down grade	\$0	-	-	-	-	-	-	-	-	-

Delivery

CSDel - Metro	CSDelivery- Ground Level. Direct to door. Price per chair. Minimum Fee of \$65	\$13
CSDel - Install	CSDelivery- Direct to client including placement and rubbish removal- Minimum Fee of \$130	\$21

Ascend



USER OPTIONS	Up to 180kg lift, Twin motor Order with or without top, top-finishes, various sizes. Available as frame only or White desk top, 1800W x 750D x 25 (thickness)
FEATURES	Anti-collision safety protection, quick and quiet, 3 programmable memory presets, Max speed - 40mm/s
SIZE	1300 to 2000W, 600 to 900D, 620 to 1270H
FRAME	Frame extendable range: 1080-1900mm Adjustable height range: 595-1245mm
CERT	BIFMA, CE Certification

More info in catalogue on the Workstation and Back to Back

5 YEAR	270 KG	180 KG	10 YEAR
WARRANTY	MAX LIFT	MAX LIFT	WARRANTY
MOTOR	FRAME	DESK	WORKSTATION

BIFMA

Name	Frame Type	Frame Colour	Frame Version	QTY	Code	Price
Ascend	Straight	Black	2-leg Electric Frame	-	ASN2Blk	\$616
Ascend	Straight	Black	2-leg Electric Frame	10 - 49	ASN2Blk10	\$601
Ascend	Straight	Black	2-leg Electric Frame	50 +	ASN2Blk50	\$584
Ascend	Straight	White	2-leg Electric Frame	-	ASN2Whit	\$616
Ascend	Straight	White	2-leg Electric Frame	10 - 49	ASN2Whit10	\$601
Ascend	Straight	White	2-leg Electric Frame	50 +	ASN2Whit50	\$584
Ascend Workstation	Corner	Black	3-leg Electric Frame	-	ASN3Blk	\$833
Ascend Workstation	Corner	Black	3-leg Electric Frame	10 - 49	ASN3Blk10	\$822
Ascend Workstation	Corner	Black	3-leg Electric Frame	50 +	ASN3Blk50	\$812
Ascend Workstation	Corner	White	3-leg Electric Frame	-	ASN3Whit	\$833
Ascend Workstation	Corner	White	3-leg Electric Frame	10 - 49	ASN3Whit10	\$822
Ascend Workstation	Corner	White	3-leg Electric Frame	50 +	ASN3Whit50	\$812

Ascend



USER OPTIONS	Up to 180kg lift, Twin motor Order with or without top, top-finishes, various sizes. Available as frame only or White desk top, 1800W x 750D x 25 (thickness)
FEATURES	Anti-collision safety protection, quick and quiet, 3 programmable memory presets, Max speed - 40mm/s
SIZE	1300 to 2000W, 600 to 900D, 620 to 1270H
FRAME	Frame extendable range: 1080-1900mm Adjustable height range: 595-1245mm
CERT	BIFMA, CE Certification

More info in catalogue on the Workstation and Back to Back

5 YEAR	270 KG	180 KG	10 YEAR
WARRANTY	MAX LIFT	MAX LIFT	WARRANTY
MOTOR	FRAME	DESK	WORKSTATION

BIFMA

Name	Frame Type	Frame Colour	Frame Version	QTY	Code	Price
Ascend Back to Back	Workstation	Black	4-leg Electric Frame	-	ASN4Blk	\$1082
Ascend Back to Back	Workstation	Black	4-leg Electric Frame	10 - 49	ASN4Blk10	\$1076
Ascend Back to Back	Workstation	Black	4-leg Electric Frame	50 +	ASN4Blk50	\$1059
Ascend Back to Back	Workstation	White	4-leg Electric Frame	-	ASN4Wht	\$1082
Ascend Back to Back	Workstation	White	4-leg Electric Frame	10 - 49	ASN4Wht10	\$1076
Ascend Back to Back	Workstation	White	4-leg Electric Frame	50 +	ASN4Wht50	\$1059


Tipper Table



USER 100kg weight including top
 SIZE 1200, 1500, 1800 long
 OPTIONS Black, white leg
 DISPATCH 5 to 10 working days *



Shell Colour



Name	Size	Code	Description	White Price
Tipper Table	Tipper	TIP1200	Tipper Table for 1200 long top	\$331
Tipper Table	Tipper	TIP1500	Tipper Table for 1500 long top	\$341
Tipper Table	Tipper	TIP1800	Tipper Table for 1800 long Top	\$352

Table Legs

Name	Size	Finish	Code	Per Leg
Table Leg Table Leg	430 High Tapered Leg	Black	TBLLG430TPRBLK	\$36
Table Leg Table Leg	430 High Tapered Leg	Clear	TBLLG430TPRCLR	\$36
Table Leg Table Leg	700 High Tapered Leg	Black	TBLLG700BLK	\$41
Table Leg Table Leg	700 High Tapered Leg	Clear	TBLLG700CLR	\$41

Table Tops

Name	Size	Finish	Code	White Price
Tops -	1800 Long x 750 Deep, 25mm thick	White	TOPDSK1800	\$105
Tops -	1800 Long x 1800 Deep, 25mm thick	White	TOPWKSTN1800	\$221

Visitor



Aurora New



CATAS



USER Up to 135kg
SIZE 450W x 440D x 770H
SHELL Black or White
FRAME Black Plastic Legs
FEATURES Wipeable
CERT. CATAS
FABRIC Fully Upholstered or optional Seat Pad upholstered in any fabric.
DISPATCH 5 to 10 working days *

VISITOR

Name	Shell	Frame	Seat Pad	Code	Fabric Req.	White Price	C1 (\$13)	C2 (\$17)	C3 (\$20)	C4 (\$25)	C5 (\$35)	C6 (\$39)	C7 (\$43)	C8 (\$50)	C9 (\$61)
Aurora 4 Leg	Black (Dark)	Black PP 4 Leg	-	AURPPBLK	N/A	\$162	-	-	-	-	-	-	-	-	-
Aurora 4 Leg	Black (Dark)	Black PP 4 Leg	with Seat Pad	AURPPBLKSP	0.8	\$189	\$199	\$203	\$205	\$209	\$217	\$220	\$223	\$229	\$238
Aurora 4 Leg	Fully Upholstered	Black PP 4 Leg	-	AURPPUPH	1.2	\$309	\$325	\$329	\$333	\$339	\$351	\$356	\$361	\$369	\$382
Aurora 4 Leg	White (Snowball)	Black PP 4 Leg	-	AURPPWHT	N/A	\$162	-	-	-	-	-	-	-	-	-
Aurora 4 Leg	White (Snowball)	Black PP 4 Leg	with Seat Pad	AURPPWHTSP	0.8	\$189	\$199	\$203	\$205	\$209	\$217	\$220	\$223	\$229	\$238

Aurora is continued on the next page

Aurora *Continued*



CATAS



USER Up to 135kg
SIZE 450W x 440D x 770H
SHELL Black or White
FRAME Black Plastic Legs
FEATURES Wipeable
CERT. CATAS
FABRIC Fully Upholstered or optional Seat Pad upholstered in any fabric.
DISPATCH 5 to 10 working days *

5-Star Black

Name	Shell	Frame	Seat Pad	Code	Fabric Req.	White Price	C1 (\$13)	C2 (\$17)	C3 (\$20)	C4 (\$25)	C5 (\$35)	C6 (\$39)	C7 (\$43)	C8 (\$50)	C9 (\$61)
Aurora 5-Star Black	Black (Dark)	High-Arch Base with Castors	-	AUR5BBLK	N/A	\$240	-	-	-	-	-	-	-	-	-
Aurora 5-Star Black	Black (Dark)	High-Arch Base with Castors	with Seat Pad	AUR5BBLKSP	0.8	\$268	\$278	\$282	\$284	\$288	\$296	\$299	\$302	\$308	\$317
Aurora 5-Star Black	Fully Upholstered	High-Arch Base with Castors	-	AUR5BUPH	1.2	\$393	\$408	\$413	\$417	\$423	\$435	\$440	\$444	\$453	\$466
Aurora 5-Star Black	White (Snowball)	High-Arch Base with Castors	-	AUR5BWHT	N/A	\$240	-	-	-	-	-	-	-	-	-
Aurora 5-Star Black	White (Snowball)	High-Arch Base with Castors	with Seat Pad	AUR5BWHTSP	0.8	\$268	\$278	\$282	\$284	\$288	\$296	\$299	\$302	\$308	\$317

5-Star Alloy

Name	Shell	Frame	Seat Pad	Code	Fabric Req.	White Price	C1 (\$13)	C2 (\$17)	C3 (\$20)	C4 (\$25)	C5 (\$35)	C6 (\$39)	C7 (\$43)	C8 (\$50)	C9 (\$61)
Aurora 5-Star Alloy	Black (Dark)	Alloy High-Arch Castor Base	-	AUR5ABLK	N/A	\$264	-	-	-	-	-	-	-	-	-
Aurora 5-Star Alloy	Black (Dark)	Alloy High-Arch Castor Base	with Seat Pad	AUR5ABLKSP	0.8	\$292	\$302	\$306	\$308	\$312	\$320	\$323	\$326	\$332	\$341
Aurora 5-Star Alloy	Fully Upholstered	Alloy High-Arch Castor Base	-	AUR5AUPH	1.2	\$420	\$436	\$440	\$444	\$450	\$462	\$467	\$472	\$480	\$493
Aurora 5-Star Alloy	White (Snowball)	Alloy High-Arch Castor Base	-	AUR5AWHT	N/A	\$264	-	-	-	-	-	-	-	-	-
Aurora 5-Star Alloy	White (Snowball)	Alloy High-Arch Castor Base	with Seat Pad	AUR5AWHTSP	0.8	\$292	\$302	\$306	\$308	\$312	\$320	\$323	\$326	\$332	\$341

Aurora is continued on the next page

Aurora *Continued*

New



CATAS



USER Up to 135kg
SIZE 450W x 440D x 770H
SHELL Black or White
FRAME Swiss Base with castors
FEATURES Wipeable
CERT. CATAS
FABRIC Fully Upholstered or optional Seat Pad upholstered in any fabric.
DISPATCH 5 to 10 working days *


Name	Shell	Frame	Seat Pad	Code	Fabric Req.	White Price	C1 (\$13)	C2 (\$17)	C3 (\$20)	C4 (\$25)	C5 (\$35)	C6 (\$39)	C7 (\$43)	C8 (\$50)	C9 (\$61)
Aurora Swiss Black Castors	Black (Dark)	Swiss black castors	-	AUR4CBBLK	N/A	\$294	-	-	-	-	-	-	-	-	-
Aurora Swiss White Castors	White (Snowball)	Swiss white castors	-	AUR4CWWHT	N/A	\$294	-	-	-	-	-	-	-	-	-
Aurora Swiss Black Castors	Fully Upholstered	Swiss black castors	-	AUR4CBUPH	1.2	\$455	\$470	\$475	\$479	\$485	\$497	\$501	\$506	\$515	\$528
Aurora Swiss White Castors	Fully Upholstered	Swiss White Castors	-	AUR4CWUPH	1.2	\$455	\$470	\$475	\$479	\$485	\$497	\$501	\$506	\$515	\$528
Aurora Swiss Black Castors	Black (Dark)	Swiss black castors	with Seat Pad	AUR4CBBLKSP	0.8	\$322	\$332	\$336	\$338	\$342	\$350	\$353	\$356	\$362	\$371
Aurora Swiss White Castors	White (Snowball)	Swiss White Castors	with Seat Pad	AUR4CWWHTSP	0.8	\$322	\$332	\$336	\$338	\$342	\$350	\$353	\$356	\$362	\$371

CS One



BIFMA

Shell Colour



USER Up to 135kg
SIZE Back – 450W x 400H, Seat – 450 W x 420D x 450H
SHELL Black, white, red, or blue.
FRAME Chrome 4-leg, with or without casters
FEATURES 10 Stackable High
OPTIONS Optional seat pad upholstered in any fabric]], Castors, Trolley, wipeable
CERT. BIFMA
FABRIC Optional seat pad upholstered in any fabric.
DISPATCH 5 to 10 working days *

Name	Shell	Frame	Seat Pad	Code	Fabric Req.	White Price	C1 (\$13)	C2 (\$17)	C3 (\$20)	C4 (\$25)	C5 (\$35)	C6 (\$39)	C7 (\$43)	C8 (\$50)	C9 (\$61)
CS One	Black or White	4 Leg	-	ONE4 Blk/Wht	N/A	\$72	-	-	-	-	-	-	-	-	-
CS One	Black or White	4 Leg	with Upholstered Seat	ONE4 Blk/Wht STUPH	0.6	\$116	\$124	\$126	\$128	\$131	\$137	\$139	\$142	\$146	\$153
CS One	Black or White	4 Leg Castor	-	ONE4CST Blk/Wht	N/A	\$82	-	-	-	-	-	-	-	-	-
CS One	Black or White	4 Leg Castor	with Upholstered Seat	ONE4CST Blk/Wht STUPH	0.6	\$121	\$129	\$131	\$133	\$136	\$142	\$144	\$147	\$151	\$158
CS One	Black or White	Sled	-	ONES Blk/Wht	N/A	\$72	-	-	-	-	-	-	-	-	-
CS One	Black or White	Sled	with Upholstered Seat	ONES Blk/Wht STUPH	0.6	\$111	\$119	\$121	\$123	\$126	\$132	\$134	\$137	\$141	\$148
CS One	Black or White	Stool	-	ONESStoolPP Blk/Wht	N/A	\$100	-	-	-	-	-	-	-	-	-
CS One	Black or White	Stool	with Upholstered Seat	ONESStoolPP Blk/Wht UPHBlk	0.6	\$139	\$147	\$149	\$151	\$154	\$160	\$162	\$165	\$169	\$176
CS One Option	Trolley fits 39 CS-One 4-Leg or Sled			ONETrolley	N/A	\$200	-	-	-	-	-	-	-	-	-



BULK PRICING

Bulk purchase discount available – Please contact local sales rep for pricing.
Free Trolley with every 39 CS-One 4-leg or Sled

CS 02

VISITOR



USER	Up to 135kg
SIZE	Back – 440W x 400H, Seat – 450W x 500D x 450H, with or without seatpad.
SHELL	Black, white, grey, red
FRAME	Sled, black or white
FEATURES	10 Stackable High, Optional trolley, Wipeable
CERT.	CATAS
FABRIC	Optional seat pad upholstered in any fabric.
DISPATCH	5 to 10 working days *



CATAS



Name	Shell	Frame	Code	Fabric Req.	White Price	C1 (\$13)	C2 (\$17)	C3 (\$20)	C4 (\$25)	C5 (\$35)	C6 (\$39)	C7 (\$43)	C8 (\$50)	C9 (\$61)
CS 02	Black or White PP (Seat and back)	Black Sled	OxPPB Blk/Wht	N/A	\$141	-	-	-	-	-	-	-	-	-
CS 02	Black or White PP (Seat and back)	White Sled	OxPPW Blk/Wht	N/A	\$141	-	-	-	-	-	-	-	-	-
CS 02 Mesh	Black PP with Black Mesh Back	Black Sled	OxMshB Blk	N/A	\$156	-	-	-	-	-	-	-	-	-
CS 02 Mesh	Black PP with Black Mesh Back	White Sled	OxMshW Blk	N/A	\$156	-	-	-	-	-	-	-	-	-
Optional Seat Pad for 02	-	-	Ox STPD	0.8	\$32	\$42	\$46	\$48	\$52	\$60	\$63	\$66	\$72	\$81
CS 02 Trolley	-	-	OX TROLLEY	N/A	\$496	-	-	-	-	-	-	-	-	-

Design

AUSTRALIAN MADE

5
YEAR
WARRANTY

120
KG
MAX USER

ANY FABRIC

VISITOR



USER Up to 120kg
SIZE Back 460W x 400H
Seat - 480W x 420D x 465H
FABRIC Upholstered in CS Black or made to order in any fabric for projects.
DISPATCH 5 to 10 working days *

Name	Frame	Arms	Code	Fabric Req.	White Price	C1 (\$13)	C2 (\$17)	C3 (\$20)	C4 (\$25)	C5 (\$35)	C6 (\$39)	C7 (\$43)	C8 (\$50)	C9 (\$61)
Design	Sled		DSNSIUph	1.1	\$194	\$209	\$213	\$216	\$222	\$233	\$237	\$242	\$249	\$261
Design	4 Star	Arms	DSNTsk4stUPHA	1.1	\$267	\$281	\$285	\$289	\$294	\$305	\$310	\$314	\$322	\$334

Dora New



CATAS



USER Up to 135kg
SIZE 505W x 550D x 800H
SHELL Black or White
FEATURES 5 Stackable high, Wipeable
CERT. CATAS
FABRIC Optional seat pad upholstered in any fabric.
DISPATCH 5 to 10 working days *



VISITOR

Name	Shell	Arms	Code	Fabric Req.	White Price	C1 (\$13)	C2 (\$17)	C3 (\$20)	C4 (\$25)	C5 (\$35)	C6 (\$39)	C7 (\$43)	C8 (\$50)	C9 (\$61)
Dora	Dark Grey (Road)		DORBLK	N/A	\$103	-	-	-	-	-	-	-	-	-
Dora	Dark Grey (Road)	Arms	DORBLKA	N/A	\$119	-	-	-	-	-	-	-	-	-
Dora	White (Snowball)		DORWHT	N/A	\$103	-	-	-	-	-	-	-	-	-
Dora	White (Snowball)	Arms	DORWHTA	N/A	\$119	-	-	-	-	-	-	-	-	-
Dora	Dark Grey (Road), with Seat Pad		DORBLKSP	0.8	\$130	\$140	\$144	\$146	\$150	\$158	\$161	\$164	\$170	\$179
Dora	Dark Grey (Road), with Seat Pad	Arms	DORBLKSPA	0.8	\$146	\$156	\$160	\$162	\$166	\$174	\$177	\$180	\$186	\$195
Dora	White (Snowball), with Seat Pad		DORWHTSP	0.8	\$130	\$140	\$144	\$146	\$150	\$158	\$161	\$164	\$170	\$179
Dora	White (Snowball), with Seat Pad	Arms	DORWHTSPA	0.8	\$146	\$156	\$160	\$162	\$166	\$174	\$177	\$180	\$186	\$195

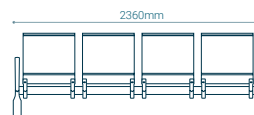
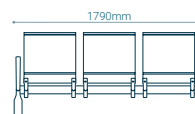
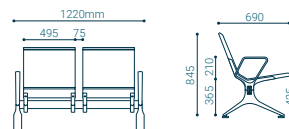
Flite Beam



USER SIZE Up to 135kg per seat
690W, 845W, Two Seater 1220W,
3 Seater 1790W, 4 Seater
2360W, 6 Seater 3500W

SHELL OPTIONS Black or Grey with arms

DISPATCH Available in 2, 3, 4, and 6 seaters.
5 to 10 working days *



10
YEAR
WARRANTY

135
KG
MAX USER
PER SEAT

Shell Colours



Name	Colour	Frame	Code	White Price
Flite	Black or Grey	2 Seat (with arms)	FLTBM2A Blk/Gry	\$1318
Flite	Black or Grey	3 Seat (with arms)	FLTBM3A Blk/Gry	\$1558
Flite	Black or Grey	4 Seat (with arms)	FLTBM4A Blk/Gry	\$1798
Flite	Black or Grey	5 Seat (with arms)	FLTBM5A Blk/Gry	\$2039
Flite	Black or Grey	6 Seat (with arms)	FLTBM6A Blk/Gry	\$2280
Flite	Black or Grey	7 Seat (with arms)	FLTBM7A Blk/Gry	\$2521


Name	Option	Code	White Price
Flite Option	Extra Arms	FLTARM	\$95
Flite Option	Table	FLTTABLE	\$193

Gemina



USER Up to 135kg
FRAME Chrome 4-leg
SEAT 440W x 445D, with seat-pad
CERT. BIFMA
FABRIC Made to order in any fabric, leather, or vinyl
DISPATCH 5 to 10 working days *

Shell Colour



WHITE BLACK


Name	Shell	Frame	Code	Fabric Req.	White Price	C1 (\$13)	C2 (\$17)	C3 (\$20)	C4 (\$25)	C5 (\$35)	C6 (\$39)	C7 (\$43)	C8 (\$50)	C9 (\$61)
Gemina Visitor	Black	4 Leg	GEM4LGCHRBK	0.8	\$205	\$215	\$219	\$221	\$225	\$233	\$236	\$239	\$245	\$254
Gemina Visitor	White	4 Leg	GEM4LGCHRWHT	0.8	\$205	\$215	\$219	\$221	\$225	\$233	\$236	\$239	\$245	\$254
Gemina Task	Black PP	5 Star	GEM5STBLK	0.8	\$215	\$225	\$229	\$231	\$235	\$243	\$246	\$249	\$255	\$264
Gemina Task	White PP	5 Star	GEM5STWHT	0.8	\$215	\$225	\$229	\$231	\$235	\$243	\$246	\$249	\$255	\$264
Gemina Swiss Black Castors	Black	Swiss Black Castors	GEM4CBBK	0.8	\$269	\$279	\$283	\$285	\$289	\$297	\$300	\$303	\$309	\$318
Gemina Swiss White Castors	White	Swiss White Castors	GEM4CWWHT	0.8	\$269	\$279	\$283	\$285	\$289	\$297	\$300	\$303	\$309	\$318

Jubel



CATAS

Shell Colour



USER Up to 125kg
SIZE Back – 440W x 400H,
 Seat – 440 W x 430D x 450H
SHELL Black, white, or grey
FRAME Chrome, white or black sled
FEATURES 4 Stackable High
OPTIONS Optional seat pad, upholstery,
 arms, castors, shell colours,
 bases, and powder-coating.
CERT. CATAS
FABRIC Upholstered in any fabric with
 or without stitching detail.
DISPATCH 5 to 10 working days *

Name	Shell	Frame	Code	Fabric Req.	White Price	C1 (\$13)	C2 (\$17)	C3 (\$20)	C4 (\$25)	C5 (\$35)	C6 (\$39)	C7 (\$43)	C8 (\$50)	C9 (\$61)
Jubel 4 Leg	Black, White, Sand, Grey	4 Leg	JUB4LGCHR Blk/Wht/Snd/ Gry	N/A	\$157	-	-	-	-	-	-	-	-	-
Jubel Sled	Black, White, Sand, Grey	Sled	JUBSLDCHR Blk/Wht/Snd/ Gry	N/A	\$157	-	-	-	-	-	-	-	-	-
Jubel Stool	Black, White, Sand, Grey	Stool	JUBSSTLCHR Blk/Wht/Snd/ Gry	N/A	\$221	-	-	-	-	-	-	-	-	-
Jubel Upgrade	-	Timber 4-Leg Option	JUBTmb	N/A	\$97	-	-	-	-	-	-	-	-	-
Jubel Upgrade	-	5-Star Alloy	JUB5STALY	N/A	\$97	-	-	-	-	-	-	-	-	-
Jubel Upgrade	-	Seat Pad Option	JUBSTPD	0.7	\$38	\$47	\$50	\$52	\$56	\$63	\$65	\$68	\$73	\$81
Jubel Upgrade	-	5-Star Black	JUB5STBLK	N/A	\$81	-	-	-	-	-	-	-	-	-
Jubel Upgrade	-	Swiss Base on Castors - Black or White	JUB4CB/W	N/A	\$117	-	-	-	-	-	-	-	-	-
Jubel Upgrade	-	N/A	JUBPCOAT	N/A	\$16	-	-	-	-	-	-	-	-	-
Jubel Upgrade	-	Fully Upholstered	JUBUPHStd	1.2	\$112	\$128	\$133	\$136	\$142	\$154	\$159	\$164	\$172	\$186
Jubel Upgrade	-	Stitch Feature Fully Upholstered	JUBUPHFea	1.2	\$130	\$146	\$151	\$154	\$160	\$172	\$177	\$182	\$190	\$203

Venice Round



USER Up to 135kg
SIZE Back – 460W, 400H,
 Seat – 460 W, 460D, 460H
FRAME Black or Chrome, 4-leg or sled
FEATURES Stackable without arms
OPTIONS Arms
CERT. AFRDI Level 6, AFRDI Rated load, GECA
FABRIC Made to order in any fabric,
 leather or vinyl.
DISPATCH 5 to 10 working days *

VISITOR

Name	Frame	Arms	Code	Fabric Req.	White Price	C1 (\$13)	C2 (\$17)	C3 (\$20)	C4 (\$25)	C5 (\$35)	C6 (\$39)	C7 (\$43)	C8 (\$50)	C9 (\$61)
Venice Round	Black 4 Leg	-	VEN4b	0.8	\$139	\$149	\$153	\$155	\$159	\$167	\$170	\$173	\$179	\$188
Venice Round	Black 4 Leg	Arms (Rounded)	VEN4bA	0.8	\$165	\$175	\$179	\$181	\$185	\$193	\$196	\$199	\$205	\$214
Venice Round	Chrome 4 Leg	-	VEN4c	0.8	\$170	\$180	\$184	\$186	\$190	\$198	\$201	\$204	\$210	\$219
Venice Round	Chrome 4 Leg	Arms (Rounded)	VEN4cA	0.8	\$196	\$206	\$210	\$212	\$216	\$224	\$227	\$230	\$236	\$245
Venice Round	Black Sled	-	VENSb	0.8	\$170	\$180	\$184	\$186	\$190	\$198	\$201	\$204	\$210	\$219
Venice Round	Black Sled	Arms (Rounded)	VENSbA	0.8	\$196	\$206	\$210	\$212	\$216	\$224	\$227	\$230	\$236	\$245



Venice Linea



*



USER Up to 135kg
SIZE Back – 460W, 400H,
 Seat – 460 W, 460D, 460H
FRAME Black or Chrome, 4-leg or sled
FEATURES Stackable without arms
OPTIONS Arms
CERT. AFRDI Level 6, AFRDI Rated load, GECA
FABRIC Made to order in any fabric,
 leather or vinyl.
DISPATCH 5 to 10 working days *

VISITOR

Name	Frame	Arms	Code	Fabric Req.	White Price	C1 (\$13)	C2 (\$17)	C3 (\$20)	C4 (\$25)	C5 (\$35)	C6 (\$39)	C7 (\$43)	C8 (\$50)	C9 (\$61)
Venice Linea	Black 4 Leg	-	VENLN4b	0.8	\$149	\$159	\$163	\$165	\$169	\$177	\$180	\$183	\$189	\$198
Venice Linea	Black 4 Leg	Arms (Squared)	VENLN4bA	0.8	\$175	\$185	\$189	\$191	\$195	\$203	\$206	\$209	\$215	\$224
Venice Linea	Chrome 4 Leg	-	VENLN4c	0.8	\$180	\$190	\$194	\$196	\$200	\$208	\$211	\$214	\$220	\$229
Venice Linea	Chrome 4 Leg	Arms (Squared)	VENLN4cA	0.8	\$206	\$216	\$220	\$222	\$226	\$234	\$237	\$240	\$246	\$255
Venice Linea *	Black Sled	-	VENLNSb	0.8	\$180	\$190	\$194	\$196	\$200	\$208	\$211	\$214	\$220	\$229
Venice Linea *	Black Sled	Arms (Squared)	VENLNSbA	0.8	\$206	\$216	\$220	\$222	\$226	\$234	\$237	\$240	\$246	\$255

Venice Beam



USER Up to 135kg per seat
SIZE Back - 460W x 400H
 Seat - 460W x 460D x 460H
 Available in 2, 3, 4, and 5 seaters.
CERT. GECA, AFRDI
FABRIC Optional seat Pad upholstered in any fabric.
DISPATCH 5 to 10 working days *



VISITOR

Name	Shell	Frame	Code	Fabric Req.	White Price	C1 (\$13)	C2 (\$17)	C3 (\$20)	C4 (\$25)	C5 (\$35)	C6 (\$39)	C7 (\$43)	C8 (\$50)	C9 (\$61)
Venice Beam	Round	2 Seater	VENBM2	1.6	\$433	\$454	\$460	\$465	\$473	\$489	\$495	\$502	\$513	\$531
Venice Beam	Round	3 Seater	VENBM3	2.4	\$522	\$553	\$563	\$570	\$582	\$606	\$616	\$625	\$642	\$668
Venice Beam	Round	4 Seater	VENBM4	3.2	\$614	\$656	\$668	\$678	\$694	\$726	\$739	\$752	\$774	\$809
Venice Beam	Round	5 Seater	VENBM5	4	\$693	\$745	\$761	\$773	\$793	\$833	\$849	\$865	\$893	\$937
Venice Beam	Linea	2 Seater	VENLNB2	1.6	\$454	\$475	\$481	\$486	\$494	\$510	\$516	\$523	\$534	\$552
Venice Beam	Linea	3 Seater	VENLNB3	2.4	\$546	\$577	\$587	\$594	\$606	\$630	\$640	\$649	\$666	\$692
Venice Beam	Linea	4 Seater	VENLNB4	3.2	\$636	\$678	\$690	\$700	\$716	\$748	\$761	\$774	\$796	\$831
Venice Beam	Linea	5 Seater	VENLNB5	4	\$716	\$768	\$784	\$796	\$816	\$856	\$872	\$888	\$916	\$960
Venice Beam Option	Optional Venice "Bolt Down" Beam (set of 2)		VENOpBMBLT	N/A	\$57	-	-	-	-	-	-	-	-	-
Venice Beam Option	Optional Venice Beam "Inverted V Leg" Frame (set of 2)		VENOpBMINV	N/A	\$57	-	-	-	-	-	-	-	-	-

Venice Bariatric



USER Up to 226kg
SIZE 790W x 460D
FABRIC Made to order in any fabric, leather, or vinyl
DISPATCH 5 to 10 working days *

Name	Frame	Arms	Code	Fabric Req.	White Price	C1 (\$13)	C2 (\$17)	C3 (\$20)	C4 (\$25)	C5 (\$35)	C6 (\$39)	C7 (\$43)	C8 (\$50)	C9 (\$61)
Bariatric	4 leg	Arms	BARIATRIC	1.9	\$394	\$419	\$426	\$432	\$442	\$461	\$468	\$476	\$489	\$510

Soft Seating



Annette



SIZE	500W x 330H x 450D 460 Seat H
SHELL	Metal framework, entirely moulded in cold-cure polyurethane.
BASE	4-leg timber base, 4-leg polished steel base, polished steel disk swivel
OPTIONS	Stained legs for projects. Two tone fabric design
CERT.	FSC
FABRIC	Made to order in any fabric, leather, or vinyl.*
DISPATCH	4-6 weeks *



Name	Base	Code	Fabric Req.	White Price	C1 (\$13)	C2 (\$17)	C3 (\$20)	C4 (\$25)	C5 (\$35)	C6 (\$39)	C7 (\$43)	C8 (\$50)	C9 (\$61)
Annette	Chrome Disc D1	ANNETTED1	1.7	\$684	\$706	\$712	\$718	\$726	\$743	\$750	\$757	\$769	\$787
Annette	Chrome 4-point P10	ANNETTEP10	1.7	\$684	\$706	\$712	\$718	\$726	\$743	\$750	\$757	\$769	\$787
Annette	Alloy 5-star, Castor Base	ANNETTE5STALY	1.7	\$697	\$719	\$726	\$731	\$740	\$757	\$764	\$770	\$782	\$801
Annette	Timber L5	ANNETTEL5	1.7	\$731	\$753	\$760	\$765	\$773	\$790	\$797	\$804	\$816	\$835

Nora



SIZE	750W x 950H x 800D x 420 Seat H.
SHELL	Metal framework, entirely moulded in cold-cure polyurethane.
BASE	4-leg timber base, 4-pt base, sled base, Disc base
OPTIONS	Stained legs for projects. Two tone fabric design
CERT.	FSC
FABRIC	Made to order in any fabric, leather, or vinyl.*
DISPATCH	4-6 weeks *



Name	Base	Code	Fabric Req.	White Price	C1 (\$13)	C2 (\$17)	C3 (\$20)	C4 (\$25)	C5 (\$35)	C6 (\$39)	C7 (\$43)	C8 (\$50)	C9 (\$61)
Nora	Sled Base S7	NORAS7	3	\$910	\$949	\$961	\$970	\$985	\$1015	\$1027	\$1039	\$1060	\$1093
Nora	Chrome Disc D9	NORAD9	3	\$923	\$962	\$974	\$983	\$998	\$1028	\$1040	\$1052	\$1073	\$1106
Nora	Timber 4-Leg L25	NORAL25	3	\$923	\$962	\$974	\$983	\$998	\$1028	\$1040	\$1052	\$1073	\$1106
Nora	Swivel 4-Star R13	NORAR13	3	\$949	\$988	\$1000	\$1009	\$1024	\$1054	\$1066	\$1078	\$1099	\$1132

Brek



SIZE 610W x 810H x 610D x 460 Seat H.
Adjustable Height for 5 star base.

SHELL Metal framework, entirely moulded
in cold-cure polyurethane.

BASE 4-leg timber base, sled base or
5-star high-arch alloy castor base

OPTIONS Stained legs for projects.
Two tone fabric design

CERT. FSC

FABRIC Made to order in any fabric,
leather, or vinyl.*

DISPATCH 4-6 weeks *



SOFT

Name	Base	Code	Fabric Req.	White Price	C1 (\$13)	C2 (\$17)	C3 (\$20)	C4 (\$25)	C5 (\$35)	C6 (\$39)	C7 (\$43)	C8 (\$50)	C9 (\$61)
Brek	Black 5-star, Castor Base	BREK5STBLK	1.6	\$599	\$619	\$626	\$631	\$639	\$655	\$661	\$667	\$679	\$696
Brek	4-Point P13	BREKP13	1.6	\$599	\$619	\$626	\$631	\$639	\$655	\$661	\$667	\$679	\$696
Brek	Sled S5	BREKS5	1.6	\$599	\$619	\$626	\$631	\$639	\$655	\$661	\$667	\$679	\$696
Brek	Chrome Disc D1	BREKD1	1.6	\$637	\$658	\$665	\$669	\$677	\$693	\$700	\$706	\$717	\$735
Brek	Alloy 5-star, Castor Base	BREK5STALY	1.6	\$637	\$658	\$665	\$669	\$677	\$693	\$700	\$706	\$717	\$735
Brek	Timber 4-Leg L23	BREKL23	1.6	\$694	\$715	\$721	\$726	\$734	\$750	\$757	\$763	\$774	\$792

Chi



SIZE 530W (Single) x 530W x 700D x 800H
(Two Seater 1060W) (Three Seater 1570W)

OPTIONS Leg/feet options
Bosari Brushed Aluminum as Standard

FABRIC Made to order in any fabric, leather, or vinyl.*

DISPATCH 4-6 weeks *



Name	No. of Seats	Arms	Code	Fabric Req.	White Price	C1 (\$13)	C2 (\$17)	C3 (\$20)	C4 (\$25)	C5 (\$35)	C6 (\$39)	C7 (\$43)	C8 (\$50)	C9 (\$61)
Chi Single Seater	1 Seat	No Arms	CHI01	2.5	\$446	\$478	\$488	\$496	\$508	\$533	\$543	\$553	\$571	\$598
Chi Two Seater	2 Seat	No Arms	CHI02	4	\$668	\$720	\$736	\$748	\$768	\$808	\$824	\$840	\$868	\$912
Chi Three Seater	3 Seat	No Arms	CHI03	6	\$891	\$969	\$993	\$1011	\$1041	\$1101	\$1125	\$1149	\$1191	\$1257

Chill



SIZE 730W (Single) x 700D x 800H x 450 Seat H.
(Two Seater 1260W) (Three Seater 1770W)

OPTIONS Leg/feet options

FABRIC Made to order in any fabric, leather, or vinyl.*

DISPATCH 4-6 weeks *



Name	No. of Seats	Arms	Code	Fabric Req.	White Price	C1 (\$13)	C2 (\$17)	C3 (\$20)	C4 (\$25)	C5 (\$35)	C6 (\$39)	C7 (\$43)	C8 (\$50)	C9 (\$61)
Chill Single Seater	1 Seat	Arms	CHL01	3.5	\$808	\$854	\$868	\$878	\$896	\$931	\$945	\$959	\$983	\$1022
Chill Two Seater	2 Seat	Arms	CHL02	5.0	\$1030	\$1095	\$1115	\$1130	\$1155	\$1205	\$1225	\$1245	\$1280	\$1335
Chill Three Seater	3 Seat	Arms	CHL03	7.0	\$1253	\$1344	\$1372	\$1393	\$1428	\$1498	\$1526	\$1554	\$1603	\$1680

Countess



SIZE 740W x 905H x 490D x 390 Seat H.
SHELL Metal framework, entirely moulded in cold-cure polyurethane.
BASE 4 point chrome base
OPTIONS Ottoman - 370H x 520D x 520W
FABRIC Cashmere Grey Only
DISPATCH Next-day available via CSXPRESS



Name	Type	Upholstery	Code	White Price
Countess 4-Star (Swivel)	Armchair	Charcoal Fabric Only	COUNTESS	\$678
Countess Footrest	Footrest	Charcoal Fabric Only	COUNTESSFTSTL	\$286

Daisy



SIZE 470W x 440D x 440 Seat H.
Overall 650W X 810H
SHELL Metal framework, entirely moulded in cold-cure polyurethane.
BASE 4-Star base
FABRIC Cashmere Grey Only
DISPATCH Next-day available via CSXPRESS



Name	Base	Upholstery	Arms	Code	White Price
Daisy	4-Star (Swivel)	Charcoal Fabric Only	Arms	DAISY	\$402

Iris



SIZE 650W x 770H x 440D x 440 Seat H.
SHELL Metal framework, entirely moulded in cold-cure polyurethane.
BASE Chrome sled base
FABRIC Cashmere Grey Only
DISPATCH Next-day available via CSXPRESS



Name	Base	Upholstery	Code	White Price
Iris	Sled Base	Charcoal Fabric Only	IRIS	\$444

Drop



SIZE (Single 820W) (Two Seater 1400W) (Three Seater 1900W) x 760D x 700H x 460 Seat H.

OPTIONS Leg/feet options, with and without arms.

FABRIC Made to order in any fabric, leather, or vinyl.*

DISPATCH 4-6 weeks *



Name	Base	No. of Seats	Code	Fabric Req.	White Price	C1 (\$13)	C2 (\$17)	C3 (\$20)	C4 (\$25)	C5 (\$35)	C6 (\$39)	C7 (\$43)	C8 (\$50)	C9 (\$61)
Drop Single Seater	Sled Base	1 Seat	DRP01	4	\$1092	\$1144	\$1160	\$1172	\$1192	\$1232	\$1248	\$1264	\$1292	\$1336
Drop Two Seater	Sled Base	2 Seat	DRP02	5.0	\$1427	\$1492	\$1512	\$1527	\$1552	\$1602	\$1622	\$1642	\$1677	\$1732
Drop Three Seater	Sled Base	3 Seat	DRP03	7.0	\$1829	\$1920	\$1948	\$1969	\$2004	\$2074	\$2102	\$2130	\$2179	\$2256

Evie-Flex

New



SIZE 610W x 500D x 730H Overall Height, 460H Seat Height

FABRIC Made to order in any fabric, leather, or vinyl.*

DISPATCH 4-6 weeks *



Name	Code	Fabric Req.	White Price	C1 (\$13)	C2 (\$17)	C3 (\$20)	C4 (\$25)	C5 (\$35)	C6 (\$39)	C7 (\$43)	C8 (\$50)	C9 (\$61)
Evie Flex	EVFPP	1.4	\$492	\$511	\$516	\$520	\$527	\$541	\$547	\$553	\$562	\$578

Flow



STRAIGHT 1872W x 450D x 450H
With back 750H

CURVED 1431W x 450D x 430 Seat H,
750 Back H, With back 2008H

FABRIC Made to order in any fabric,
leather, or vinyl.*

DISPATCH 4-6 weeks *



Name	Base	Code	Fabric Req.	White Price	C1 (\$13)	C2 (\$17)	C3 (\$20)	C4 (\$25)	C5 (\$35)	C6 (\$39)	C7 (\$43)	C8 (\$50)	C9 (\$61)
Flow Curve	Without back	OTTFLOWCrv	3.2	\$460	\$501	\$514	\$524	\$540	\$572	\$585	\$597	\$620	\$655
Flow Curve	With back	OTTFLOWCrvBk	5.6	\$835	\$908	\$930	\$947	\$975	\$1031	\$1053	\$1076	\$1115	\$1177
Flow Straight	Without back	OTTFLOWSt	3.9	\$481	\$531	\$547	\$559	\$578	\$617	\$633	\$648	\$676	\$719
Flow Straight	With back	OTTFLOWStBk	5.1	\$708	\$775	\$795	\$810	\$836	\$887	\$907	\$928	\$963	\$1020

SOFT

Foam BeanBags



SIZE Tear Drop - 750W x 750D
 Chair Bag - 780W x 900D x 700H
 Crash Pad - 1300W x 900D
 Party Pod - 1800W x 1200D
BASE CS comfort foam filling for longevity and softness.
FABRIC Made to order in any fabric, leather, or vinyl.*
DISPATCH 4-6 weeks *



Party Pod



Tear Drop



Crash Pad

Name	Code	Fabric Req.	White Price	C1 (\$13)	C2 (\$17)	C3 (\$20)	C4 (\$25)	C5 (\$35)	C6 (\$39)	C7 (\$43)	C8 (\$50)	C9 (\$61)
Tear Drop	FOBBB	2.8	\$449	\$485	\$496	\$505	\$519	\$547	\$558	\$569	\$589	\$620
Chair Bag	FOBCB	2.8	\$464	\$501	\$512	\$520	\$534	\$562	\$573	\$585	\$604	\$635
Crash Pad	FOBCP	3.4	\$509	\$554	\$567	\$577	\$594	\$628	\$642	\$656	\$679	\$717
Party Pod	FOBPP	7.2	\$871	\$965	\$994	\$1015	\$1051	\$1123	\$1152	\$1181	\$1231	\$1310

SOFT

Highway



SIZE (Single 540W) (Two Seater 1200W)
(Three Seater 1800W)
x 750D 450 Seat H. Overall 810H

BASE Natural and dark stained timber legs

CERT. FSC

FABRIC Made to order in any fabric, leather, or vinyl.*

DISPATCH 4-6 weeks *



Name	Code	Fabric Req.	White Price	C1 (\$13)	C2 (\$17)	C3 (\$20)	C4 (\$25)	C5 (\$35)	C6 (\$39)	C7 (\$43)	C8 (\$50)	C9 (\$61)
Highway Single Seater	HIGHWAY01	2.9	\$857	\$895	\$906	\$915	\$929	\$958	\$970	\$982	\$1002	\$1034
Highway Two Seater	HIGHWAY02	4	\$1067	\$1119	\$1135	\$1147	\$1167	\$1207	\$1223	\$1239	\$1267	\$1311
Highway Three Seater	HIGHWAY03	5.5	\$1367	\$1439	\$1461	\$1477	\$1505	\$1560	\$1582	\$1604	\$1642	\$1703

Malibu



SIZE (Single 540W, Overall 720W)
(Two Seater 1200W, Overall 1380W) x 500D x 810 Seat H.

OPTIONS Natural or dark stained timber base

CERT. FSC

FABRIC Made to order in any fabric, leather, or vinyl.*

DISPATCH 4-6 weeks *



Name	Code	Fabric Req.	White Price	C1 (\$13)	C2 (\$17)	C3 (\$20)	C4 (\$25)	C5 (\$35)	C6 (\$39)	C7 (\$43)	C8 (\$50)	C9 (\$61)
Malibu Single Seater	MALIBU01	2.9	\$736	\$774	\$785	\$794	\$808	\$837	\$849	\$861	\$881	\$913
Malibu Two Seater	MALIBU02	4	\$992	\$1044	\$1060	\$1072	\$1092	\$1132	\$1148	\$1164	\$1192	\$1236

Koo



SIZE (Single 620W) (Two Seater 1320W) (Three Seater 1920W) x 700D x 800H x 450 Seat H.

OPTIONS Arms, Legs, Single or two tone upholstery option.

FABRIC Made to order in any fabric, leather, or vinyl.*

DISPATCH 4-6 weeks *



SOFT

Name	Base	Arms	Code	Fabric Req.	White Price	C1 (\$13)	C2 (\$17)	C3 (\$20)	C4 (\$25)	C5 (\$35)	C6 (\$39)	C7 (\$43)	C8 (\$50)	C9 (\$61)
Koo Single Seater	Bosari Brushed Aluminium	No Arms	KOO01	2.5	\$446	\$478	\$488	\$496	\$508	\$533	\$543	\$553	\$571	\$598
Koo Two Seater	Bosari Brushed Aluminium	No Arms	KOO02	4	\$668	\$720	\$736	\$748	\$768	\$808	\$824	\$840	\$868	\$912
Koo Three Seater	Bosari Brushed Aluminium	No Arms	KOO03	6	\$891	\$969	\$993	\$1011	\$1041	\$1101	\$1125	\$1149	\$1191	\$1257

Koosh



SIZE (Single 820W) (Two Seater 1520W) (Three Seater 2120W) x 700D x 800H x 450 Seat H.

OPTIONS Arms, Legs, Single or two tone upholstery option.

FABRIC Made to order in any fabric, leather, or vinyl.*

DISPATCH 4-6 weeks *



Name	Base	Arms	Code	Fabric Req.	White Price	C1 (\$13)	C2 (\$17)	C3 (\$20)	C4 (\$25)	C5 (\$35)	C6 (\$39)	C7 (\$43)	C8 (\$50)	C9 (\$61)
Koosh Single Seater	Bosari Brushed Aluminium	Arms	KSH01	3.5	\$808	\$854	\$868	\$878	\$896	\$931	\$945	\$959	\$983	\$1022
Koosh Two Seater	Bosari Brushed Aluminium	Arms	KSH02	5.0	\$1030	\$1095	\$1115	\$1130	\$1155	\$1205	\$1225	\$1245	\$1280	\$1335
Koosh Three Seater	Bosari Brushed Aluminium	Arms	KSH03	7.0	\$1253	\$1344	\$1372	\$1393	\$1428	\$1498	\$1526	\$1554	\$1603	\$1680

Lulu



SIZE (Single Seater 820W) (Two Seater 1400W) (Three Seater 2000W)
760D x 700H x 450 Seat H.

OPTIONS Legs

CERT. FSC

FABRIC Made to order in any fabric, leather, or vinyl.*

DISPATCH 4-6 weeks *



Name	Base	No. of Seats	Code	Fabric Req.	White Price	C1 (\$13)	C2 (\$17)	C3 (\$20)	C4 (\$25)	C5 (\$35)	C6 (\$39)	C7 (\$43)	C8 (\$50)	C9 (\$61)
Lulu Single Seater	Bosari Brushed Aluminium	1 Seat	LUL01	4	\$905	\$957	\$973	\$985	\$1005	\$1045	\$1061	\$1077	\$1105	\$1149
Lulu Two Seater	Bosari Brushed Aluminium	2 Seat	LUL02	5.2	\$1184	\$1251	\$1272	\$1288	\$1314	\$1366	\$1386	\$1407	\$1444	\$1501
Lulu Three Seater	Bosari Brushed Aluminium	3 Seat	LUL03	7	\$1612	\$1703	\$1731	\$1752	\$1787	\$1857	\$1885	\$1913	\$1962	\$2039

Marcela



SIZE 590W x 780H x 570D x 460 Seat H.

SHELL Metal framework, entirely moulded in cold-cure polyurethane.

BASE 4-leg timber base

OPTIONS Stained legs for projects.

CERT. FSC

FABRIC Made to order in any fabric, leather, or vinyl.*

DISPATCH 4-6 weeks *



Name	Base	Code	Fabric Req.	White Price	C1 (\$13)	C2 (\$17)	C3 (\$20)	C4 (\$25)	C5 (\$35)	C6 (\$39)	C7 (\$43)	C8 (\$50)	C9 (\$61)
Marcela	Timber 4-leg	MARCELA	1.7	\$691	\$713	\$720	\$725	\$733	\$750	\$757	\$764	\$776	\$795

Megan



SIZE	770W x 1140H x 740D x 420 Seat H.
SHELL	Metal framework, entirely moulded in cold-cure polyurethane.
BASE	4-leg timber base, 4-pt base, sled base
OPTIONS	Stained and powder coating available for projects
CERT.	FSC
FABRIC	Made to order in any fabric, leather, or vinyl.*
DISPATCH	4-6 weeks *



Name	Base	Code	Fabric Req.	White Price	C1 (\$13)	C2 (\$17)	C3 (\$20)	C4 (\$25)	C5 (\$35)	C6 (\$39)	C7 (\$43)	C8 (\$50)	C9 (\$61)
Megan	Sled Base S7	MEGANS7	3.2	\$1279	\$1321	\$1333	\$1343	\$1359	\$1391	\$1404	\$1417	\$1439	\$1474
Megan	Timber 4-Point L21	MEGANL21	3.2	\$1337	\$1378	\$1391	\$1401	\$1417	\$1449	\$1461	\$1474	\$1497	\$1532
Megan	Swivel 4-Star R13	MEGANR13	3.2	\$1407	\$1449	\$1461	\$1471	\$1487	\$1519	\$1532	\$1545	\$1567	\$1602

Paris



SIZE	770W x 740D x 430 Seat H. Overall Seat H 420H, Arm H 670H
SHELL	Metal framework, entirely moulded in cold-cure polyurethane.
BASE	Natural timber leg, Steel swiveling base, Chrome base
OPTIONS	Stained legs for projects.
FABRIC	Made to order in any fabric, leather, or vinyl.*
DISPATCH	4-6 weeks *



Name	Base	Code	Fabric Req.	White Price	C1 (\$13)	C2 (\$17)	C3 (\$20)	C4 (\$25)	C5 (\$35)	C6 (\$39)	C7 (\$43)	C8 (\$50)	C9 (\$61)
Paris	Chrome Disc D7	PARISD7	3.2	\$1236	\$1277	\$1290	\$1300	\$1316	\$1348	\$1361	\$1373	\$1396	\$1431
Paris	Swivel 4-Star R13	PARISR13	3.2	\$1236	\$1277	\$1290	\$1300	\$1316	\$1348	\$1361	\$1373	\$1396	\$1431
Paris	Timber 4-Leg L10	PARISL10	3.2	\$1308	\$1350	\$1363	\$1372	\$1388	\$1420	\$1433	\$1446	\$1468	\$1504

Quiet Quiet Lounge + Quiet Wing



SIZE (Single 900W) (Two Seater 1500W) (Three Seater 2000W)
x 1350H x 750D x 450 Seat H.

OPTIONS Base option, Bosari Brushed Aluminum as Standard

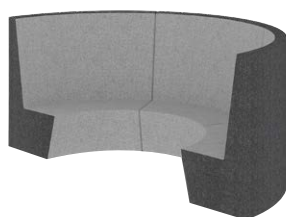
CERT. FSC

FABRIC Made to order in any fabric, leather, or vinyl.*

DISPATCH 4-6 weeks *

Name	No. of Seats	Code	Fabric Req.	White Price	C1 (\$13)	C2 (\$17)	C3 (\$20)	C4 (\$25)	C5 (\$35)	C6 (\$39)	C7 (\$43)	C8 (\$50)	C9 (\$61)
Quiet Lounge	1 Seat	QUIET1	8.0	\$1422	\$1526	\$1558	\$1582	\$1622	\$1702	\$1734	\$1766	\$1822	\$1910
Quiet Lounge	2 Seat	QUIET2	10.0	\$1896	\$2026	\$2066	\$2096	\$2146	\$2246	\$2286	\$2326	\$2396	\$2506
Quiet Lounge	3 Seat	QUIET3	12.0	\$1896	\$2525	\$2573	\$2609	\$2669	\$2789	\$2837	\$2885	\$2969	\$3101
Quiet Wing	1 seat	WING1	9.7	\$1502	\$1628	\$1666	\$1696	\$1744	\$1841	\$1880	\$1919	\$1987	\$2093
Quiet Wing	2 seat	WING2	12.5	\$1976	\$2138	\$2188	\$2226	\$2288	\$2413	\$2463	\$2513	\$2601	\$2738
Quiet Wing	3 seat	WING3	15	\$2451	\$2646	\$2706	\$2751	\$2826	\$2976	\$3036	\$3096	\$3201	\$3366

Quiet Round



SIZE 3200 outer Diameter x 750D
x 1350H (High) 850H (Low)
x 540 Seat Depth

OPTIONS Base options

FABRIC Made to order in any fabric, leather, or vinyl.*

DISPATCH 4-6 weeks *



Name	Type	Code	Fabric Req.	White Price	C1 (\$13)	C2 (\$17)	C3 (\$20)	C4 (\$25)	C5 (\$35)	C6 (\$39)	C7 (\$43)	C8 (\$50)	C9 (\$61)
Quiet Round	Low Back 850H	QUIETRNDLOW	6	\$1575	\$1653	\$1677	\$1695	\$1725	\$1785	\$1809	\$1833	\$1875	\$1941
Quiet Round	High Back 1350H	QUIETRND	8	\$1876	\$1980	\$2012	\$2036	\$2076	\$2156	\$2188	\$2220	\$2276	\$2364

Quiet 75 Quiet Wing + Ottoman New



SIZE (Single 850W) (Two Seater 1450W)
(Three Seater 1950W) (Wing 850W)
x 1350H x 760D x 450 Seat H.

OPTIONS Quiet Lounge, Quiet Wing
and other side wall designs
available. Timber feet

FABRIC Made to order in any fabric,
leather, or vinyl.*
Two colour option available

DISPATCH 4-6 weeks *

SOFT

Name	No. of Seats	Code	Fabric Req.	White Price	C1 (\$13)	C2 (\$17)	C3 (\$20)	C4 (\$25)	C5 (\$35)	C6 (\$39)	C7 (\$43)	C8 (\$50)	C9 (\$61)
Quiet75 Low	1 Seat	Q75L01	6.5	\$970	\$1055	\$1081	\$1100	\$1133	\$1198	\$1224	\$1250	\$1295	\$1367
Quiet75 Low	2 Seat	Q75L02	8	\$1354	\$1458	\$1490	\$1514	\$1554	\$1634	\$1666	\$1698	\$1754	\$1842
Quiet75 Low	3 Seat	Q75L03	9.5	\$1731	\$1855	\$1893	\$1921	\$1969	\$2064	\$2102	\$2140	\$2206	\$2311
Quiet75 High	1 Seat	Q75H01	9	\$1422	\$1539	\$1575	\$1602	\$1647	\$1737	\$1773	\$1809	\$1872	\$1971
Quiet75 High	2 Seat	Q75H02	12	\$1896	\$2052	\$2100	\$2136	\$2196	\$2316	\$2364	\$2412	\$2496	\$2628
Quiet75 High	3 Seat	Q75H03	14	\$2369	\$2551	\$2607	\$2649	\$2719	\$2859	\$2915	\$2971	\$3069	\$3223
Quiet75 Ottoman	1 Seat	Q75O01	2.7	\$633	\$668	\$678	\$687	\$700	\$727	\$738	\$749	\$768	\$797
Quiet75 Ottoman	2 Seat	Q75O02	5.5	\$798	\$869	\$891	\$908	\$935	\$990	\$1012	\$1034	\$1073	\$1133
Quiet75 Ottoman	3 Seat	Q75O03	3	\$948	\$1052	\$1084	\$1108	\$1148	\$1228	\$1260	\$1292	\$1348	\$1436

Zelig Modular System

10
YEAR

WARRANTY



ANY FABRIC



TOPS

Corner 600W x 600D x 450H
Straight 600W x 600D x 450H
Backless 600W x 600D
Table top 600W x 600D

BASE

Single Seater 600W x 600D x 420H
Two Seater 1200W x 600D x 420H
Three Seater 1800W x 600D x 420H

CERT.

FSC

DISPATCH

4-6 weeks *

Name	Type	No. of Seats	Code	Fabric Req.	White Price	C1 (\$13)	C2 (\$17)	C3 (\$20)	C4 (\$25)	C5 (\$35)	C6 (\$39)	C7 (\$43)	C8 (\$50)	C9 (\$61)
Zelig Top	Seat	-	ZELIGSTPAD	1	\$301	\$314	\$318	\$321	\$326	\$336	\$340	\$344	\$351	\$362
Zelig Top	Seat and Back	-	ZELIGSTBCKPD	1.8	\$416	\$439	\$446	\$452	\$461	\$479	\$486	\$493	\$506	\$526
Zelig Top	Corner	-	ZELIGCRN	2.1	\$498	\$525	\$533	\$540	\$550	\$571	\$580	\$588	\$603	\$626
Zelig Top	Table top	-	ZELIGTBL	N/A	\$333	-	-	-	-	-	-	-	-	-
Zelig Base	Timber Frame	1 seat	ZELIGFRM01	N/A	\$498	-	-	-	-	-	-	-	-	-
Zelig Base	Timber Frame	2 seat	ZELIGFRM02	N/A	\$602	-	-	-	-	-	-	-	-	-
Zelig Base	Timber Frame	3 seat	ZELIGFRM03	N/A	\$727	-	-	-	-	-	-	-	-	-

SOFT



Box



SIZE	450H Squared - 400, 600, 900 Rectangle - 1200 x 450 or 1500 x 600
OPTIONS	35mm fliders or 150mm Bosari leg (Please specify on order)
FABRIC	Made to order in any fabric, leather, or vinyl.*
DISPATCH	4-6 weeks *



Name	Size	Code	Fabric Req.	White Price	C1 (\$13)	C2 (\$17)	C3 (\$20)	C4 (\$25)	C5 (\$35)	C6 (\$39)	C7 (\$43)	C8 (\$50)	C9 (\$61)
Box	450W x 450D x 450H	OTTSTAY	1.3	\$232	\$249	\$254	\$258	\$265	\$278	\$283	\$288	\$297	\$311
Box Square	600 x 600 x 450H on 35mm glide	OTTBOX66 GLD	1.5	\$249	\$268	\$274	\$279	\$286	\$301	\$307	\$313	\$324	\$340
Box Square	600 x 600 x 450H on 150mm Bosari Leg	OTTBOX66 LG	1.5	\$276	\$296	\$302	\$306	\$314	\$329	\$335	\$341	\$351	\$368
Box Rectangle	1200 x 450 x 450H on 35mm glide	OTTBOX1245 GLD	2.4	\$290	\$322	\$331	\$338	\$350	\$374	\$384	\$394	\$410	\$437
Box Rectangle	1200 x 450 x 450H on 150mm Bosari Leg	OTTBOX1245 LG	2.4	\$318	\$349	\$359	\$366	\$378	\$402	\$412	\$421	\$438	\$464
Box Rectangle	1500 x 600 x 450H on 35mm glide	OTTBOX1560 GLD	3.1	\$350	\$390	\$403	\$412	\$427	\$458	\$471	\$483	\$505	\$539
Box Rectangle	1500 x 600 x 450H on 150mm Bosari Leg	OTTBOX1560 LG	3.1	\$377	\$418	\$430	\$439	\$455	\$486	\$498	\$511	\$532	\$566
Box Rectangle	1800 x 600 x 450H on 35mm glide	OTTBOX1860 GLD	3.8	\$452	\$502	\$517	\$528	\$547	\$585	\$600	\$616	\$642	\$684
Box Rectangle	1800 x 600 x 450H on 150mm Bosari Leg	OTTBOX1860 LG	3.8	\$481	\$530	\$545	\$557	\$576	\$614	\$629	\$644	\$671	\$713
Box Rectangle	2100 x 600 x 450H on 35mm glide or 150mm	OTTBOX2160 GLD	4.4	\$510	\$568	\$585	\$598	\$620	\$664	\$682	\$700	\$730	\$779
Box Rectangle	2100 x 600 x 450H on 150mm Bosari Leg	OTTBOX2160 LG	4.4	\$539	\$596	\$614	\$627	\$649	\$693	\$711	\$728	\$759	\$807
Box Rectangle	1800 x 750 x 450H on 35mm glide or 150mm	OTTBOX1875 GLD	3.8	\$554	\$604	\$619	\$630	\$649	\$687	\$703	\$718	\$744	\$786
Box Rectangle	1800 x 750 x 450H on 150mm Bosari Leg	OTTBOX1875 LG	3.8	\$582	\$631	\$647	\$658	\$677	\$715	\$730	\$745	\$772	\$814

SOFT

Bunya New



SIZE 450H or 600H, 450W ,
900W or 1350W
FABRIC Made to order in any fabric,
leather, or vinyl.*
DISPATCH 4-6 weeks *



Name	Size	Code	Fabric Req.	White Price	C1 (\$13)	C2 (\$17)	C3 (\$20)	C4 (\$25)	C5 (\$35)	C6 (\$39)	C7 (\$43)	C8 (\$50)	C9 (\$61)
Bunya	450W x 450D x 450H	OTTBUN454545	1.5	\$343	\$363	\$369	\$373	\$381	\$396	\$402	\$408	\$418	\$435
Bunya	900W x 450D x 450H	OTTBUN459045	2	\$443	\$469	\$477	\$483	\$493	\$513	\$521	\$529	\$543	\$565
Bunya	1350W x 450D x 450H	OTTBUN4513545	3	\$443	\$547	\$559	\$568	\$583	\$613	\$625	\$637	\$658	\$691
Bunya High	600W x 600D x 600H	OTTBUN606060	2	\$430	\$456	\$464	\$470	\$480	\$500	\$508	\$516	\$530	\$552

Clover



SIZE 850 diameter x 450 Seat H.
FABRIC Made to order in any fabric,
leather, or vinyl.*
DISPATCH 4-6 weeks *



Name	Size	Code	Fabric Req.	White Price	C1 (\$13)	C2 (\$17)	C3 (\$20)	C4 (\$25)	C5 (\$35)	C6 (\$39)	C7 (\$43)	C8 (\$50)	C9 (\$61)
Clover Medium	700Dia x 450H (3 x cut-out)	OTTCLO700	2.7	\$428	\$463	\$474	\$482	\$495	\$522	\$533	\$544	\$563	\$593
Clover Large	850Dia x 450H (3 x cut-out)	OTTCLO850	2.8	\$457	\$493	\$504	\$513	\$527	\$555	\$566	\$577	\$597	\$627

Honeycomb



SIZE 450, 600, 900 diameter
FABRIC Made to order in any fabric, leather, or vinyl.*
DISPATCH 4-6 weeks *



SOFT

Name	Size	Code	Fabric Req.	White Price	C1 (\$13)	C2 (\$17)	C3 (\$20)	C4 (\$25)	C5 (\$35)	C6 (\$39)	C7 (\$43)	C8 (\$50)	C9 (\$61)
Honeycomb Small	450mm ø	OTTHC450	1.5	\$252	\$271	\$277	\$282	\$289	\$304	\$310	\$316	\$327	\$343
Honeycomb Medium	600mm ø	OTTHC600	1.7	\$297	\$319	\$326	\$331	\$340	\$357	\$363	\$370	\$382	\$401
Honeycomb Large	900mm ø	OTTHC900	2.9	\$387	\$425	\$437	\$445	\$460	\$489	\$500	\$512	\$532	\$564

Pie & Pac



SIZE 450H, 485ø
OPTIONS 35mm glides
FABRIC Made to order in any fabric, leather, or vinyl.*
DISPATCH 4-6 weeks *



Pac Shape

Name	Size	Code	Fabric Req.	White Price	C1 (\$13)	C2 (\$17)	C3 (\$20)	C4 (\$25)	C5 (\$35)	C6 (\$39)	C7 (\$43)	C8 (\$50)	C9 (\$61)
Pie	485mm Radius x 450h (Suits a 1000dia X-base table)	OTTPIE485	1.3	\$241	\$258	\$263	\$267	\$273	\$286	\$292	\$297	\$306	\$320
Pac	700Dia x 450H (has cut-out)	OTTPAC700	1.8	\$300	\$324	\$331	\$336	\$345	\$363	\$371	\$378	\$390	\$410

Pebble



SIZE All 450H, 450Ø, 600Ø, 900Ø or 1200Ø diameter.
FABRIC Made to order in any fabric, leather, or vinyl.*
DISPATCH 4-6 weeks *



Name	Size	Code	Fabric Req.	White Price	C1 (\$13)	C2 (\$17)	C3 (\$20)	C4 (\$25)	C5 (\$35)	C6 (\$39)	C7 (\$43)	C8 (\$50)	C9 (\$61)
Pebble Small	450mm Ø	OTTPEB450	1.5	\$271	\$290	\$296	\$301	\$308	\$323	\$329	\$335	\$346	\$362
Pebble Medium	600mm Ø	OTTPEB600	1.7	\$321	\$343	\$350	\$355	\$364	\$381	\$388	\$394	\$406	\$425
Pebble Large	900mm Ø	OTTPEB900	2.9	\$410	\$448	\$460	\$468	\$483	\$512	\$523	\$535	\$555	\$587
Pebble Extra-large	1200mm Ø	OTTPEB1200	3.1	\$473	\$513	\$526	\$535	\$551	\$582	\$594	\$606	\$628	\$662

Python/Cut Snake



SIZE 450H, 1280 x 450D (Quarter circle)
OPTIONS 35mm glides or 150mm Bosari leg (Please specify on order)
FABRIC Made to order in any fabric, leather, or vinyl.*
DISPATCH 4-6 weeks *



Name	Size	Code	Fabric Req.	White Price	C1 (\$13)	C2 (\$17)	C3 (\$20)	C4 (\$25)	C5 (\$35)	C6 (\$39)	C7 (\$43)	C8 (\$50)	C9 (\$61)
Snake	Qtr Circle - 1280 x 450D x 450H (outer 1800dia)	OTTCUTSNK	2.4	\$418	\$449	\$459	\$466	\$478	\$502	\$512	\$521	\$538	\$564
Python	Qtr Circle - 600deep (outer is 2400dia)	OTTPYTH	4	\$501	\$553	\$569	\$581	\$601	\$641	\$657	\$673	\$701	\$745

Round



SIZE 450H x 450Ø, 600Ø, 900Ø
FABRIC Made to order in any fabric, leather, or vinyl.*
DISPATCH 4-6 weeks *



SOFT

Name	Size	Code	Fabric Req.	White Price	C1 (\$13)	C2 (\$17)	C3 (\$20)	C4 (\$25)	C5 (\$35)	C6 (\$39)	C7 (\$43)	C8 (\$50)	C9 (\$61)
Round Drum	450mm Ø	OTTSIT	1.5	\$243	\$263	\$269	\$273	\$281	\$296	\$302	\$308	\$318	\$335
Round Medium	600mm Ø	OTTRND600	1.7	\$286	\$308	\$315	\$320	\$329	\$346	\$352	\$359	\$371	\$390
Round Large	900mm Ø	OTTRND900	2.9	\$383	\$421	\$432	\$441	\$455	\$484	\$496	\$508	\$528	\$560

Robot



SIZE 450H x 450Ø, 600Ø, 900Ø
FABRIC Made to order in any fabric, leather, or vinyl.*
DISPATCH 4-6 weeks *



Name	Size	Code	Fabric Req.	White Price	C1 (\$13)	C2 (\$17)	C3 (\$20)	C4 (\$25)	C5 (\$35)	C6 (\$39)	C7 (\$43)	C8 (\$50)	C9 (\$61)
Robot Small	500mm Ø	OTTROB50	1.6	\$327	\$348	\$354	\$359	\$367	\$383	\$389	\$396	\$407	\$424
Robot Medium	750mm Ø	OTTROB75	1.9	\$410	\$435	\$443	\$448	\$458	\$477	\$484	\$492	\$505	\$526
Robot Large	900mm Ø	OTTROB90	2.2	\$494	\$523	\$531	\$538	\$549	\$571	\$580	\$589	\$604	\$628

Triangle



SIZE 600W
FABRIC Made to order in any fabric, leather, or vinyl.*
DISPATCH 4-6 weeks *



Name	Size	Code	Fabric Req.	White Price	C1 (\$13)	C2 (\$17)	C3 (\$20)	C4 (\$25)	C5 (\$35)	C6 (\$39)	C7 (\$43)	C8 (\$50)	C9 (\$61)
Triangle	600 x 600 x 600 x 450H	OTTTRI60	1.2	\$243	\$259	\$264	\$267	\$273	\$285	\$290	\$295	\$303	\$316

Wave



SIZE 1500W x 600D x 450H
FABRIC Made to order in any fabric, leather, or vinyl.*
DISPATCH 4-6 weeks *



Name	Size	Code	Fabric Req.	White Price	C1 (\$13)	C2 (\$17)	C3 (\$20)	C4 (\$25)	C5 (\$35)	C6 (\$39)	C7 (\$43)	C8 (\$50)	C9 (\$61)
Wave	1500L x 600D x 450H	OTTWAVE	3.2	\$613	\$654	\$667	\$677	\$693	\$725	\$738	\$750	\$773	\$808

Soft Seating Option

Name	Base	Code	Fabric Req.	White Price									
Soft Seating option Base and Legs	Bosari Brushed Aluminium	OPLGBsAl	N/A	\$58	-	-	-	-	-	-	-	-	-
Soft Seating option Base and Legs	Bosari Black Nickel	OPLGBsBk	N/A	\$97	-	-	-	-	-	-	-	-	-
Soft Seating option Base and Legs	Timber Round	OPLGTRd	N/A	\$35	-	-	-	-	-	-	-	-	-
Soft Seating option Base and Legs	Timber Square	OPLGTSq	N/A	\$35	-	-	-	-	-	-	-	-	-
Soft Seating option Base and Legs	Stainless Steel 4-leg	SSFRM4leg1	N/A	P.O.A	-	-	-	-	-	-	-	-	-
Soft Seating option Base and Legs	Stainless Steel 4-leg	SSFRM4leg2	N/A	P.O.A	-	-	-	-	-	-	-	-	-
Soft Seating option Base and Legs	Stainless Steel 4-leg	SSFRM4leg3	N/A	P.O.A	-	-	-	-	-	-	-	-	-
Soft Seating option Base and Legs	Stainless Steel Sled	SSFRMSId	N/A	\$187	-	-	-	-	-	-	-	-	-

SOFT



Components Sold separately

Name	Code	Price
Adjustable Multidirectional Alloy Arms (set)	CompArmAdjMDALL	\$86
Adjustable Multidirectional Black Arms (set)	CompArmAdjMDBlk	\$76
Adjustable Black Arm (set)	CompArmAdjSetBlk	\$59
Slope Adjustable arm- Black or White	comparmslpbk/wh	\$58
Plain chair bags (1 x roll of 250)	CompChBg	\$270
Alloy 5-Star Base	Comp5BsALL	\$65
Hi Arch Alloy 5-Star Base	Comp5BsHiALL	\$65
Hi Arch Black Plastic 5-Star Base	Comp5BsHiBLK	\$43
Standard 5-star base + Standard castors	Comp5BsSET	\$32
Standard 5-star base	Comp5BsStd	\$27
Brake/ Manual Lock Castor set	CompCstBRK	\$27
Stand Lock Castor set	CompCstLkSTSET	\$26
Friction (soft tyre) Castor set	CompCstFRC	\$27
Glide set	CompCstGLD	\$16
Heavy Duty 60mm Castor Set	CompCstHD60	\$16
Sit & Lock Castor Set	CompCstLckSIT	\$27
Soft Tyre Castor Set	CompCstSFT	\$19
Standard Castor Set	CompCstStdSET	\$16
Draft Kit- Black Ring & 270 gas lift	CompDraftKitBlk	\$70
Heavy Duty draft kit- 510 dia chrome draft ring, heavy duty 270 gas lift, heavy duty base	CompDraftKitHD	\$86

Components Sold separately

Name	Code	Price
Draft Ring Only 457 dia (Black)	CompDraftRingBlk	\$54
Draft Ring Only 510dia (Chrome)	CompDraftRingChr	\$65
Mini 80 Gas Strut	CompGas080	\$24
Short 100 Gas Strut	CompGas100	\$23
Standard 140 Gas Strut	CompGas140	\$24
Mid 200 Gas Strut	CompGas200	\$25
Draft 270 Gas Strut	CompGas270	\$30
Standard Gas Strut + Cover	CompGasSet	\$30
HD Mechanism - 2 lever - Height and Back Tilt	CompHDMech2lv	\$46
HD Mechanism - 3 lever - Height, seat and back Tilt	CompHDMech3lv	\$49
Standard Mechanism - 2 lever - Height and Back Tilt	CompMech2lv	\$36
Standard Mechanism - 3 lever - Height, seat and back Tilt	CompMech3lv	\$49
Front Pivot/ Knee Tilt 5 pt locking mech	CompMechPivTlt5Lock	\$49
Synchron Mechanism	CompMechSync	\$59
CSDelivery- Direct to client including placement and rubbish removal- Minimum Fee of \$130	CSDel - Install	\$21
CSDelivery- Ground Level. Direct to door. Price per chair. Minimum Fee of \$65	CSDel - Metro	\$13