



SALES REPORT

Selecione a Data

01/09/2013

01/12/2014



R\$ 118,73 Mi

Total de Vendas

1 Mi

Unidades Vendidas

101,83 Mi

Soma de COGS

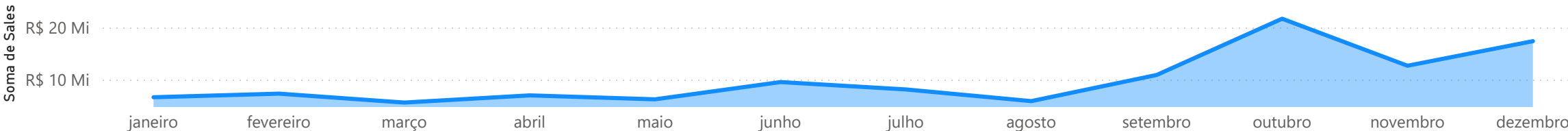
9,21 Mi

Total de Desconto

R\$ 16,89 Mi

Lucro Total

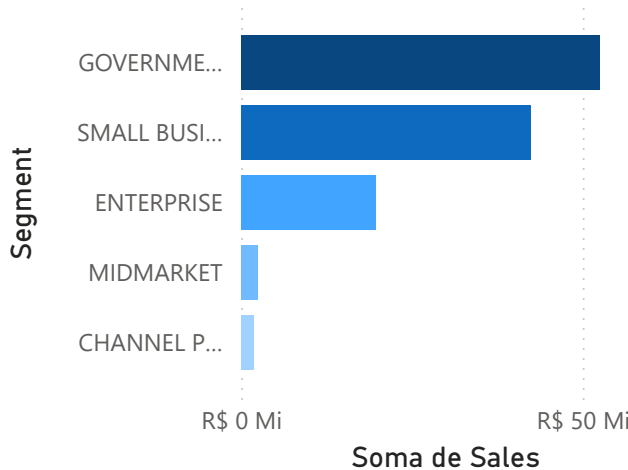
Soma de Sales por Mês



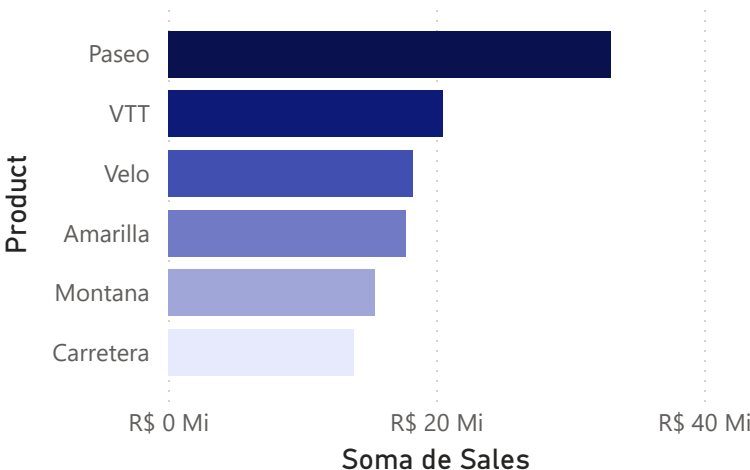
Sales x Segment

Bar Chart

Pie Chart



Sales x Product



Sales x Country

Maps Chart

Treemap...






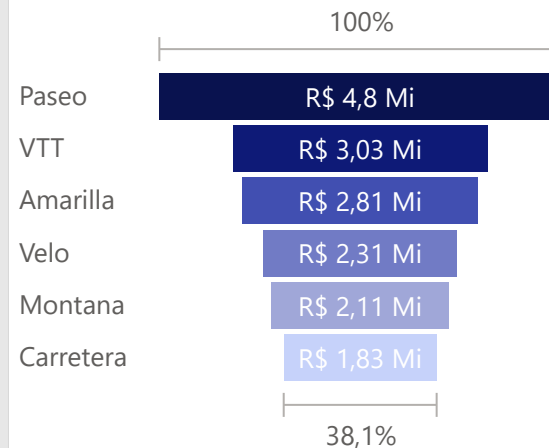
Report de Lucro Detalhado

2013


2014

 +
Soma de Profit
R\$ 16.893.702,26

Soma de Profit por Product



Soma de Profit por Segment



Soma de Profit por Trimestre

