

# **SDM COLLEGE OF ENGINEERING AND TECHNOLOGY**

Dhavalagiri, Dharwad-580002, Karnataka, India

## **DEPARTMENT OF COMPUTER SCIENCE AND ENGINEERING**

**A Report on:**

### **ClickUp – A Project Management tool**

**COURSE CODE: 22UCSE421**

**COURSE TITLE: Project Management Tools SEMESTER: IV**

**COURSE TEACHER: Dr.S.B.Kulkarni**

**[ Academic Year- 2024-25]**

**Submitted By:**

**ISHA U PRABHU USN: 2SD23CS038**

**ISHANK KUMAR USN: 2SD23CS039**

**JAYALAKSHMI USN:2SD23CS040**

**KARAN KUMBAR USN: 2SD23CS041**

<b>Sl.NO</b>	<b>TABLE OF CONTENT</b>	<b>PG.NO</b>
<b>1</b>	<b>About ClickUp</b>	<b>3</b>
<b>2</b>	<b>Purpose and benefits of ClickUp</b>	<b>3-4</b>
<b>3</b>	<b>ClickUp features</b>	<b>4-5</b>
<b>4</b>	<b>Installation and setup</b>	<b>5-6</b>
<b>5</b>	<b>Limitations of ClickUp</b>	<b>7</b>
<b>6</b>	<b>Conclusion</b>	<b>8</b>

## **About ClickUp:**

### **Introduction to ClickUp:**

ClickUp is a powerful, cloud-based project management and productivity tool designed to help individuals and teams organize their work in one centralized platform. It offers a wide range of features such as task and project management, document collaboration, time tracking, goal setting, and workflow automation. Users can switch between various views like lists, boards (Kanban), calendars, and Gantt charts to manage their tasks based on their preferred workflow.

ClickUp is highly customizable, allowing teams to tailor it to fit different industries and work styles. It supports real-time collaboration, making it easy for team members to communicate, share files, and stay aligned on project progress. With integration support for tools like Slack, Google Drive, Zoom, and GitHub, ClickUp enhances efficiency by reducing the need to switch between multiple platforms. Whether for managing personal to-dos, team projects, or company-wide initiatives, ClickUp serves as an all-in-one solution to boost productivity and streamline operations.

### **Purpose of ClickUp:**

The primary purpose of ClickUp is :

- To serve as an all-in-one productivity platform that helps individuals and teams **plan, organize, and collaborate** on work more efficiently.
- It is designed to manage tasks, projects, documents, goals, and workflows within a single tool.
- Reduces the need to switch between multiple apps and improving overall productivity.

### **Benefits of ClickUp:**

- **Centralized Workspace:** Combines task management, documentation, time tracking, goal setting, and communication in one platform.
- **Improved Productivity:** Automation and custom workflows save time and reduce repetitive manual work.
- **Customizability:** Users can tailor views, dashboards, fields, and statuses according to their workflow.

- **Real-Time Collaboration:** Teams can comment on tasks, tag members, and share documents to stay aligned.
- **Multiple Project Views:** Includes List, Board, Calendar, Gantt, and Timeline views to suit different planning styles.
- **Progress Tracking:** Built-in tools for tracking goals, performance, and workload help in effective project monitoring.
- **Integration Support:** Seamlessly connects with tools like Slack, Zoom, Google Drive, GitHub, and more for a smooth workflow.

## **ClickUp Features:**

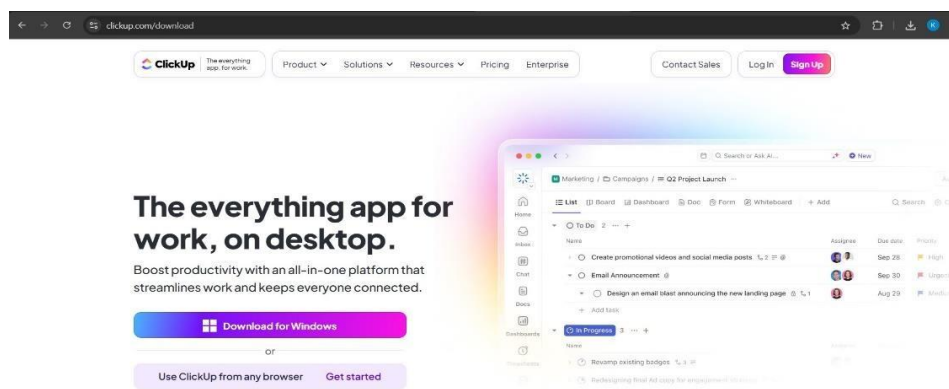
- **Task Management:**
  - Create, assign, prioritize, and track tasks with due dates, checklists, and attachments.
- **Multiple Views:**
  - View projects in List, Board (Kanban), Calendar, Gantt chart, Timeline, and more based on preference.
- **Docs & Wikis:**
  - Create and collaborate on documents, notes, and internal wikis directly within ClickUp.
- **Time Tracking:**
  - Track time spent on tasks manually or using built-in timers; supports time estimates and reporting.
- **Goals & Milestones:**
  - Set measurable goals and link them to tasks to track progress toward key objectives.
- **Automation:**
  - Automate repetitive tasks using custom rules and triggers (e.g., move task when status changes).
- **Dashboards:**
  - Visualize project data and team performance through customizable widgets and charts.

- **Custom Fields:**
  - Add additional fields to tasks (like priority, status, client name) to fit specific workflows.
- **Reminders & Notifications:**
  - Set personal reminders and get notified of task updates in real-time.
- **Collaboration Tools:**
  - Use comments, mentions, file sharing, and real-time editing to work together efficiently.
- **Recurring Tasks:**
  - Set tasks to repeat daily, weekly, or custom schedules to handle ongoing work.
- **Workload View:**
  - Manage team capacity by viewing who is over or under-assigned.
- **Integrations:**
  - Connect with apps like Slack, Zoom, Google Drive, GitHub, Outlook, and many more.
- **Mobile & Desktop Apps:**
  - Access ClickUp from anywhere using its mobile and desktop applications.

## Steps to install ClickUp:

### 1. Visit the ClickUp Website

- Open your browser and go to: <https://clickup.com>
- Click on the **"Download"** option from the top-right menu.

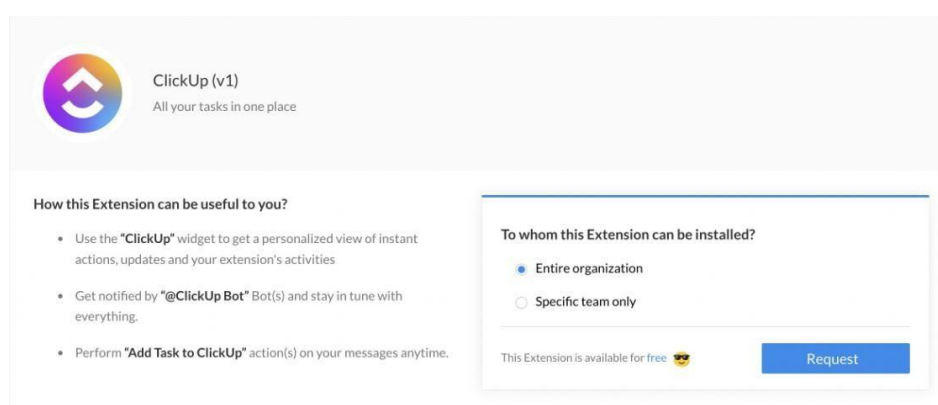


## 2. Choose Your Platform

- Click “**Download for Windows**” or “**Download for macOS**” depending on your OS.

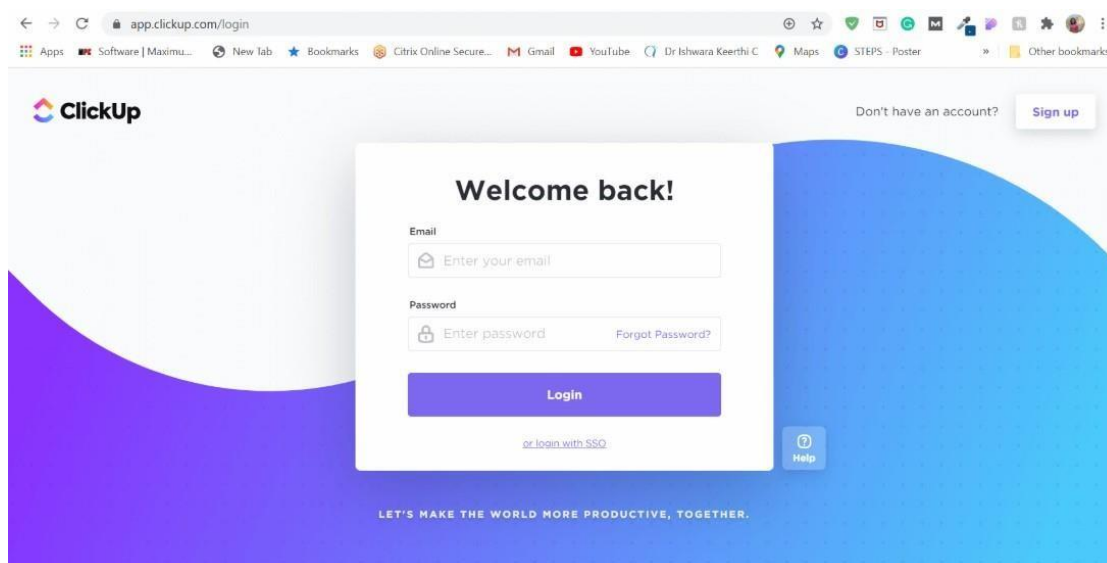
## 3. Install ClickUp

- Once the setup file is downloaded, open it to install.
  - Windows: Click ClickUp Setup.exe and follow the installer.
  - macOS: Drag the ClickUp icon to the Applications folder.



## 4. Launch and Login

- Open ClickUp from the Start Menu (Windows) or Applications (macOS).
- Log in using your existing account or sign up with email/Google.



## **Limitations of ClickUp:**

While ClickUp is a powerful and versatile productivity tool, it does have some limitations that users should be aware of:

- **Learning Curve:** Due to its vast range of features and customization options, new users may find ClickUp overwhelming and require time to learn it effectively.
- **Performance Issues:** In large workspaces with many users and tasks, some users have reported slower loading times and occasional glitches.
- **Mobile App Limitations:** The mobile version of ClickUp lacks some advanced features available on the desktop or web version, which can limit on-the-go productivity.
- **Over-Customization Risk:** With so many settings and options, teams may overcomplicate their workflow instead of simplifying it, making project management harder rather than easier.
- **Notification Overload:** ClickUp can generate a high volume of notifications if not configured properly, which may lead to distraction and reduced productivity.
- **Limited Offline Access:** Offline functionality is minimal, making it difficult to access or edit tasks without an internet connection.
- **Free Plan Limitations:** While generous, the free plan has limited access to features like advanced dashboards, goal tracking, and automation, which are available only in paid plans.

## **Conclusion :**

ClickUp is a powerful and comprehensive project management tool designed to centralize all aspects of work in one platform. It offers a wide range of features including task management, document collaboration, goal tracking, time management, and team communication. Its flexibility and customizability make it suitable for various industries, allowing teams to tailor workflows according to their specific needs.

Despite its many advantages, ClickUp does come with a learning curve, especially for new users unfamiliar with project management tools. Some users may also experience performance issues in large workspaces or find the interface overwhelming due to the abundance of features. However, with proper setup and training, these challenges can be minimized.

Overall, ClickUp is a highly effective tool for teams and individuals looking to improve productivity, organization, and collaboration. When used effectively, it can streamline operations, enhance communication, and provide a clear overview of project progress, making it a valuable asset for both small teams and large enterprises.