

# Credit Card Transaction Report

Revenue  
57M

Amount  
45.5M

Total Interest  
8M

Count  
667.2K

card_category	Sum of Revenue	Sum of total_trans_amt	Sum of interest_earned
Blue	47,188,612	37840749	6614173
Gold	2,533,682	2091362	384755
Platinum	1,135,608	953314	161629
Silver	5,659,109	4647596	821923
Total	56,517,011	45533021	7982480

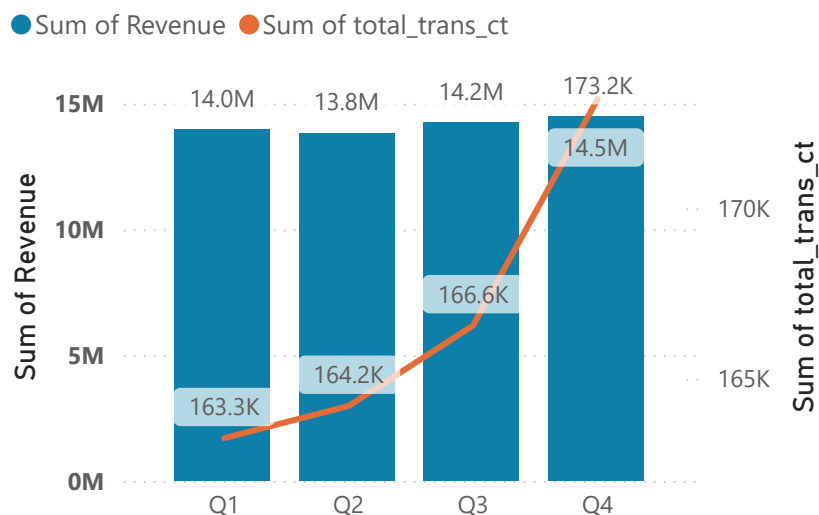
Q4

Q3

Q2

Q1

Qtr Revenue and Total trans count



week\_start\_date

All

F

M

Gold

Silver

Blue

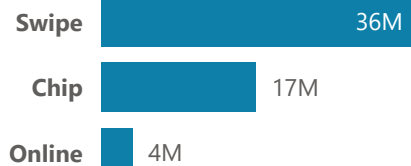
Platinum

Low

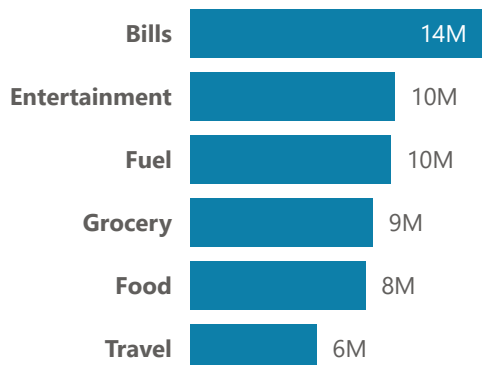
Med

High

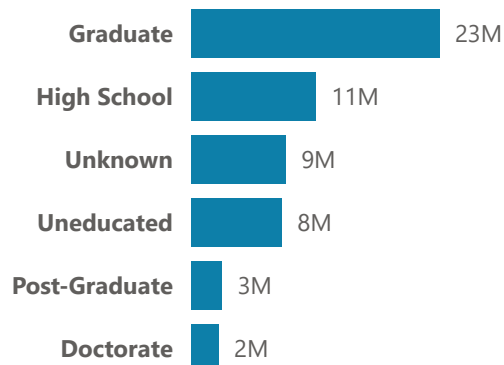
Revenue by Chip



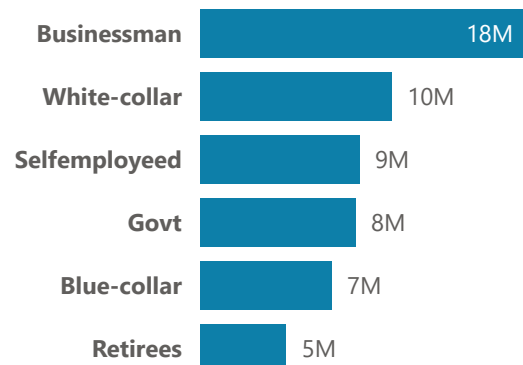
Revenue by Expenditure type



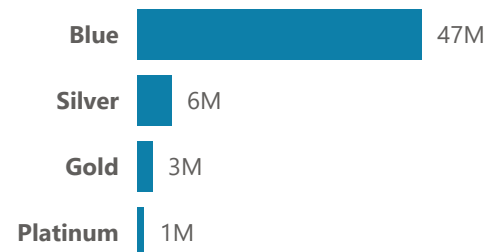
Revenue by Customer Education



Revenue by Customer job



Revenue by Card Category



# Credit Card Customer Report

Revenue

57M

Income

588M

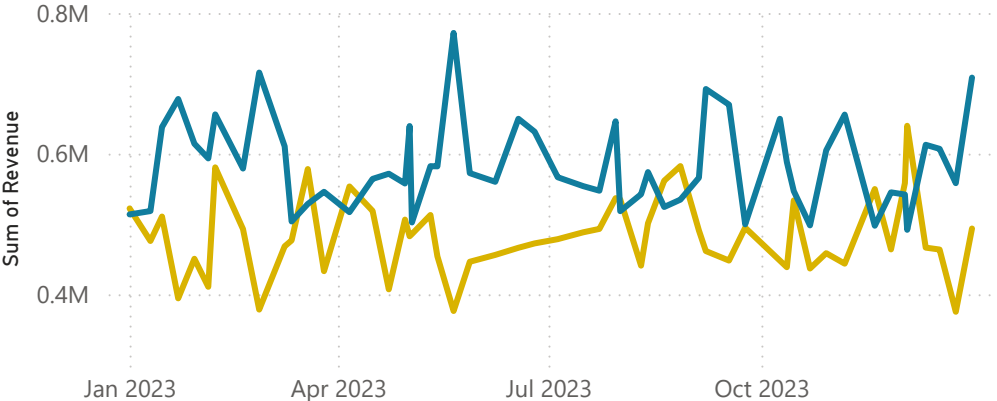
Total Interest

8M

CSS

3.19

Revenue by Week



Q4

Q3

Q2

Q1

week\_start\_date

All

M

31M

F

26M

Swipe

Online

Chip

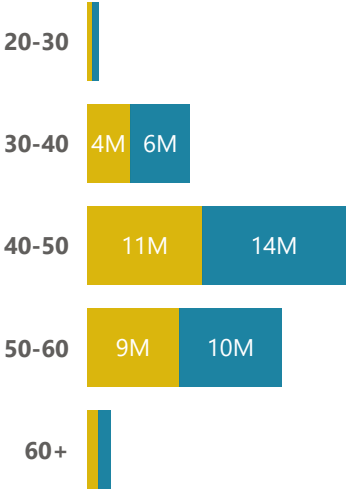
Gold

Silver

Blue

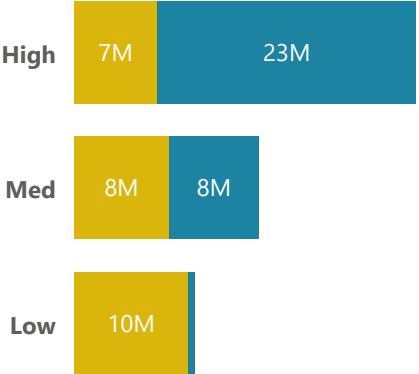
Platinum

Revenue by Age group

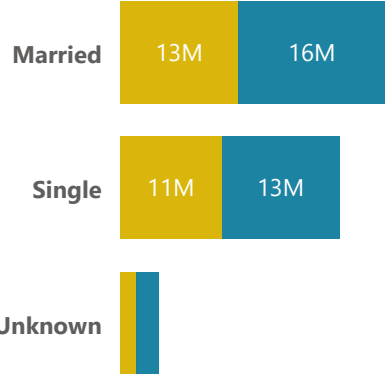


customer_job	Sum of Revenue	Sum of interest_earned	Sum of income
Blue-collar	7,040,606	967751	73,516,911
Businessman	17,697,472	2584604	190,350,431
Govt	8,335,534	1182231	90,834,727
Retirees	4,617,448	641692	49,619,308
Selfemployed	8,542,826	1141510	77,659,931
White-collar	10,283,124	1464691	105,618,475
<b>Total</b>	<b>56,517,011</b>	<b>7982480</b>	<b>587,599,783</b>

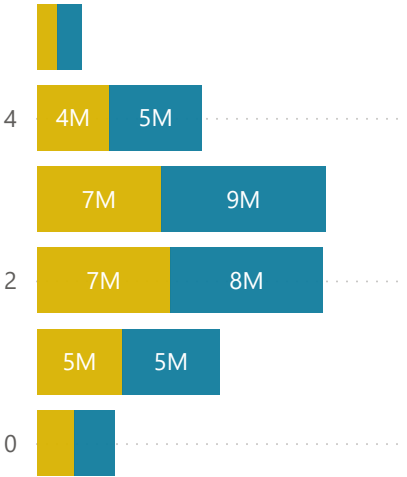
Revenue by Income group



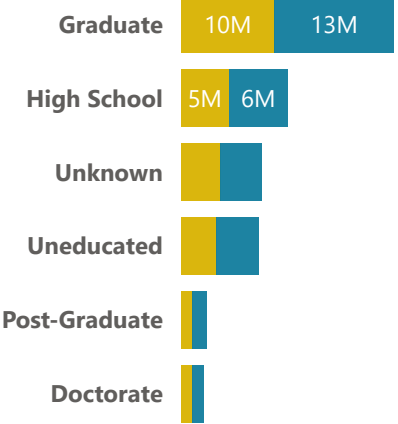
Revenue by Marital Status



Revenue by Dependent



Revenue by Customer job



Top 5 States

