

Credit card Transaction Report

Sum of Revenue
55M

Sum of Interest_Earned
7.84M

Sum of Total_Trans_Amt
45M

Sum of Total_Trans_Vol
655.65K

F M

Q4

Q3

Q2

Q1

Week_Start_Date

All

Med

Low

High

Silver

Blue

Gold

Platinu...

740.41M

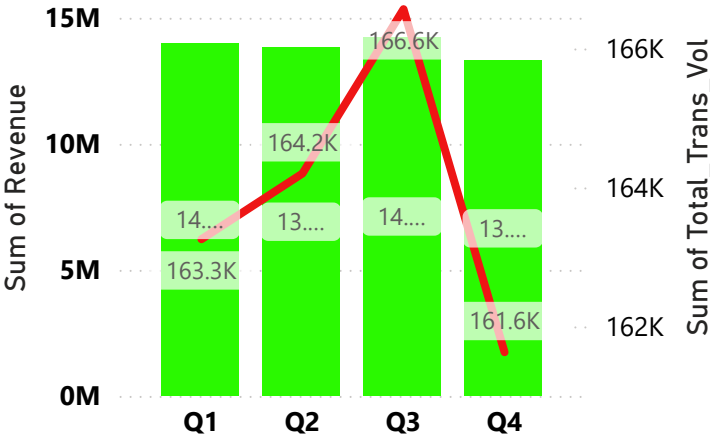
738.99M

738.42M

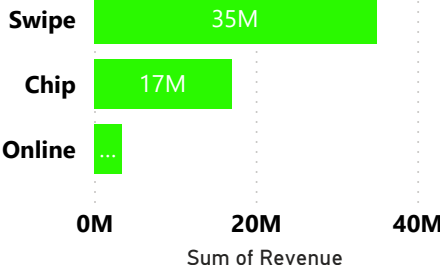
729.88M

Otr Revenue and Total_Trans_count

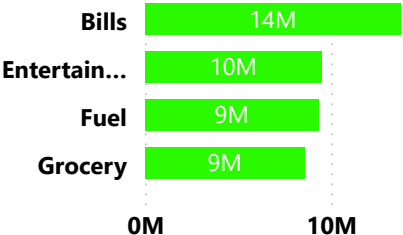
Sum of Revenue Sum of Total_Trans_Vol



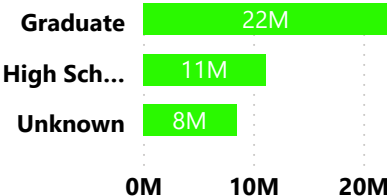
Sum of Revenue by Use Chip



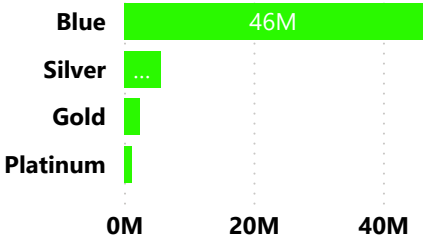
Sum of Revenue by Exp Type



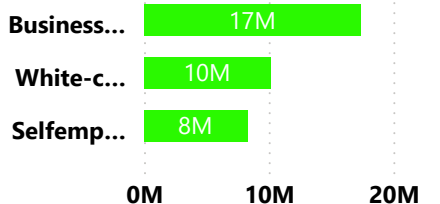
Sum of Revenue by Education_Level



Sum of Revenue by Card_Category



Sum of Revenue by Customer_Job



Card_Category	Sum of Revenue	Sum of Total_Trans_Amt	Sum of Interest_Earned
Blue	46139398	36957875	64,95,887.74
Silver	5586332	4586746	8,12,081.28
Gold	2454072	2024078	3,73,784.16
Platinum	1135608	953314	1,61,629.05
Total	55315410	44522013	78,43,382.23

Credit card Customer Report

Q4

Q3

Q2

Q1

Week_Start_Date

All

Sum of Revenue

55M

Sum of Interest_Earned

7.84M

Sum of Income

576M

Sum of Cust_Satisfaction_Score

32K

M

F

Silver

Blue

Gold

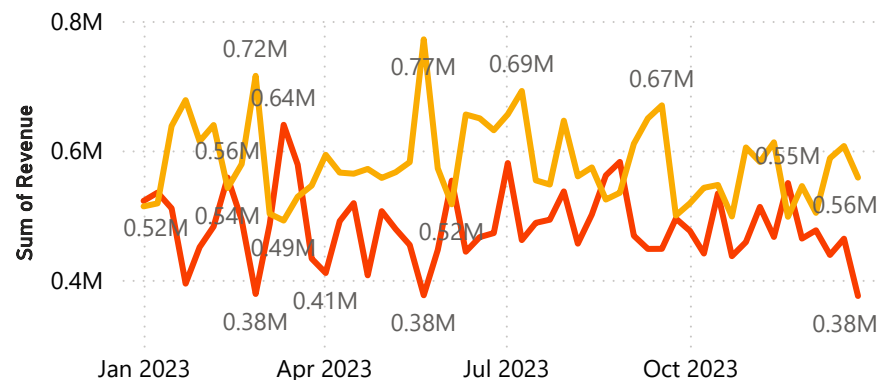
Platinum

Swipe

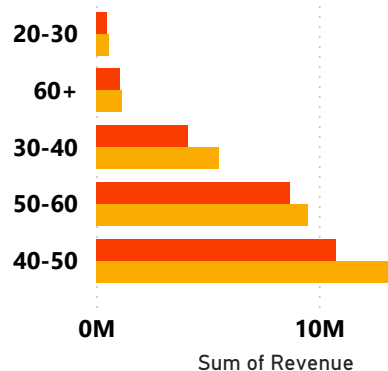
Online

Chip

Revenue by Week

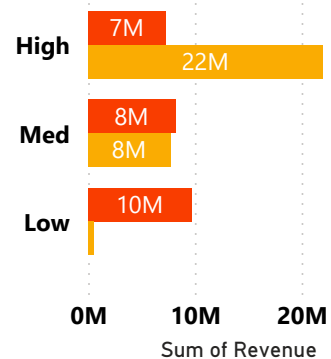


Revenue by AgeGroup

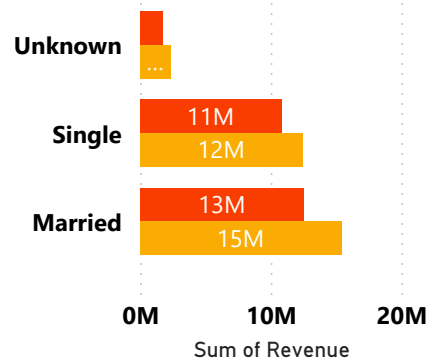


Sum of Revenue	Customer_Job	Sum of Income	Sum of Interest_Earned
6904279	Blue-collar	72262158	9,52,800.57
17387832	Businessman	186959919	25,39,390.31
8111701	Govt	88773989	11,60,016.37
4535184	Retirees	48675030	6,30,359.24
8261758	Selfemployed	75313288	11,19,741.81
10114656	White-collar	103930055	14,41,073.93
55315410		575914439	78,43,382.23

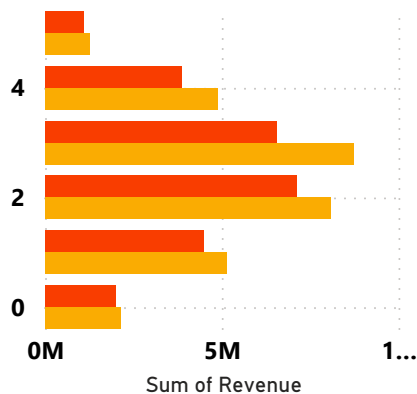
Revenue by IncomeGroup



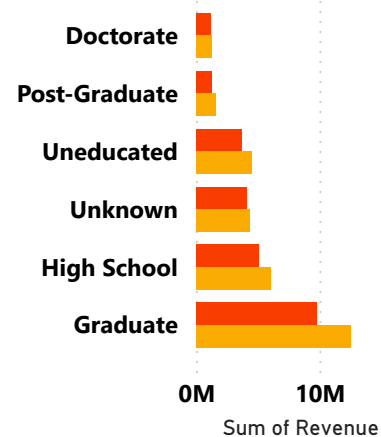
Revenue by Marital_Status



Revenue by Dependent



Revenue by Education



Top Five States

