

# SUPERSTORE DASHBOARD

1.04M

Sales

127.88K

Profit

4674

Count of Order ID

14.09%

Profit%

907.78K

Cost Measure

Region

All

Segment

All

Sub-Category

All

Ship Mode

All

Category

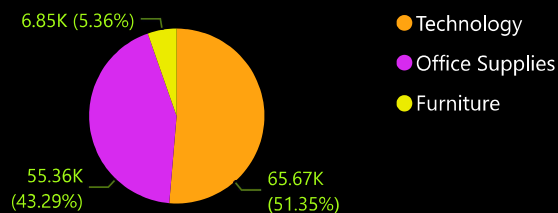
All

Order Date

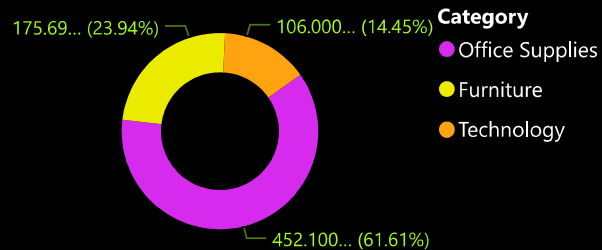
03-01-2014

18-11-2017

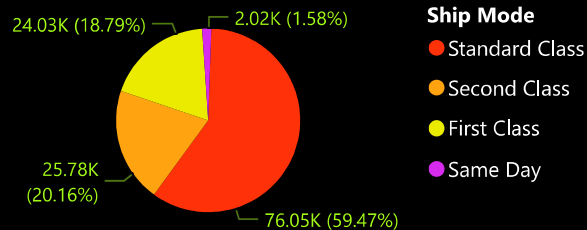
Profit by Category



Discount by Category



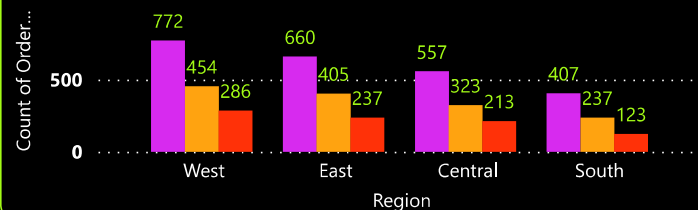
Profit by Ship Mode



Category	Central	East	South	West
Technology	70,575.65	1,27,817.98	67,317.89	96,641.12
Office Supplies	79,896.11	96,472.66	56,386.32	90,000.00
Furniture	80,044.30	91,088.85	53,022.90	1,26,380.00
Total	2,30,516.05	3,15,379.49	1,76,727.11	3,13,031.12

Count of Order by Region and Segment

Segment: Consumer (purple), Corporate (orange), Home Office (red)



Sales and Profit by Year

