



# Amazon SCM Dashboard – Vendor Analytics & Automation

A streamlined tool for analyzing Amazon sales and inventory.

Ishan PES1UG22AM072

J.O.Shivnesh PES1UG22AM073

Krithik Raman PES1UG22AM087

Rahul D PES1UG22AM127

April 2025

# ! Problem Statement

- - Vendors on Amazon lack:
  - Actionable sales insights
  - Easy-to-use interface for analytics
  - Inventory planning tools
  - Bulk analysis and operational decisions



## Our Solution

- - Dashboard using Streamlit to:
  - Visualize revenue, product & regional trends
  - Simulate inventory restocking
  - Provide insights with minimal overhead
  - AI-assisted SKU analysis (future-ready)



# Tech Stack Used

- - Frontend: Streamlit (Python)
- - Backend (original): Node.js + Express (retired)
- - Data: SQL Database (Amazon Sales Report)
- - Visualization: Plotly, Seaborn, Matplotlib
- - Other: Pandas, NumPy, OpenAI

# Dataset

3	403-9615377-8133951	Cancelled	Merchant	Amazon.in	Standard	J08341	J08341-DR-L	Oven	L	B099NRCT7B	0	INR	753.33	PUDUCHERRY	PUDUCHERRY	605008	IN	
4	407-1069790-7240320	Shipped	Amazon	Amazon.in	Expedited	JNE3671	JNE3671-TU-XXXL	Watch	3XL	B098714BZP	Shipped	1	INR	574.00	CHENNAI	TAMIL NADU	600073	IN
5	404-1490904-4578765	Shipped	Amazon	Amazon.in	Expedited	Set264	Set264-MR-MP-XL	Toaster	XL	B08YN7XD5G	Shipped	1	INR	824.00	GHAZIABAD	UTTAR PRADESH	201102	IN
6	408-5748499-6859555	Shipped	Amazon	Amazon.in	Expedited	J08095	J08095-Set-L	Toaster	L	B08CHNMBN	Shipped	1	INR	653.00	CHANDIGARH	CHANDIGARH	160036	IN
7	406-7807733-3785945	Shipped - Delivered to Buyer	Merchant	Amazon.in	Standard	JNE3405	JNE3405-MR-S	trimmer	S	B081WX4G4Q	Shipped	1	INR	399.00	HYDERABAD	TELANGANA	500032	IN
Amazon PLCC Free-Financing Universal Merchant AAT-WMKTB03K27EJC, Amazon PLCC Free-Financing Universal Merchant AAT-QX3UCCJESKPA2, Amazon PLCC Free-Financing Universal Merchant AAT-5Q07BIYVQEDN2, Amazon PLCC Free-Financing Universal Merchant AAT-DSJ2QRXXWVMO, Amazon PLCC Free-Financing Universal Merchant AAT-CXJHMC2YJUK76, Amazon PLCC Free-Financing Universal Merchant AAT-CC4FAVTVR4X7C, Amazon PLCC Free-Financing Universal Merchant AAT-XXRCW6NZEP2I4, Amazon PLCC Free-Financing Universal Merchant AAT-EOKPWFVW7Y6I, Amazon PLCC Free-Financing Universal Merchant AAT-ZYLSUPUM6162, Amazon PLCC Free-Financing Universal Merchant AAT-ETXQ3XXMRXBG, Amazon PLCC Free-Financing Universal Merchant AAT-7X3XCTYG64VBE, Amazon PLCC Free-Financing Universal Merchant AAT-7CHG03WTS3MHM, Amazon PLCC Free-Financing Universal Merchant AAT-26ZDMME27X42, Amazon PLCC Free-Financing Universal Merchant AAT-4ZF5KNGE4LJK4, Amazon PLCC Free-Financing Universal Merchant AAT-7RCXIKUAX7DDY, Amazon PLCC Free-Financing Universal Merchant AAT-BRSZZ4SH6MHAO, Amazon PLCC Free-Financing Universal Merchant AAT-MKLX00ZWL760, Amazon PLCC Free-Financing Universal Merchant AAT-CB7UNXEXGIJTC, Amazon PLCC Free-Financing Universal Merchant #MP-gzasho-1593152694811, Amazon PLCC Free-Financing Universal Merchant AAT-WLBA4GZ52EAH4																		
8	407-5443024-5233168	Cancelled	Amazon	Amazon.in	Expedited	Set200	Set200-MR-MP-A-XXXL	Toaster	3XL	B08L91ZZXN	Cancelled	0	NULL	HYDERABAD	TELANGANA	500008	IN	
9	402-4393761-0311520	Shipped	Amazon	Amazon.in	Expedited	JNE3461	JNE3461-MR-XXL	trimmer	XXL	B08B3XF5MH	Shipped	1	INR	363.00	Chennai	TAMIL NADU	600041	IN
10	407-5633625-6970741	Shipped	Amazon	Amazon.in	Expedited	JNE3160	JNE3160-MR-G-S	trimmer	S	B07K3VQLF1	Shipped	1	INR	685.00	CHENNAI	TAMIL NADU	600073	IN

# Main Dashboard

- Four tabs for revenue analysis, product performance, regional trends , inventory planner and AI insights
- Filters on the left , allowing vendor to select product category and month .

Filters

Product Categories

Set ×

Western Dress ×

kurta ×

Top ×

Ethnic Dress ×

Bottom ×

Blouse ×

Saree ×

Dupatta ×

Months

april ×

may ×

june ×



## Amazon India Sales Analytics

Revenue Analysis Product Performance Regional Trends Inventory Planner AI insights



### Revenue Performance

Total Sales

\$949,646.84

Avg Order Value

\$7.85

Cancelled Orders

18,319

Returned Orders

2,097

### Monthly Revenue Trend



# Revenue Analysis

- Total Revenue, Avg Order Value, Returns



## Revenue Performance

Total Sales

\$949,646.84

Avg Order Value

\$7.85

Cancelled Orders

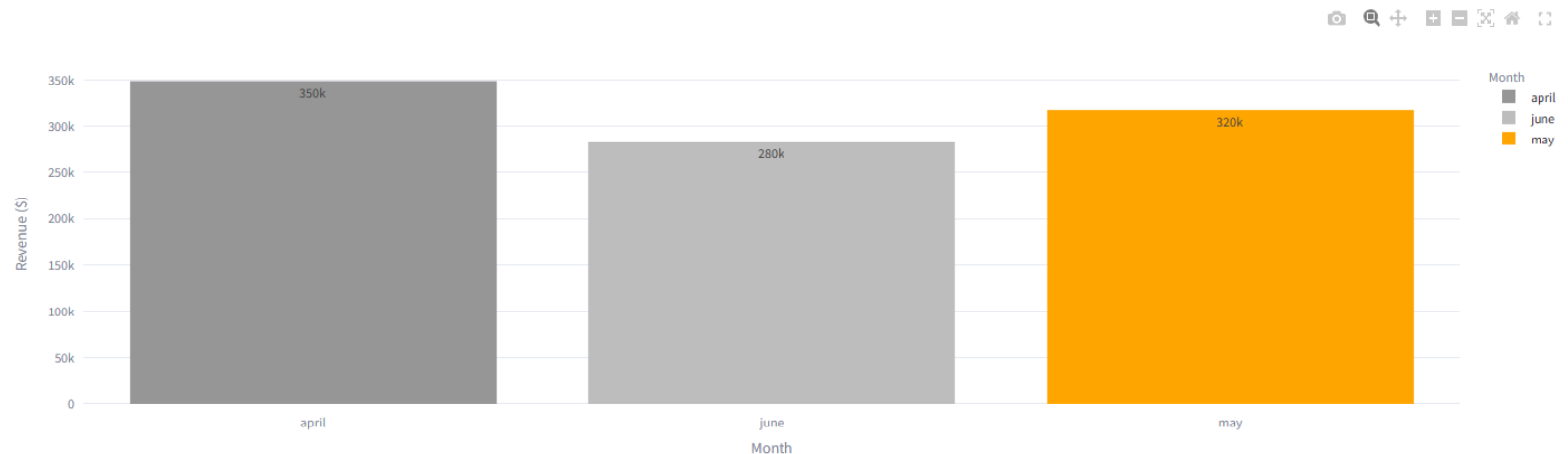
18,319

Returned Orders

2,097

- Monthly revenue trends

Monthly Revenue Trend





# Revenue Analysis

- Revenue by category

Revenue by Product Category



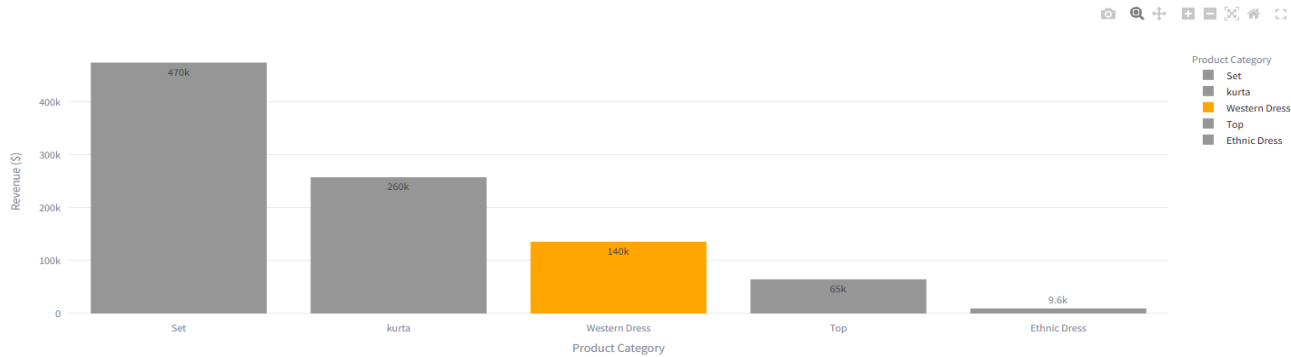




# Product Insights

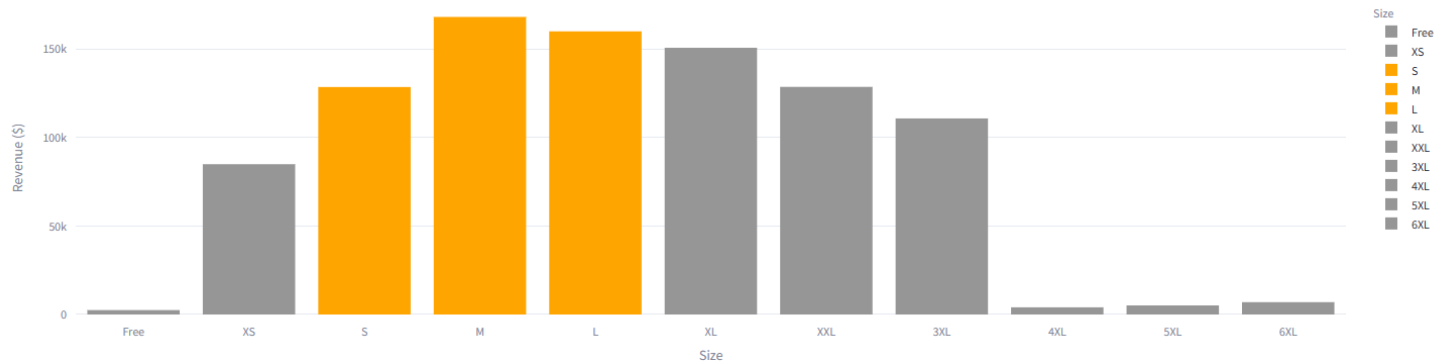
- - Top-selling product categories

Top Products by Revenue



- - Revenue by size

Sales by Product Size

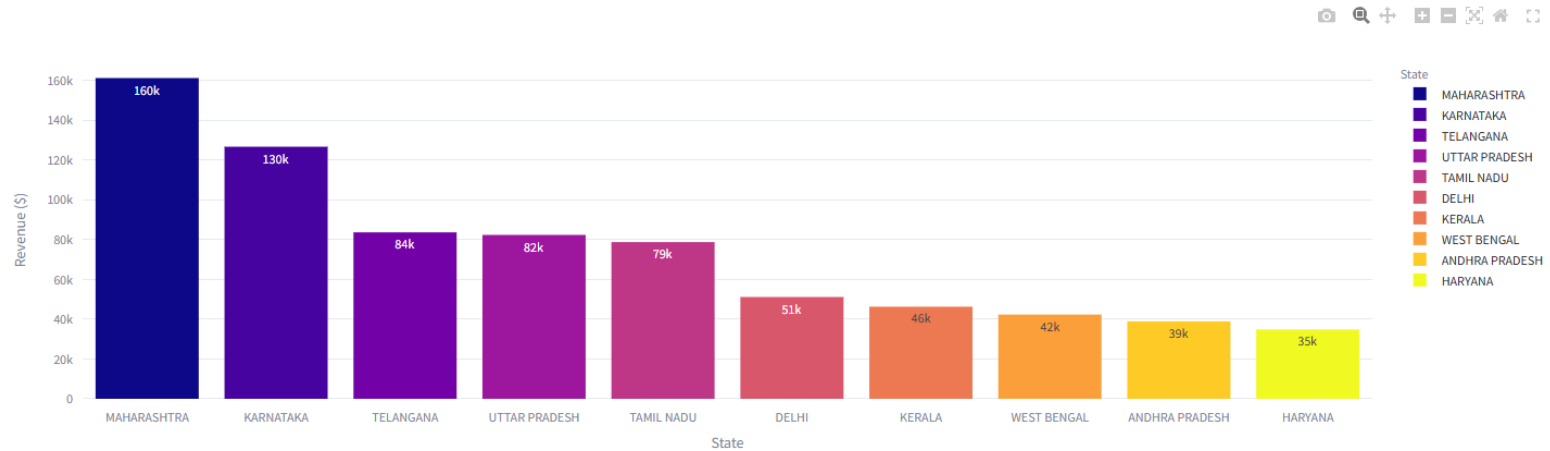




# Regional Trends

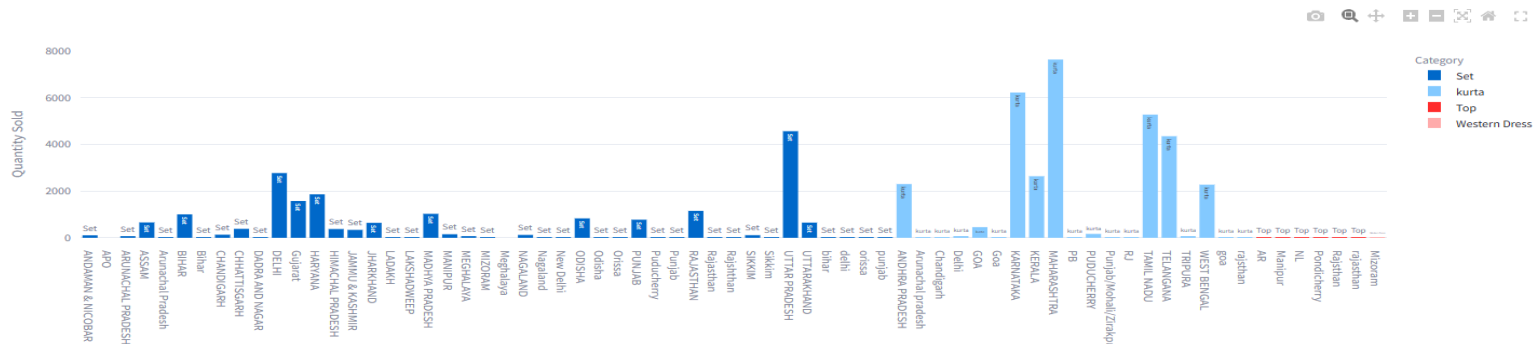
- Top states by revenue

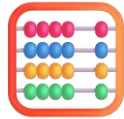
Top States by Revenue



- Popular categories per region

Popular Categories by State





# Inventory Planner

- - Input SKU + stock → get recommended stock
- - Based on existing buffer quantity logic

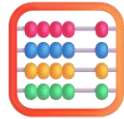
## Choose Parameters

Buffer Percentage for Safety Stock



Forecasting based on average monthly demand (April - June) per SKU.

	sku	monthly_forecast	recommended_restock
4,547	JNE3797-KR-L	220.3333	289
4,548	JNE3797-KR-M	186.6667	245
4,549	JNE3797-KR-S	167.3333	219
2,746	JNE3405-KR-L	161.3333	211
1,346	J0230-SKD-M	155.6667	204
1,347	J0230-SKD-S	139.6667	183
4,550	JNE3797-KR-XL	138.3333	181
2,748	JNE3405-KR-S	133	174
4,551	JNE3797-KR-XS	128.6667	169
6,304	SET268-KR-NP-XL	124	162



# Inventory Planner

- - Input SKU + stock → get recommended stock
- - Based on existing buffer quantity logic



## Stock Adjustment Calculator

Select SKU

SET268-KR-NP-XL

Enter Current Stock

50



## Restock Summary for SET268-KR-NP-XL

- Recommended Restock: 162
- Current Stock: 50
- 👉 Stock Needed: 112



Download Restock Plan



# AI Integration (WIP/Future)

- - Autofill for SKU, ASIN, Style

Select SKU

SET2



SET279-LC-S

SET279-LC-M

SET279-LC-L

SET279-LC-XS

SET279-LC-XL

SET279-LC-XXL

SET299-KR-PP-S

SET299-KR-PP-M



# AI Integration (WIP/Future)

- - Daily sales trends
- - Filterable by month/category
- - Identify spikes or dips

Daily Revenue Over Time





# AI Insights from the Data

- - Set & Western Dress top revenue
- - S, M, L dominate sizes
- - Business users spend more
- - April > June revenue trend
- Cancellation rate of 14.22% is a concern



# Conclusion

- - All-in-one vendor reporting interface
- - Combines visualization + planning
- - Roadmap:
  - • AI-powered analytics
  - • Demand forecasting
  - • Public deployment