

Human Resource Insights

91.83%

10.00%

1.10%

Presence %

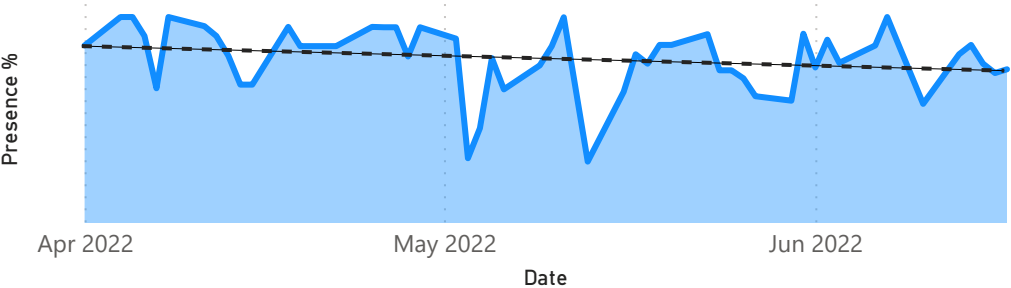
WFH%

SL%

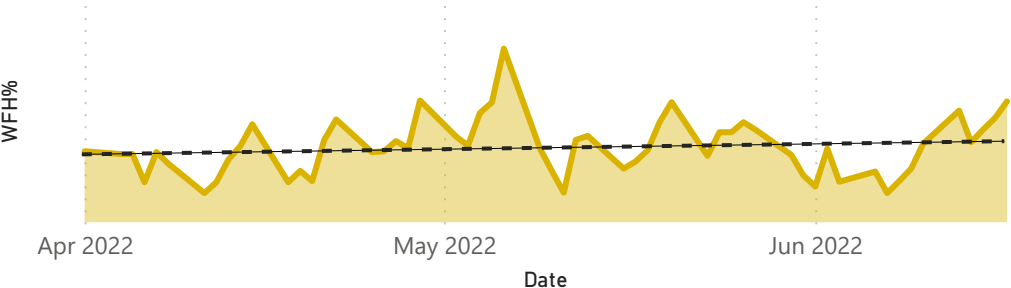
Employee Name	Presence %	WFH%	SL%
Ayanna Atkins	58.93%	9.09%	10.71%
Emma Freeman	82.14%	8.70%	6.25%
Mckayla Parker	91.07%	1.96%	5.36%
Madelynn Gray	75.00%	11.11%	5.21%
Kenley Marsh	87.50%	16.33%	4.46%
Ryann Guerrero	88.39%	1.01%	4.46%
Rey Novak	94.64%	3.77%	3.57%
Tucker Austin	94.64%	1.89%	3.57%
Xiomara Ruiz	92.86%	1.92%	3.57%
Salvatore Hendrix	94.44%	44.12%	2.78%
Total	91.83%	10.00%	1.10%

Employee Name	April-01-22	April-04-22	April-05-22
Aditya Walls			
Adriel Pace	P	P	P
Adyson Moyer	P	P	P
Alexander Davenport			
Alyson Huber			
Ana Little	P	P	HPL
Andrew Cummings	P	P	P
Total	HML	HPL	HPL

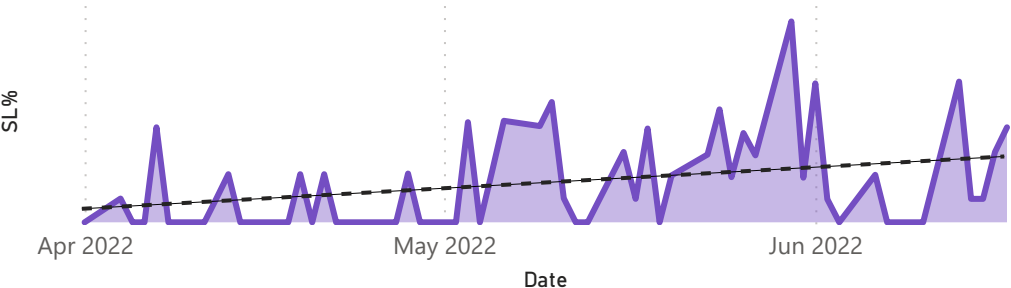
Presence % by Date



WFH% by Date



SL% by Date



Day of week	Presence %
Mon	93.21%
Tue	93.03%
Wed	92.11%
Thu	90.72%
Fri	90.19%
Total	91.83%

Day of week	WFH%
Fri	13.01%
Thu	11.51%
Mon	8.77%
Wed	8.43%
Tue	8.11%
Total	10.00%

Day of week	SL%
Fri	0.70%
Mon	1.62%
Thu	1.05%
Tue	1.22%
Wed	0.93%
Total	1.10%