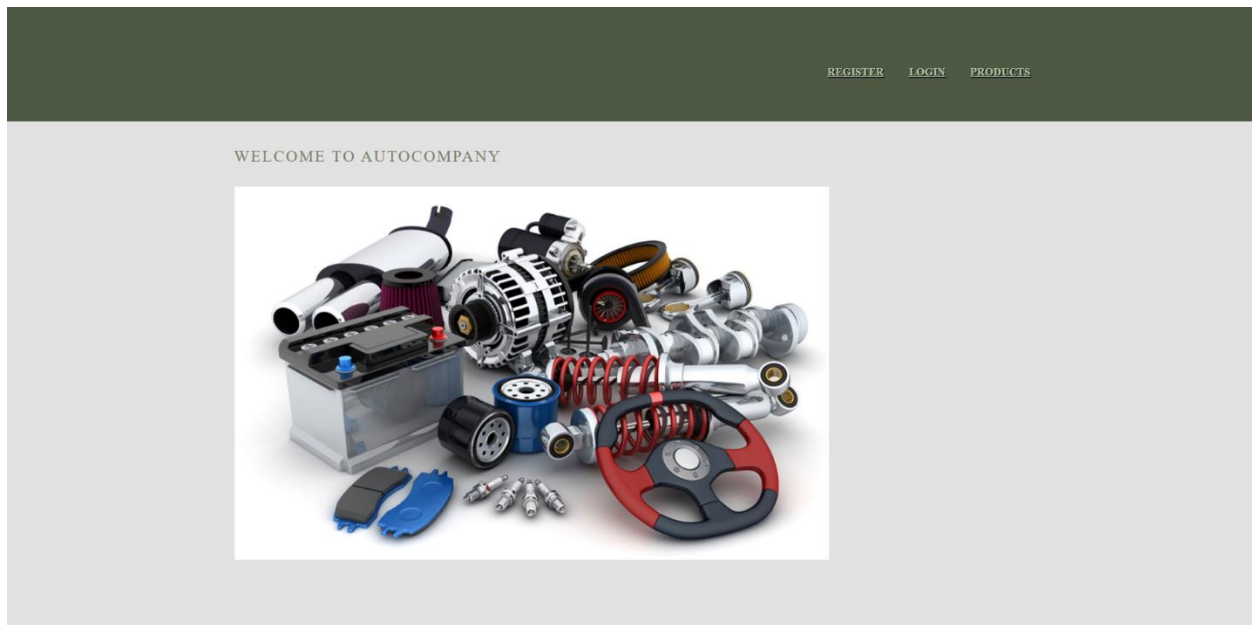


SITE OVERVIEW

autocompany

The homepage will look like this. Click Register link to register a user



Create a profile

The image shows a web browser window displaying the 'REGISTER' page. The header is a dark green bar with the text 'HOME', 'LOGIN', and 'PRODUCTS' in white. Below the header, the text 'REGISTER' is centered. The main content area contains a registration form with the following fields: 'First Name', 'Last Name', 'User Name', 'Email', 'Password', and 'Re-Type Password'. Below the form is a dark green button with the text 'REGISTER' in white.

Then login with the credentials

[HOME](#) [REGISTER](#) [PRODUCTS](#)


LOGIN

LOGIN

Once logged in, click on products to view the product catalog


[HOME](#) Hello, ishara [LOGOUT](#) [VIEW CART](#) (Items: 0)

OUR PRODUCTS




TYRES
Additional details and specifications about the Tyres
\$200.0

ADD TO CART




DOORS
Additional details and specifications about the Doors
\$350.0

ADD TO CART




ENGINES
Additional details and specifications about the Engines
\$4890.0

ADD TO CART




LIGHTS
Additional details and specifications about the Lights
\$50.0

ADD TO CART



If additional description is required, click on the product name, which brings the full specification page of the product

OUR PRODUCTS



TYRES ←


Additional details and specifications about the Tyres

\$200.0

ADD TO CART

HOME Hello, ishara LOGOUT

TYRES



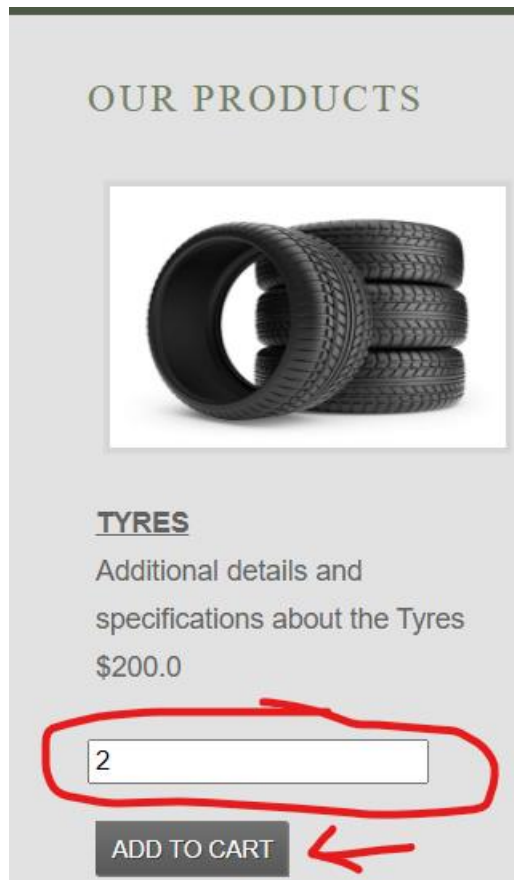
Additional details and specifications about the Tyres

\$200.0

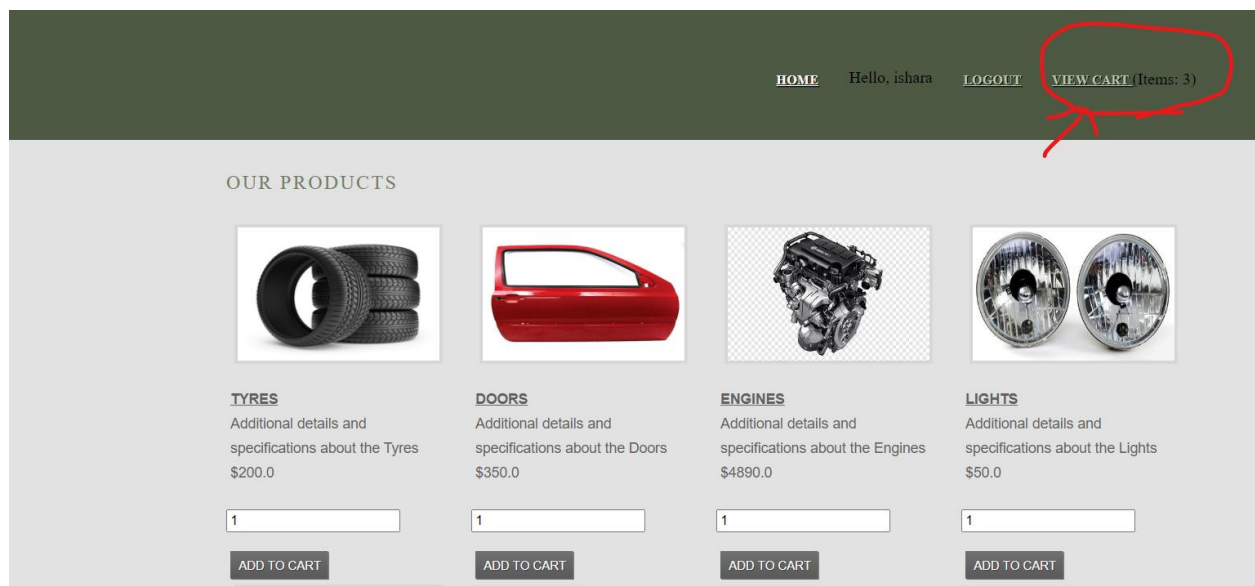
This contains a detailed description of the product

ADD TO CART

If the product matches your requirement, you can simply add it to your cart



View cart once you finish browsing the catalog



There you can remove any item which was added mistakenly or no longer required. Then pick a delivery date from date time picker and simple place the order

[HOME](#) [Hello, ishara](#) [LOGOUT](#) [PRODUCTS](#)

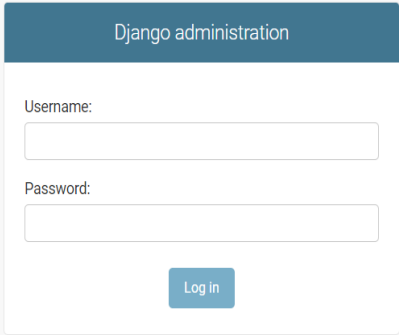
CART

ITEM	QUANTITY	UNIT PRICE	TOTAL PRICE	
TYRES	2	200.0	400.0	REMOVE
DOORS	1	350.0	350.0	REMOVE
ENGINES	2	4890.0	9780.0	REMOVE
NET TOTAL:			10530.0	

ORDER DATE:

CHECK OUT

For admins log in to <http://127.0.0.1:8000/admin> to add users, add products to the catalog or to view placed orders.
(username: “root”, password: “1234”)



The image shows the Django administration login interface. It features a dark blue header with the text "Django administration". Below the header, there are two input fields: "Username:" and "Password:". A blue "Log in" button is positioned below the password field. The entire form is centered on a light gray background.

Site administration

AUTHENTICATION AND AUTHORIZATION	
Groups	+ Add Change
Users	+ Add Change

ORDERS	
Orders	+ Add Change

PRODUCTS	
Products	+ Add Change

Recent actions

My actions

- + Product object (5)
Product
- + Product object (4)
Product
- + Product object (3)
Product
- + Product object (2)
Product
- + Product object (1)
Product