

FILTER PANEL

Outlet Location Type
All

Outlet Size
All

Item Type
All

\$1.20M

TOTAL SALES



\$141

AVG SALES



8523

NO OF ITEMS



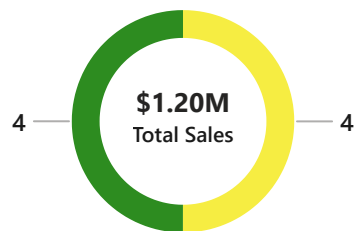
3.9

AVG RATINGS



FAT CONTENT

Low Fat Regular

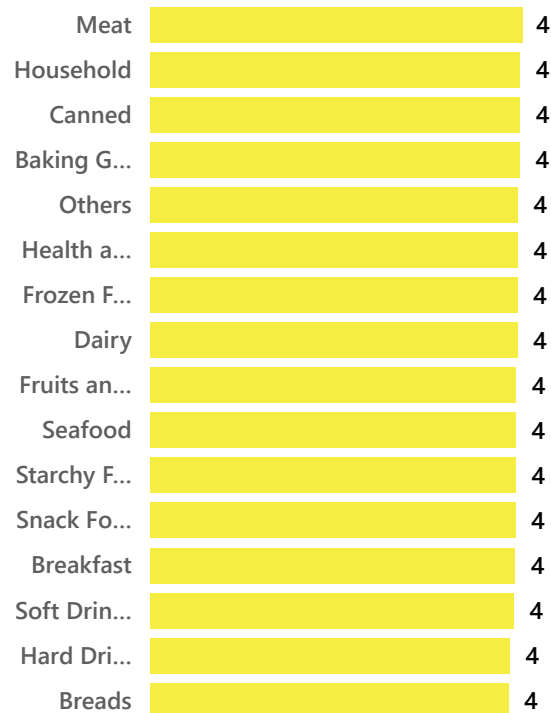


FAT BY OUTLET

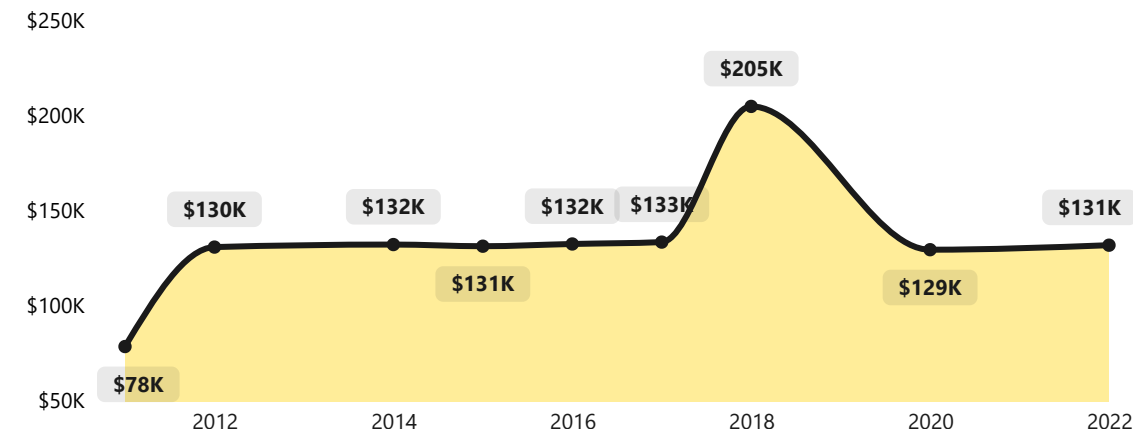
Low Fat Regular



ITEM TYPE

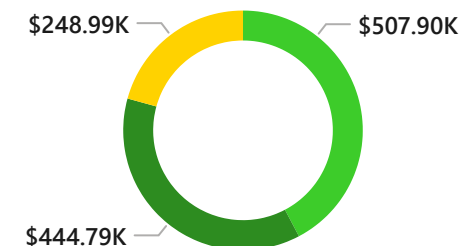


OUTLET ESTABLISHMENT

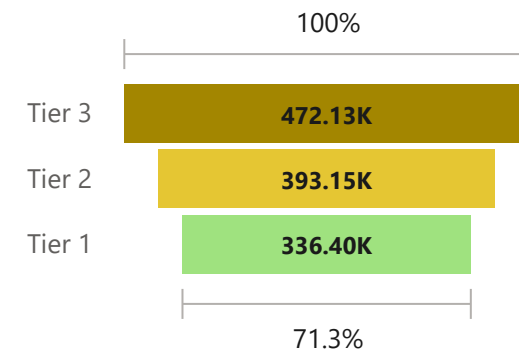


OUTLET SIZE

Medium Small High



OUTLEY LOCATION



OUTLET TYPE

Outlet Type	Total Sales	Avg Sales	No of Items	Avg Rating	Item Visibility
Grocery Store	\$151.94K	\$140	1083	4	0.10
Supermarket Type1	\$787.55K	\$141	5577	4	0.06
Supermarket Type2	\$131.48K	\$142	928	4	0.06
Supermarket Type3	\$130.71K	\$140	935	4	0.06