

HRDP Impact Assessment Dashboard

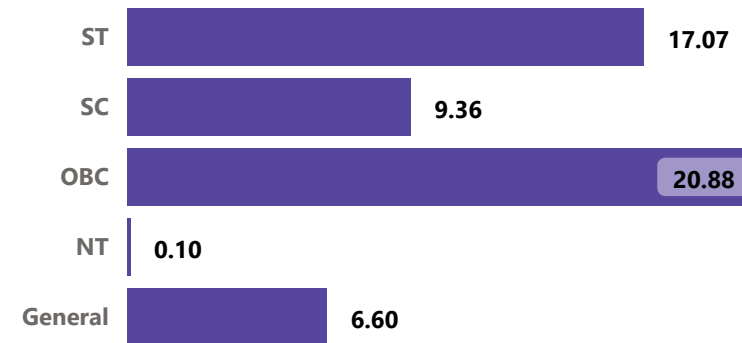
Round No State District Project Code

Year

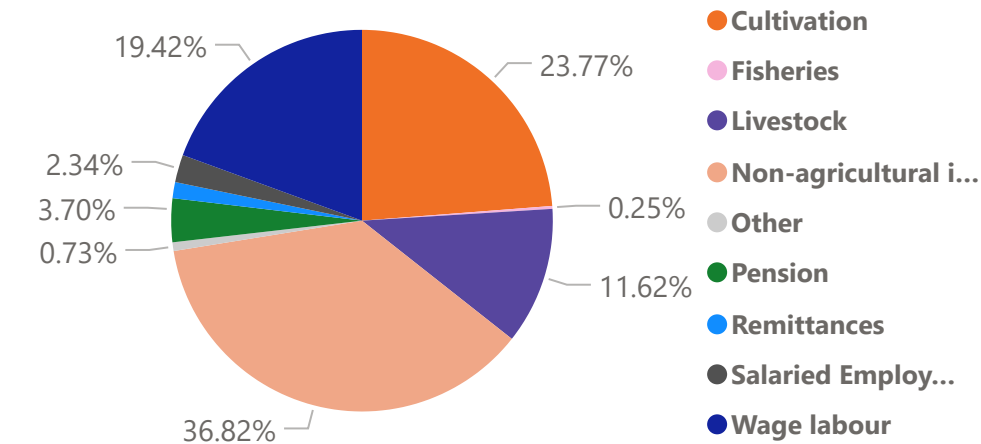
State



Caste Category



Sources of Income




22K
Sample Size

10K
Male

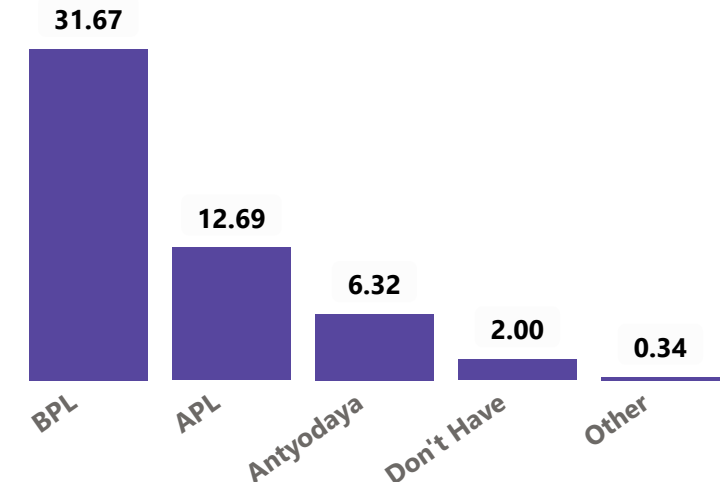


12K
Female

Sample covered by Domain



Poverty Category



HRDP Impact Assessment Dashboard

Round No

State

District

Project Code

Indicators

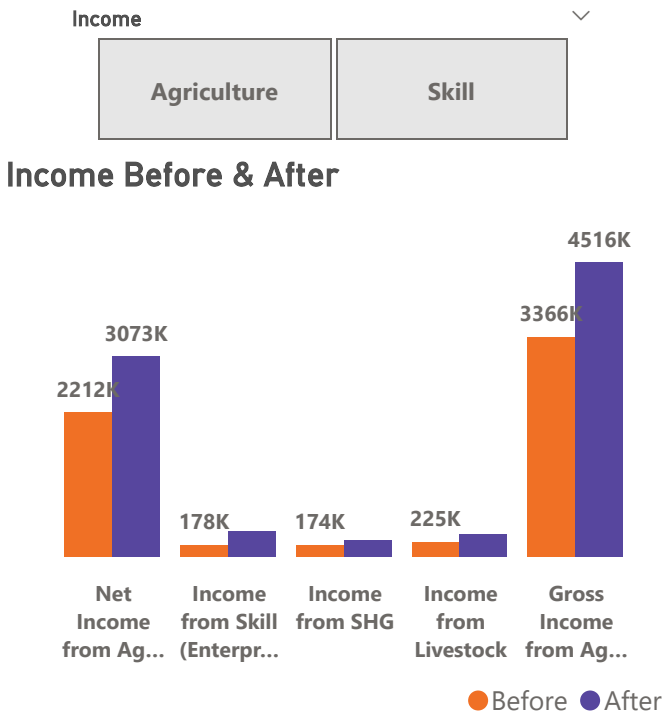
All

All

All

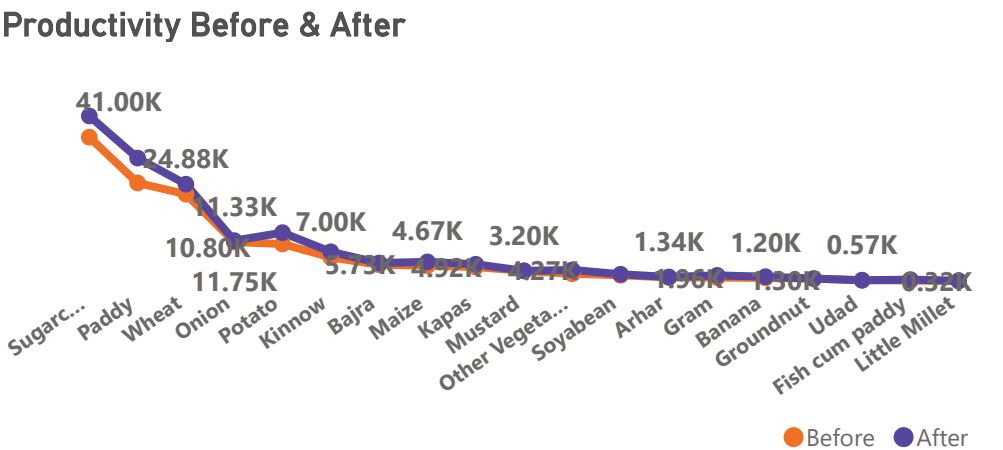
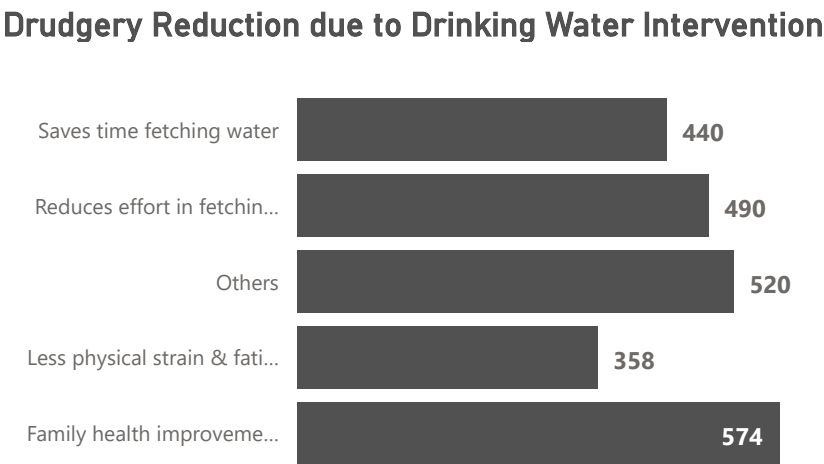
All

All



IMPACT LEVEL

Project code	Domain	Indicators	Output Average(%)
P0223	ST&LE	Development of entrepreneurship	22.00
P0223	ST&LE	Formation/ revival of SHG-based Enterprises	85.00
P0293	ST&LE	Access to self-employment and entrepreneurial opportunities	36.00
P0293	H&S	Establishment/ enhancement of sanitation infrastructure.	81.00
P0293	NRM	Land under irrigation	50.00
P0300	H&S	Access to affordable health services	26.00
P0306	H&S	Access to affordable health services	31.00
P0313	H&S	Access to affordable health services	56.00
P0221	ST&LE	Access to Agriculture training and services	23.00
P0263	ST&LE	Access to Agriculture training and services	23.00



HRDI

Domain	Endline	Baseline	% Change
H&S			
H&S	0.08	0	
PoE	0.25	0	
ST&LE	0.04	0	
H&S	0.01	0.01	0
H&S	0.19	0.19	0

