



BANK LOAN REPORT | SUMMARY

- SUMMARY
- OVERVIEW
- DETAILS
- Verification Status
All
- Grade
All
- Purpose
All

Total Loan Application	Total Funded Amount	Total Amount Received	AVG Interest rate	AVG DTI
38.6K	\$435.8M	\$473.1M	12.0%	13.3%
MTD 4.3K MoM 6.9%	MTD \$54.0M MoM 13.0%	MTD \$58.1M MoM 15.8%	MTD 12.4% MoM 3.5%	MTD 13.7% MoM 2.7%

Good Loan Issued

86.2%

Good Loan Application
33.2K

Good Loan Funded Amount
\$370.2M

Good Loan Amount Received
\$435.8M

Bad Loan Issued

13.8%

Bad Loan Application
5.3K

Bad Loan Funded Amount
\$65.5M

Good Loan Amount Received
\$37.3M

LOAN STATUS

Loan Status	Total loan application	Total Funded Amount	Total Amount received	MTD Total Funded amount	MTD Total amount received	Avg int rate	Avg DTI
Charged Off	5,333.00	\$65.5M	\$37.3M	\$8.7M	\$5.3M	13.88%	14.00%
Current	1,098.00	\$18.9M	\$24.2M	\$3.9M	\$4.9M	15.10%	14.72%
Fully Paid	32,145.00	\$351.4M	\$411.6M	\$41.3M	\$47.8M	11.64%	13.17%
Grand Total	38,576.00	\$435.8M	\$473.1M	\$54.0M	\$58.1M	12.05%	13.33%

BANK LOAN REPORT | OVERVIEW



SUMMARY

OVERVIEW

DETAILS

Select measure
Total Funded Amount

Home Ownership
MORTGAGE
NONE
OTHER
OWN
RENT

Total Loan Application

38.6K

MTD

4.3K

MoM

6.9%

Total Funded Amount

\$435.8M

MTD

\$54.0M

MoM

13.0%

Total Amount Received

\$473.1M

MTD

\$58.1M

MoM

15.8%

AVG Interest rate

12.0%

MTD

12.4%

MoM

3.5%

AVG DTI

13.3%

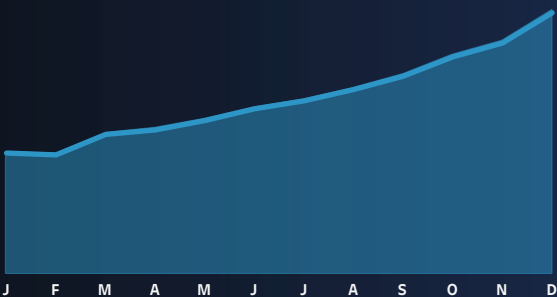
MTD

13.7%

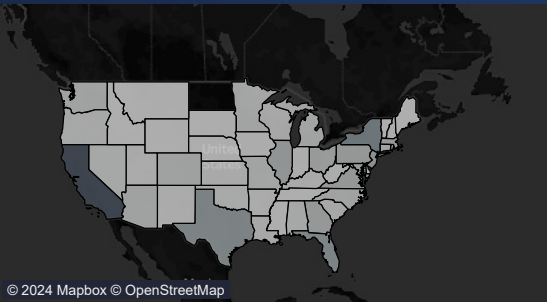
MoM

2.7%

Total Funded Amount by month

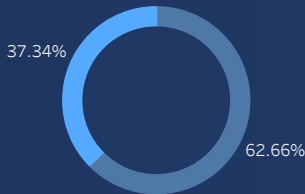


Total Funded Amount by State



Total Funded Amount by Term

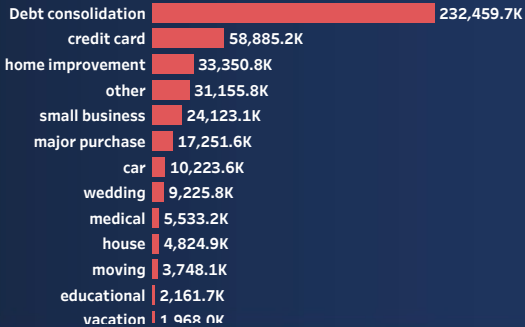
36 months
60 months




Total Funded Amount by emp length



Total Funded Amount by emp length



Total Funded Amount by homeownership



BANK LOAN REPORT | DETAILS



Total Loan Application

38.6K

MTD

4.3K

MoM

6.9%

Total Funded Amount

\$435.8M

MTD

\$54.0M

MoM

13.0%

Total Amount Received

\$473.1M

MTD

\$58.1M

MoM

15.8%

AVG Interest rate

12.0%

MTD

12.4%

MoM

3.5%

AVG DTI

13.3%

MTD

13.7%

MoM

2.7%

SUMMARY

OVERVIEW

DETAILS

Select measure

Total Funded Amount

Id	Purpose	Home Own..	Grade	Sub Grade	Issue Date	Loan Amount	Int Rate	Installment	Total Payment
1077501	credit card	RENT	B	B2	11-12-2021	5,000	0	163	5,863
1077175	small business	RENT	C	C5	11-12-2021	2,400	0	84	3,006
1076863	other	RENT	C	C1	11-12-2021	10,000	0	339	12,232
1075358	other	RENT	B	B5	11-12-2021	3,000	0	68	3,513
1075269	wedding	RENT	A	A4	11-12-2021	5,000	0	156	5,632
1071795	small business	OWN	F	F2	11-12-2021	5,600	0	152	646
1071570	other	RENT	B	B5	11-12-2021	5,375	0	121	1,476
1070078	Debt consolidation	OWN	C	C3	11-12-2021	6,500	0	153	7,678
1069971	major purchase	MORTGAGE	A	A1	11-12-2021	3,600	0	110	3,785
1069908	Debt consolidation	OWN	B	B5	11-12-2021	12,000	0	403	13,948
1069866	credit card	RENT	B	B1	11-12-2021	3,000	0	97	3,480
1069799	Debt consolidation	MORTGAGE	B	B3	11-12-2021	4,000	0	132	4,486
1069759	Debt consolidation	RENT	D	D1	11-12-2021	1,000	0	35	1,271
1069742	Debt consolidation	RENT	A	A1	11-12-2021	9,200	0	280	9,460
1069740	Debt consolidation	RENT	C	C4	11-12-2021	20,250	0	485	27,679
1069710	credit card	OWN	B	B3	11-12-2021	10,000	0	331	11,907
1069700	Debt consolidation	RENT	B	B3	11-12-2021	10,000	0	331	11,541
1069697	credit card	MORTGAGE	B	B1	11-12-2021	15,000	0	483	15,824
1069657	other	RENT	D	D2	11-12-2021	5,000	0	124	1,609
1069639	Debt consolidation	RENT	C	C5	11-12-2021	7,000	0	170	10,111
1069591	Debt consolidation	RENT	A	A5	11-12-2021	5,000	0	159	5,716
1069559	major purchase	RENT	B	B3	11-12-2021	6,000	0	198	2,050
1069539	Debt consolidation	MORTGAGE	A	A4	11-12-2021	31,825	0	996	34,887
1069530	credit card	RENT	C	C5	11-12-2021	7,000	0	246	8,855
1069522	credit card	RENT	B	B2	11-12-2021	12,400	0	404	14,541
1069506	Debt consolidation	RENT	A	A4	11-12-2021	12,000	0	375	13,517
1069469	Debt consolidation	MORTGAGE	A	A1	11-12-2021	6,000	0	183	6,066
1069465	Debt consolidation	MORTGAGE	A	A5	11-12-2021	5,000	0	159	5,021
1069453	Debt consolidation	RENT	A	A3	11-12-2021	11,000	0	330	12,150