

PIZZA SALES REPORT

pizza category

All



817.86K

Total Revenue



38.31

Avg Order Value



49574

Total Pizza Sold



21350

Total Order



2.32

Avg Pizzas Per Order

Busiest Days & Times

DAYS

Orders are **highest** on weekends, **Friday/Saturday** evenings.

MONTHLY

There are **maximum** orders from month of **July** and **January**

SALES PERFORMANCE

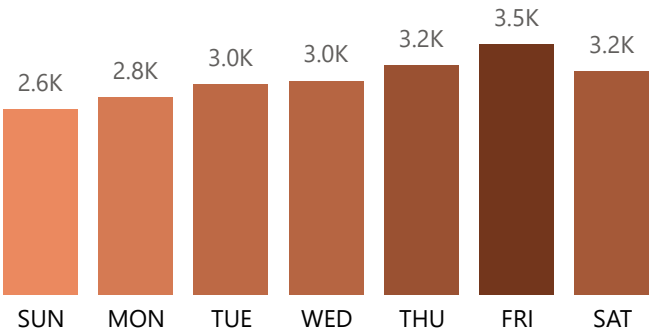
CATEGORY

Classic Category contributes to **maximum** sales & total orders

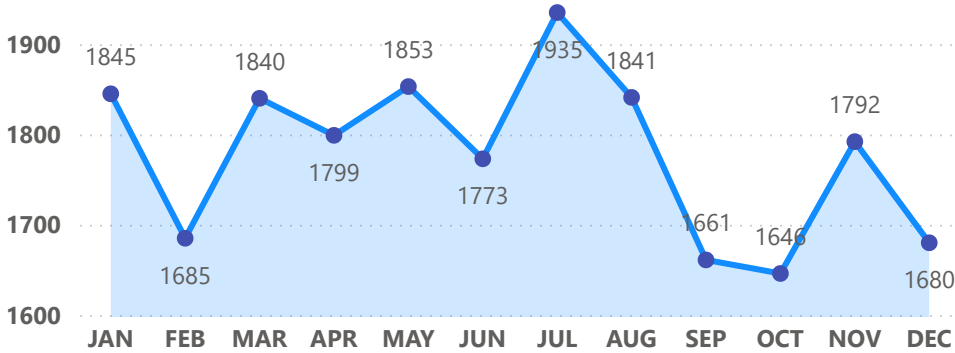
SIZE

Large size pizza contributes to maximum sales

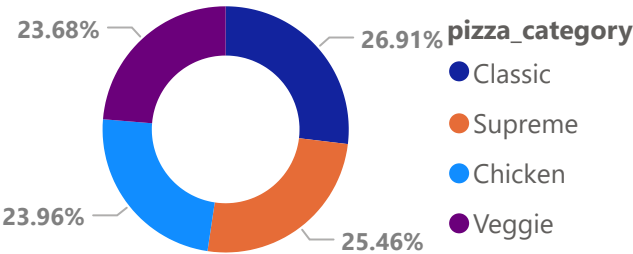
Daily Trends For Total Order



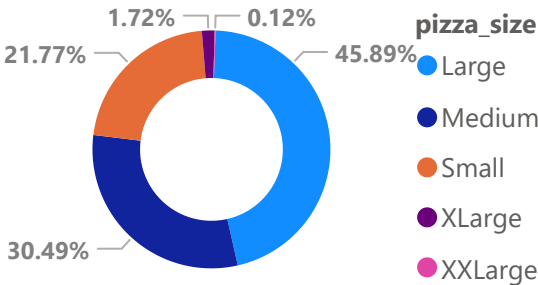
Montly Trend For Total Order



% of Sales By Pizza Category



% of Sales By Pizza Size



Total Pizza Sold by Pizza Category

