

CREDIT CARD TRANSACTION REPORT

Count

656K

Amount

45M

Revenue

55M

total
interest

7.84M

Q4

Q3

Q2

Q1

Silver

Blue

Gold

Platinum

Med

Low

High

F

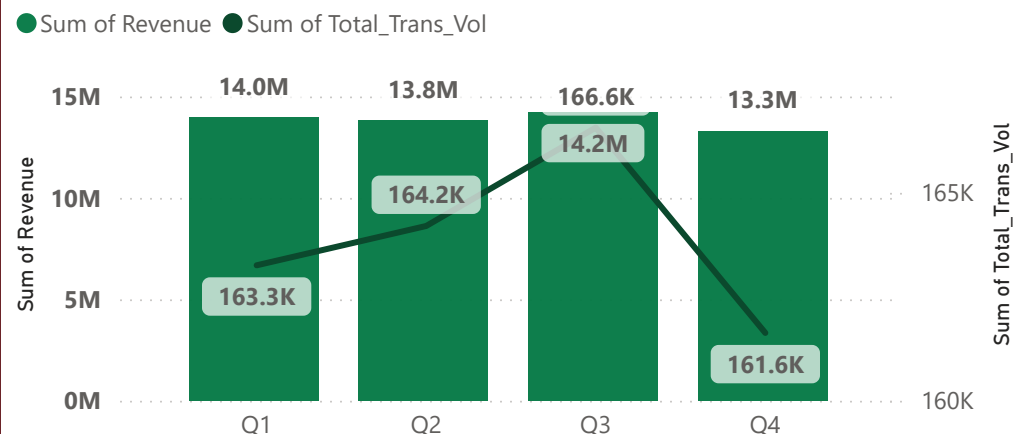
M

Week_Start_Date

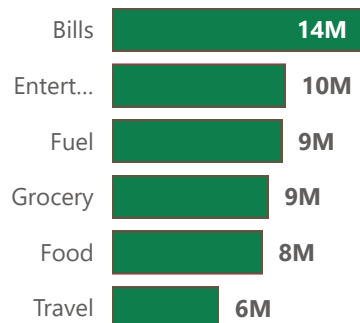
All

Card_Category	Sum of Revenue	Sum of Total_Trans_Amt	Sum of Interest_Earned
Blue	46139398	36957875	64,95,887.74
Gold	2454072	2024078	3,73,784.16
Platinum	1135608	953314	1,61,629.05
Silver	5586332	4586746	8,12,081.28
Total	55315410	44522013	78,43,382.23

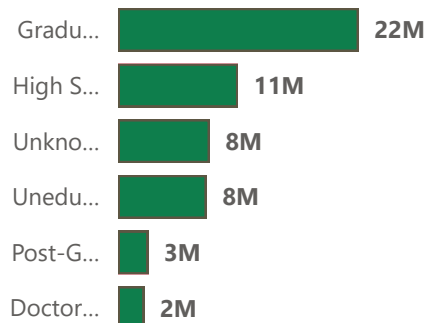
QTR Revenue and total trans count



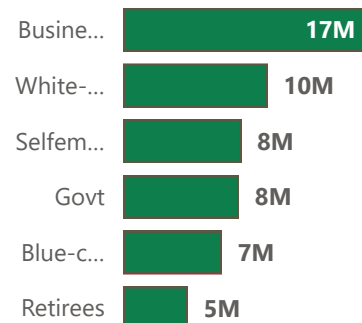
Revenue by Expenditure



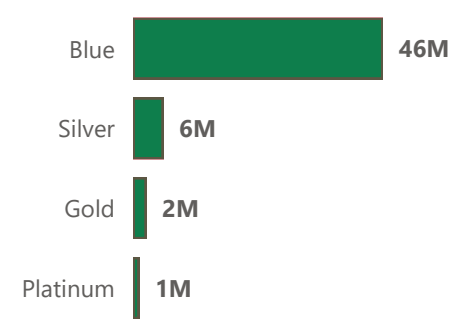
Revenue by Education



Revenue by Job type



Revenue by Card type



Revenue by chip type

