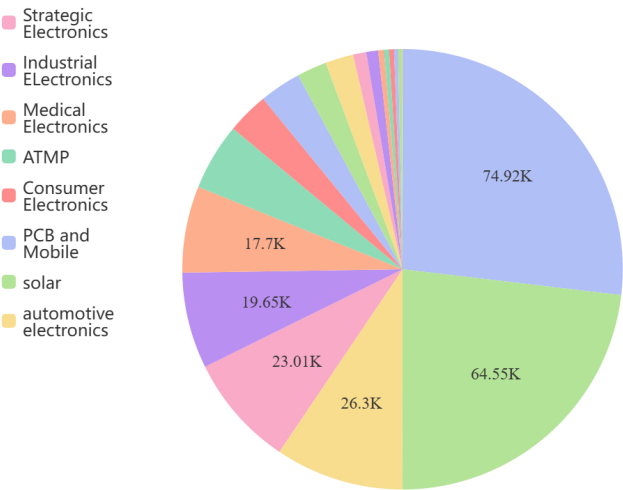


MSIPS Employment and Sector Analysis

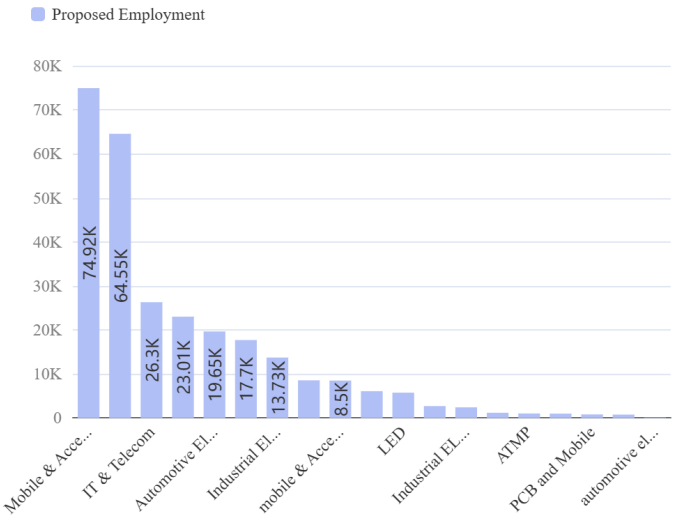
Analyze the proposed employment distribution and sectoral engagement across various applicants in the MSIPS dataset. This dashboard provides insights into the employment potential and sectoral focus by state and vertical, helping stakeholders understand the landscape of industrial and technological growth.

Percentage Share of Proposed Employment by Sector

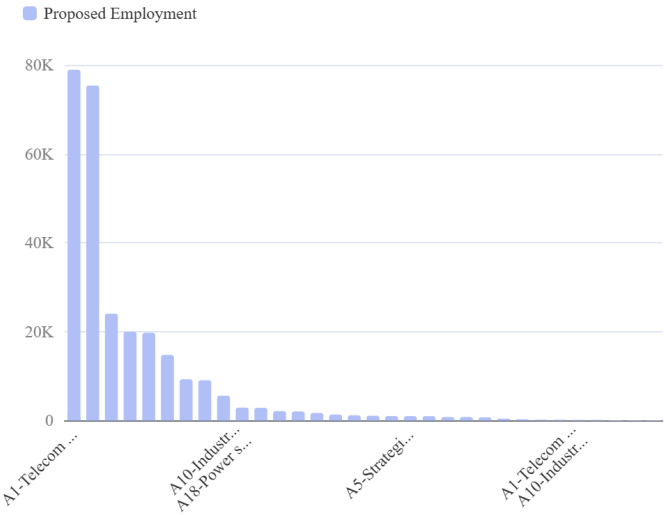


▲ 2/2 ▼

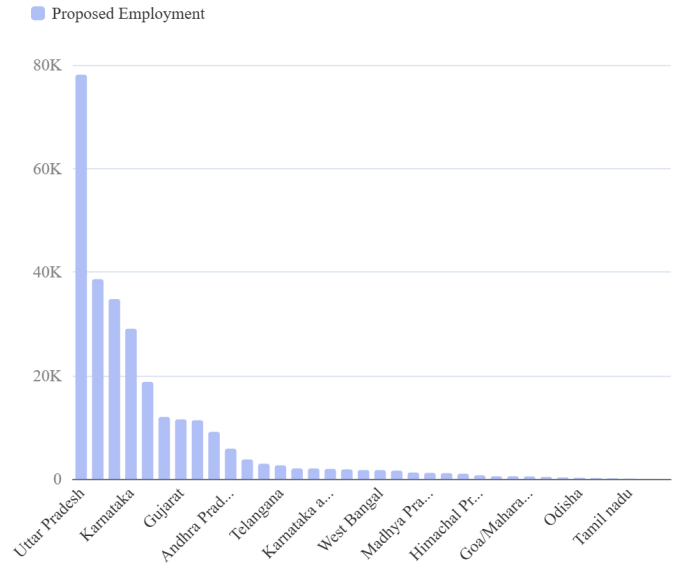
Distribution of Proposed Employment Across Sectors



Proposed Employment by Vertical



Proposed Employment by State



Sector Employment Summary

Sector	Total Proposed Employment
ATMP	1029
Automotive Electronics	19654
Components & accessories	17700
Consumer Appliances	23013
Consumer Electronics	995
Electronic Manufacturing Services	64545
IT & Telecom	26295
Industrial EElectronics	2426
Industrial Electronics	13729
LED	5752
Medical Electronics	1185
Mobile & Accessories	74919
PCB and Mobile	819
Printed Cicut Board	6093
Solar	8551
Strategic Electronics	2703
automotive electronics	128
mobile & Accessories	8500
solar	782

State Employment Summary

State	Total Proposed Employment
ANDHRA PRADESH	92
Andhra Pradesh	5845
Andhra pradesh	1597
Daman	1840
Delhi	370
Goa	2023
Goa/Maharastra/Tamilnadu/Uttar Pradesh	470
Gujarat	11497
Haryana	18748
Himachal Pradesh	693
Karnataka	29017
Karnataka and Maharashtra	1700
Karnataka and Telangana	1919
Kerala	11322
MAHARASHTRA	1114
Madhya Pradesh	1157
Maharashtra	34740
Maharashtra and Dadra & Nagar Haveli	2929
Maharashtra and Karnataka	2010
Odisha	213
Punjab	150
Rajasthan	11963
TAMIL NADU	516
TELANGANA	1000
Tamil Nadu	38583
Tamil Nadu and Maharashtra	0
Tamil Nadu and Uttar Pradesh	9085
Tamil nadu	61
Telangana	2611
Telangana, Rajasthan	3750
UTTAR PRADESH	500
Uttar Pradesh	78102
Uttar pradesh	9
Uttarakhand	1228
West Bangal	1699
uttar pradesh	265