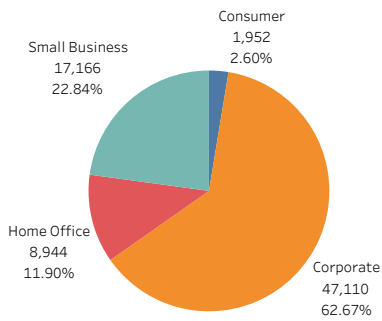
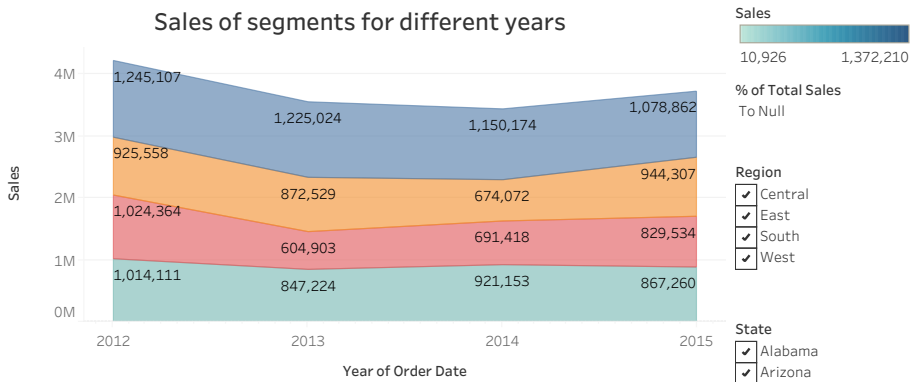


# Walmart Sales Data Analysis

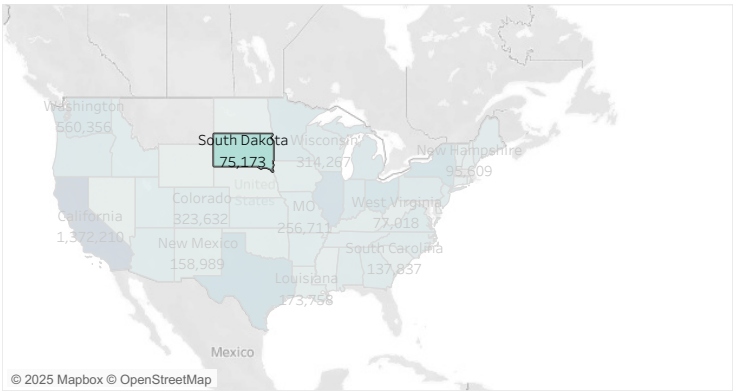
Sales of Segments



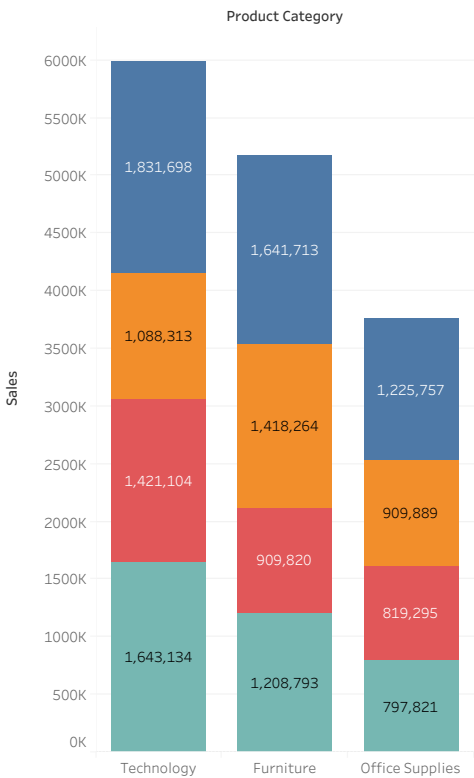
Sales of segments for different years



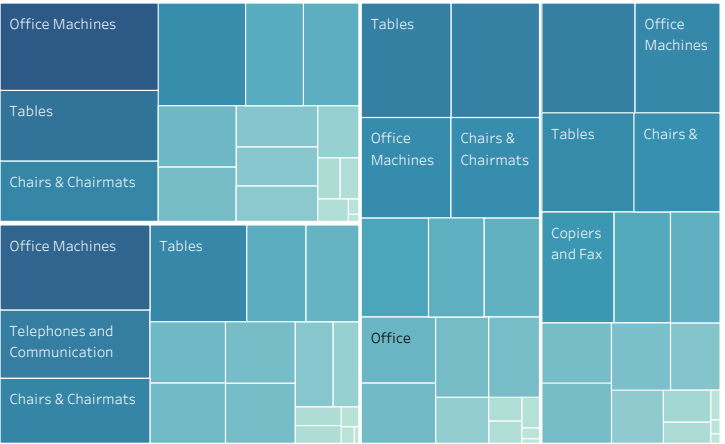
State wise sales



Category & Region Sales



Sales across subcategories



- Sales**
- 10,926 1,372,210
- % of Total Sales**
- To Null
- Region**
- ☒ Central
  - ☒ East
  - ☒ South
  - ☒ West
- State**
- ☒ Alabama
  - ☒ Arizona
  - ☒ Arkansas
  - ☒ California
  - ☒ Colorado
  - ☒ Connecticut
  - ☒ Delaware
  - ☒ Florida
  - ☒ Georgia
  - ☒ Idaho
  - ☒ Illinois
  - ☒ Indiana
  - ☒ Iowa
  - ☒ Kansas
  - ☒ Kentucky
  - ☒ Louisiana
  - ☒ MA
  - ☒ Maine
  - ☒ Maryland
  - ☒ Michigan
  - ☒ Minnesota
  - ☒ Mississippi
  - ☒ MO
  - ☒ Montana
  - ☒ Nebraska
  - ☒ Nevada
  - ☒ New Hampshire
  - ☒ New Jersey
  - ☒ New Mexico
  - ☒ New York
  - ☒ North Carolina
  - ☒ North Dakota
  - ☒ Ohio
  - ☒ Oklahoma
  - ☒ Oregon
  - ☒ Pennsylvania
  - ☒ Rhode Island
  - ☒ South Carolina
  - ☒ South Dakota
  - ☒ Tennessee
  - ☒ Texas
  - ☒ Utah
  - ☒ Vermont
  - ☒ Virginia
  - ☒ Washington
  - ☒ West Virginia
  - ☒ Wisconsin
  - ☒ Wyoming