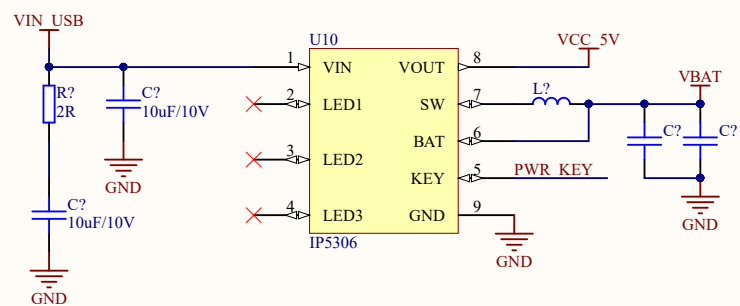
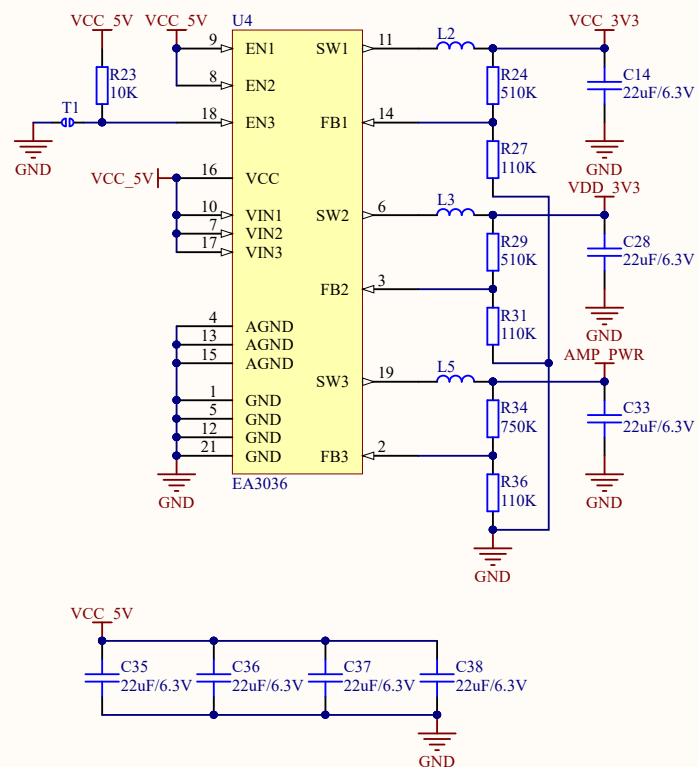
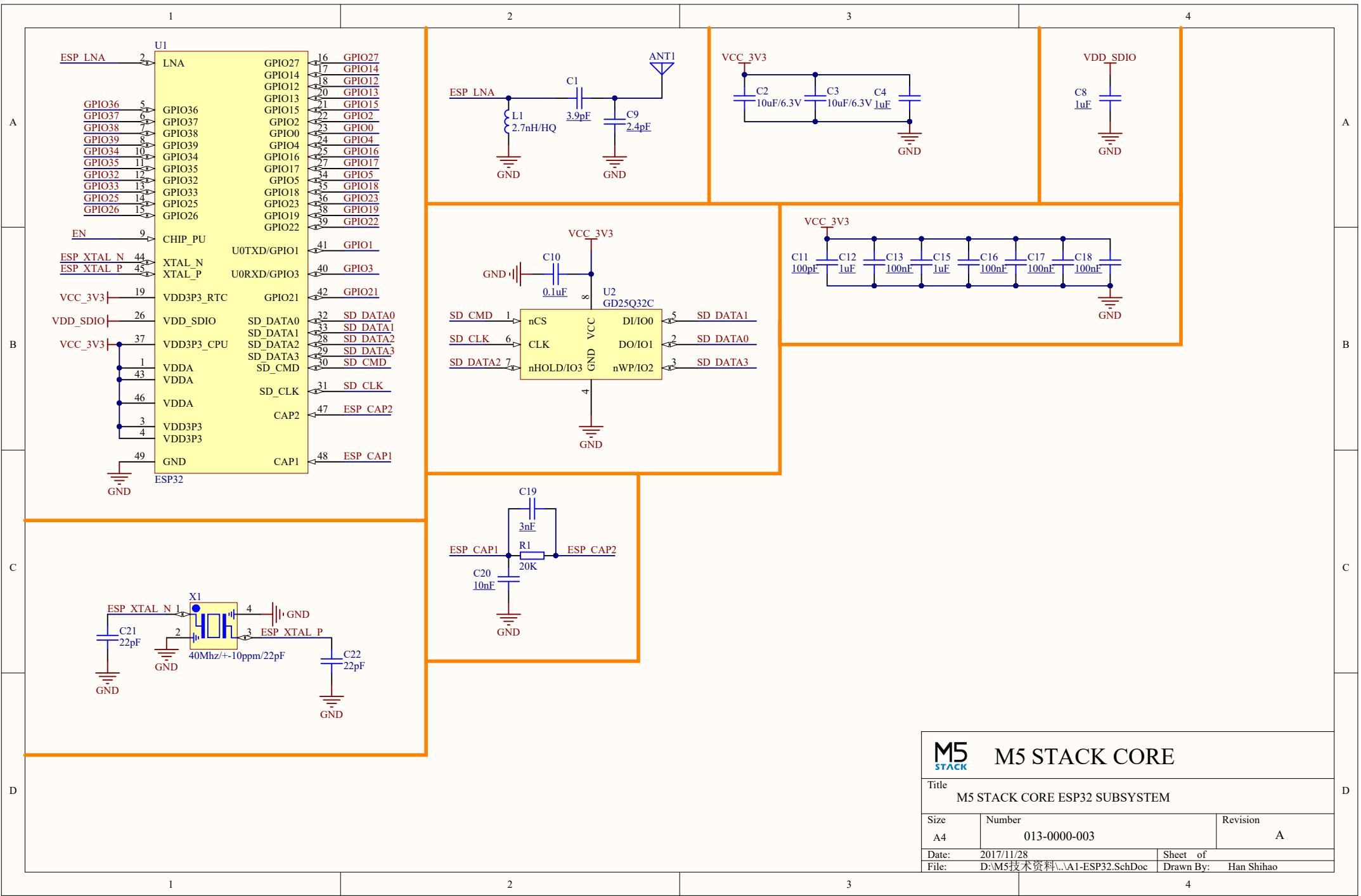


AABCD



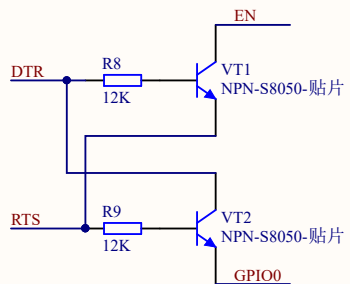
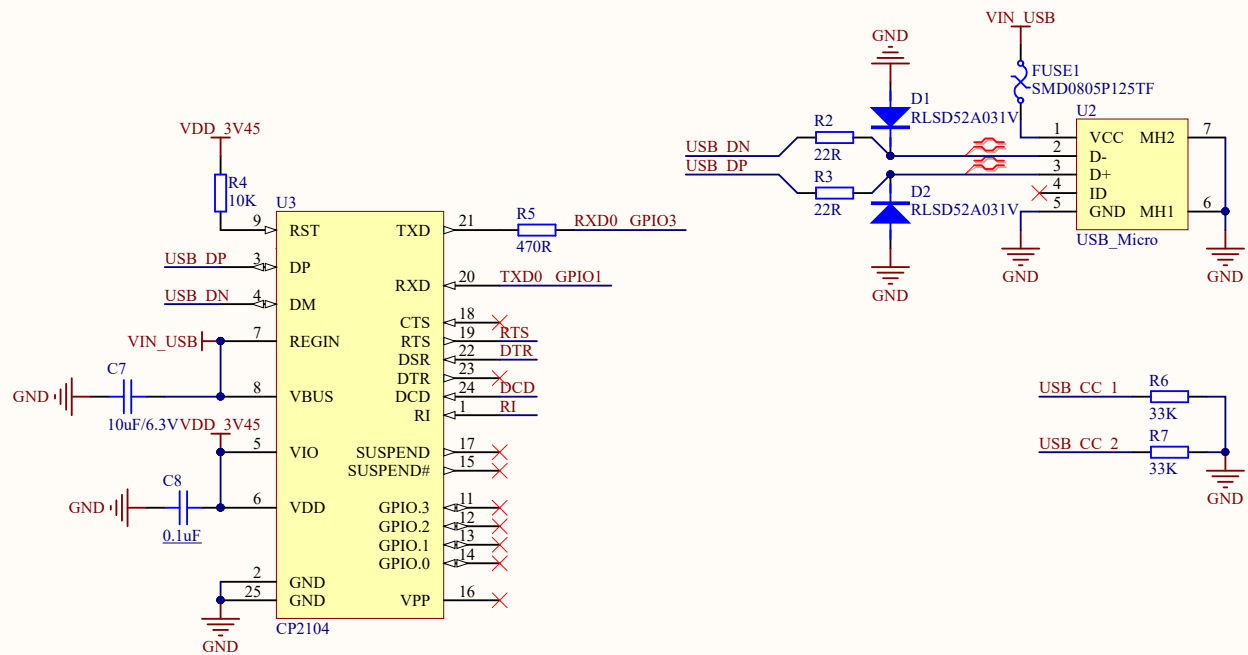
<div>M5 STACK</div>		M5 STACK CORE	
Title			
M5 STACK CORE POWER MANAGEMENT			
Size	Number	Revision	
A4	013-0000-002	A	
Date:	2017/11/28	Sheet of	
File:	D:\M5技术资料\A1-PWR.SchDoc	Drawn By:	Han Shihao



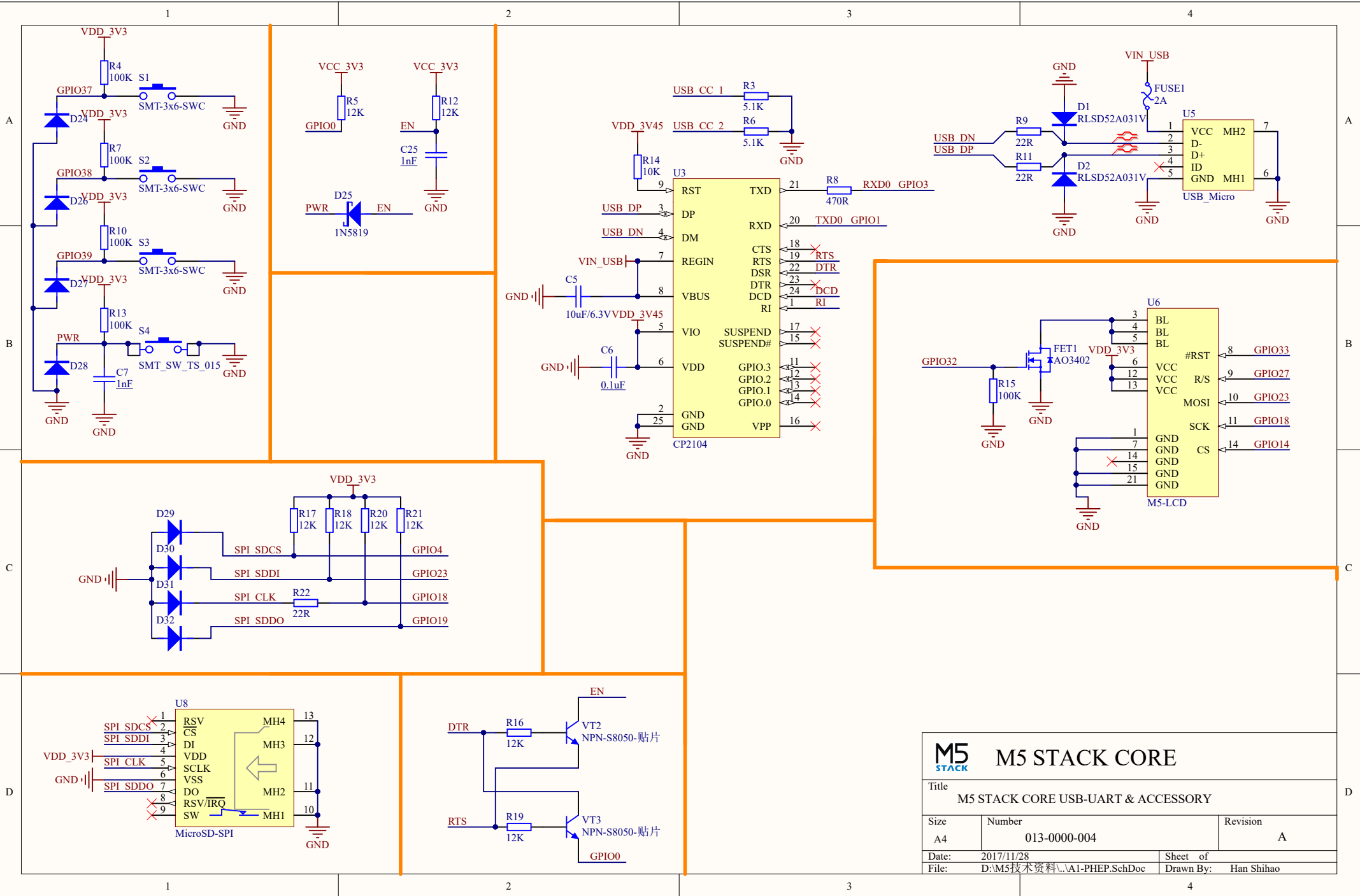
M5
STACK

M5 STACK CORE

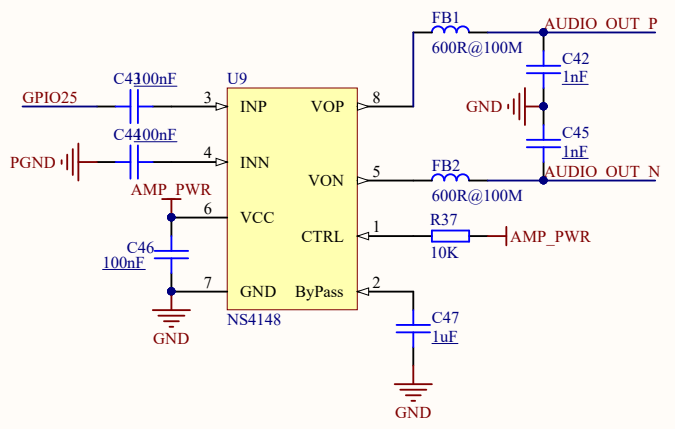
Title		
M5 STACK CORE ESP32 SUBSYSTEM		
Size	Number	Revision
A4	013-0000-003	A
Date:	2017/11/28	Sheet of
File:	D:\M5技术资料\A1-ESP32.SchDoc	Drawn By: Han Shihao



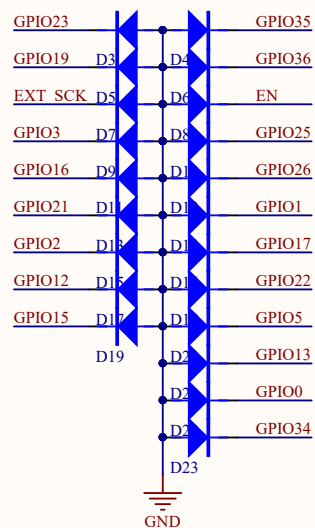
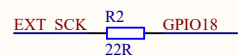
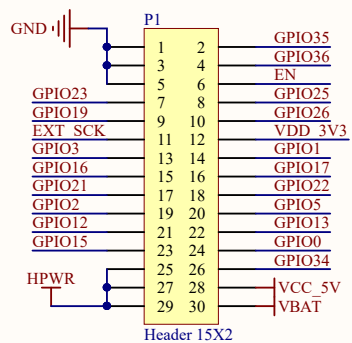
Title		
Size A4	Number	Revision
Date:	2017/11/28	Sheet of
File:	D:\M5技术资料\A1-DEBUG.SchDoc	Drawn By:



M5 STACK CORE		
Title		
M5 STACK CORE USB-UART & ACCESSORY		
Size	Number	Revision
A4	013-0000-004	A
Date:	2017/11/28	Sheet of
File:	D:\M5技术资料\A1-PHEP.SchDoc	Drawn By: Han Shihao



Title		
Size A4	Number	Revision
Date:	2017/11/28	Sheet of
File:	D:\M5技术资料\A1-AUDIO-AMP.SchDoc	Drawn By:



	GND	1	2	ADC1	GPIO35
	GND	3	4	ADC2	GPIO36
	GND	5	6	RESET	EN
GPIO23	MOSI	7	8	DAC0/AUDIO_L	GPIO25
GPIO19	MISO	9	10	DAC1/AUDIO_R	GPIO26
GPIO18	SCK	11	12	3.3V	
GPIO3	IO0/RXD1	13	14	IO1/TXD1	GPIO1
GPIO16	IO2/RXD2	15	16	IO3/TXD2	GPIO17
GPIO21	IO4/SDA	17	18	IO5/SCL	GPIO22
GPIO2	IO6	19	20	IO7	GPIO5
GPIO12	IO8/IIS_SCLK	21	22	IO9/IIS_WS	GPIO13
GPIO15	IO10/IIS_OUT	23	24	IO11/IIS_MCLK/BOOT	GPIO0
	HPWR	25	26	ADC0/IIS_IN	GPIO34
	HPWR	27	28	5V	
	HPWR	29	30	BATTERY	

M5 STACK M5 STACK CORE			
Title			
M5 STACK CORE M.BUS DEFINATION			
Size	Number	Revision	
A4	013-0000-005	A	
Date:	2017/11/28	Sheet of	
File:	D:\M5技术资料\A1-MBUS.SchDoc	Drawn By:	Han Shihao