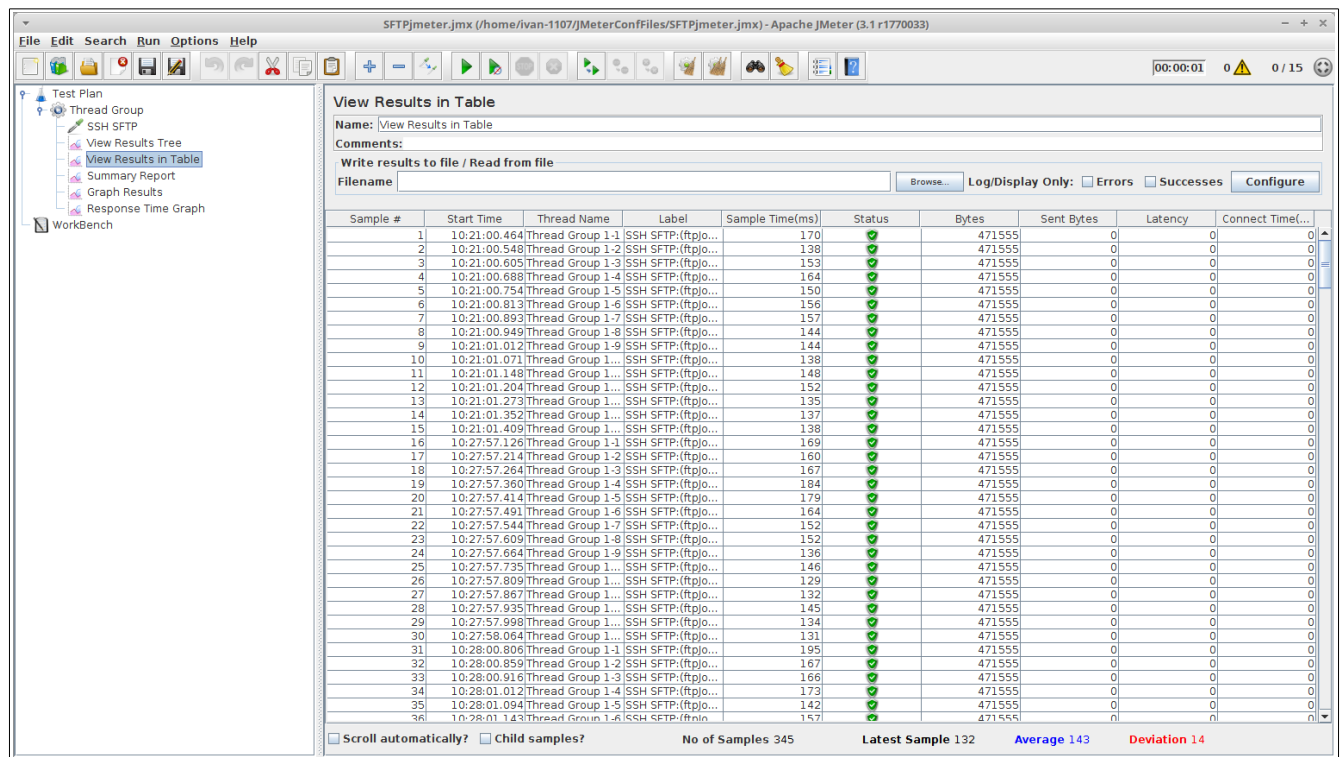
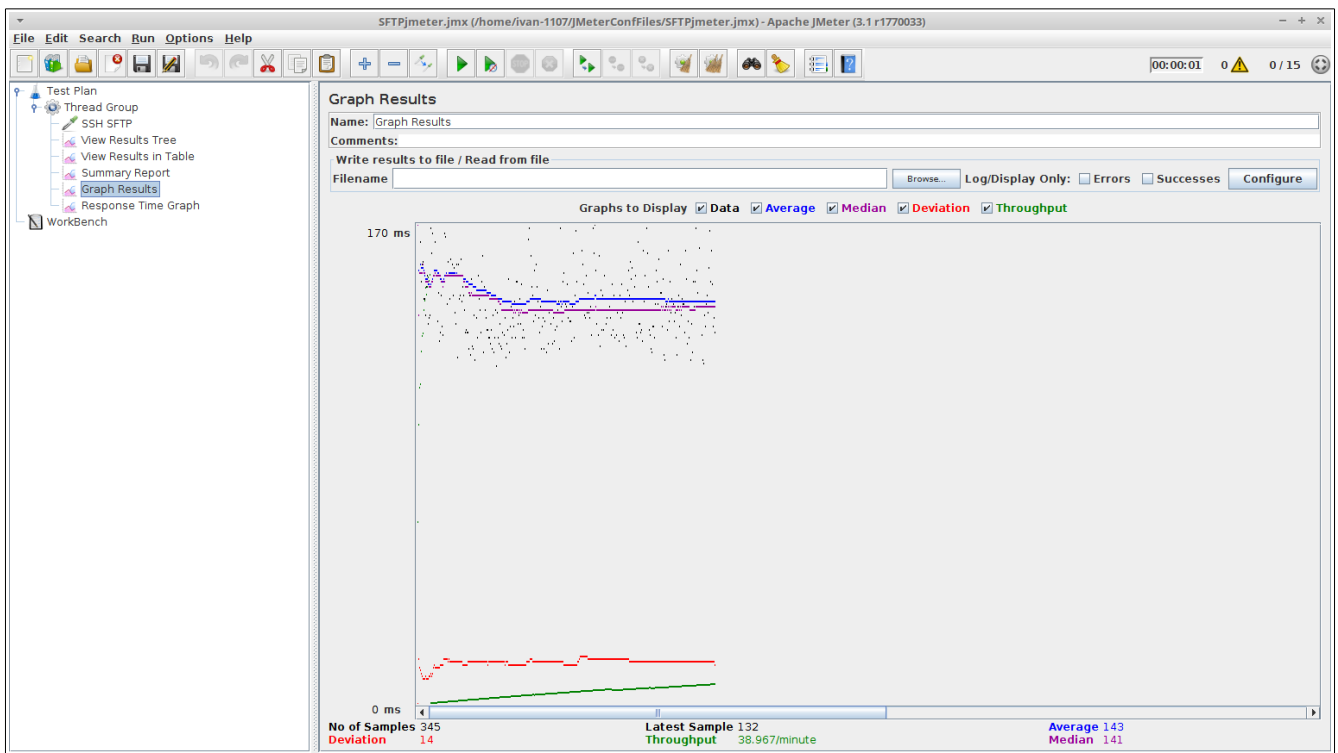
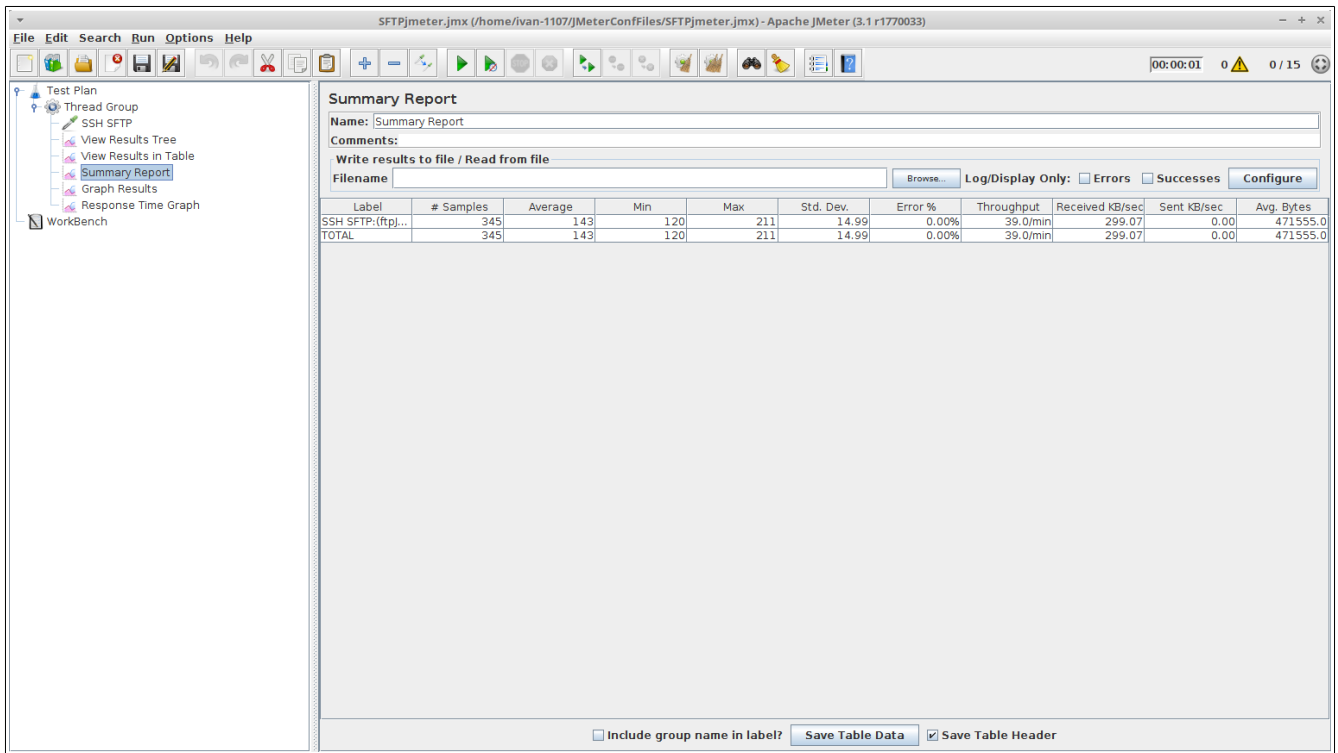


- SFTP





JDBCclase.jmx (/home/ivan-1107/JMeterConfFiles/JDBCclase.jmx) - Apache JMeter (3.1 r1770033)

File Edit Search Run Options Help

00:00:01 0 0/15

Test Plan

- Thread Group
 - JDBC Connection Configuration
 - JDBC Request
 - View Results Tree
 - View Results in Table**
 - Summary Report
 - Response Time Graph
 - Graph Results
 - WorkBench

View Results in Table

Name: View Results in Table

Comments:

Write results to file / Read from file

Filename: Browse...

Log/Display Only: ☐ Errors ☐ Successes

Sample #	Start Time	Thread Name	Label	Sample Time(ms)	Status	Bytes	Sent Bytes	Latency	Connect Time...
1	13:09:56.674	Thread Group 1-1	JDBC Request	628	✓	20540	0	595	574
2	13:09:57.003	Thread Group 1-6	JDBC Request	295	✓	20540	0	266	245
3	13:09:56.935	Thread Group 1-5	JDBC Request	383	✓	20540	0	334	313
4	13:09:57.140	Thread Group 1-8	JDBC Request	183	✓	20540	0	134	108
5	13:09:56.869	Thread Group 1-4	JDBC Request	455	✓	20540	0	401	379
6	13:09:57.074	Thread Group 1-7	JDBC Request	253	✓	20540	0	200	174
7	13:09:57.274	Thread Group 1-...	JDBC Request	53	✓	20540	0	5	0
8	13:09:56.735	Thread Group 1-2	JDBC Request	593	✓	20540	0	536	513
9	13:09:57.207	Thread Group 1-9	JDBC Request	125	✓	20540	0	66	41
10	13:09:56.802	Thread Group 1-3	JDBC Request	532	✓	20540	0	470	446
11	13:09:57.340	Thread Group 1-...	JDBC Request	8	✓	20540	0	4	0
12	13:09:57.407	Thread Group 1-...	JDBC Request	5	✓	20540	0	4	0
13	13:09:57.474	Thread Group 1-...	JDBC Request	6	✓	20540	0	4	0
14	13:09:57.541	Thread Group 1-...	JDBC Request	11	✓	20540	0	7	0
15	13:09:57.610	Thread Group 1-...	JDBC Request	4	✓	20540	0	2	0
16	13:28:33.450	Thread Group 1-1	JDBC Request	34	✓	20540	0	33	30
17	13:28:33.515	Thread Group 1-2	JDBC Request	4	✓	20540	0	3	1
18	13:28:33.583	Thread Group 1-3	JDBC Request	10	✓	20540	0	6	0
19	13:28:33.650	Thread Group 1-4	JDBC Request	5	✓	20540	0	4	0
20	13:28:33.716	Thread Group 1-5	JDBC Request	3	✓	20540	0	2	0
21	13:28:33.783	Thread Group 1-6	JDBC Request	3	✓	20540	0	2	0
22	13:28:33.851	Thread Group 1-7	JDBC Request	7	✓	20540	0	4	0
23	13:28:33.917	Thread Group 1-8	JDBC Request	9	✓	20540	0	6	0
24	13:28:33.984	Thread Group 1-9	JDBC Request	9	✓	20540	0	6	0
25	13:28:34.051	Thread Group 1-...	JDBC Request	3	✓	20540	0	2	0
26	13:28:34.117	Thread Group 1-...	JDBC Request	3	✓	20540	0	2	0
27	13:28:34.184	Thread Group 1-...	JDBC Request	4	✓	20540	0	3	0
28	13:28:34.252	Thread Group 1-...	JDBC Request	8	✓	20540	0	5	0
29	13:28:34.318	Thread Group 1-...	JDBC Request	8	✓	20540	0	5	0
30	13:28:34.385	Thread Group 1-...	JDBC Request	8	✓	20540	0	6	0
31	13:28:35.015	Thread Group 1-1	JDBC Request	26	✓	20540	0	24	23
32	13:28:35.081	Thread Group 1-2	JDBC Request	3	✓	20540	0	2	0
33	13:28:35.148	Thread Group 1-3	JDBC Request	9	✓	20540	0	6	0
34	13:28:35.215	Thread Group 1-4	JDBC Request	9	✓	20540	0	6	1
35	13:28:35.281	Thread Group 1-5	JDBC Request	3	✓	20540	0	2	0
36	13:28:35.349	Thread Group 1-6	JDBC Request	3	✓	20540	0	2	0

☐ Scroll automatically? ☐ Child samples? No of Samples 105 Latest Sample 7 Average 39 Deviation 116

JDBCclase.jmx (/home/ivan-1107/JMeterConfFiles/JDBCclase.jmx) - Apache JMeter (3.1 r1770033)

File Edit Search Run Options Help

00:00:01 0 0/15

Test Plan

- Thread Group
 - JDBC Connection Configuration
 - JDBC Request
 - View Results Tree
 - View Results in Table
 - Summary Report**
 - Response Time Graph
 - Graph Results
 - WorkBench

Summary Report

Name: Summary Report

Comments:

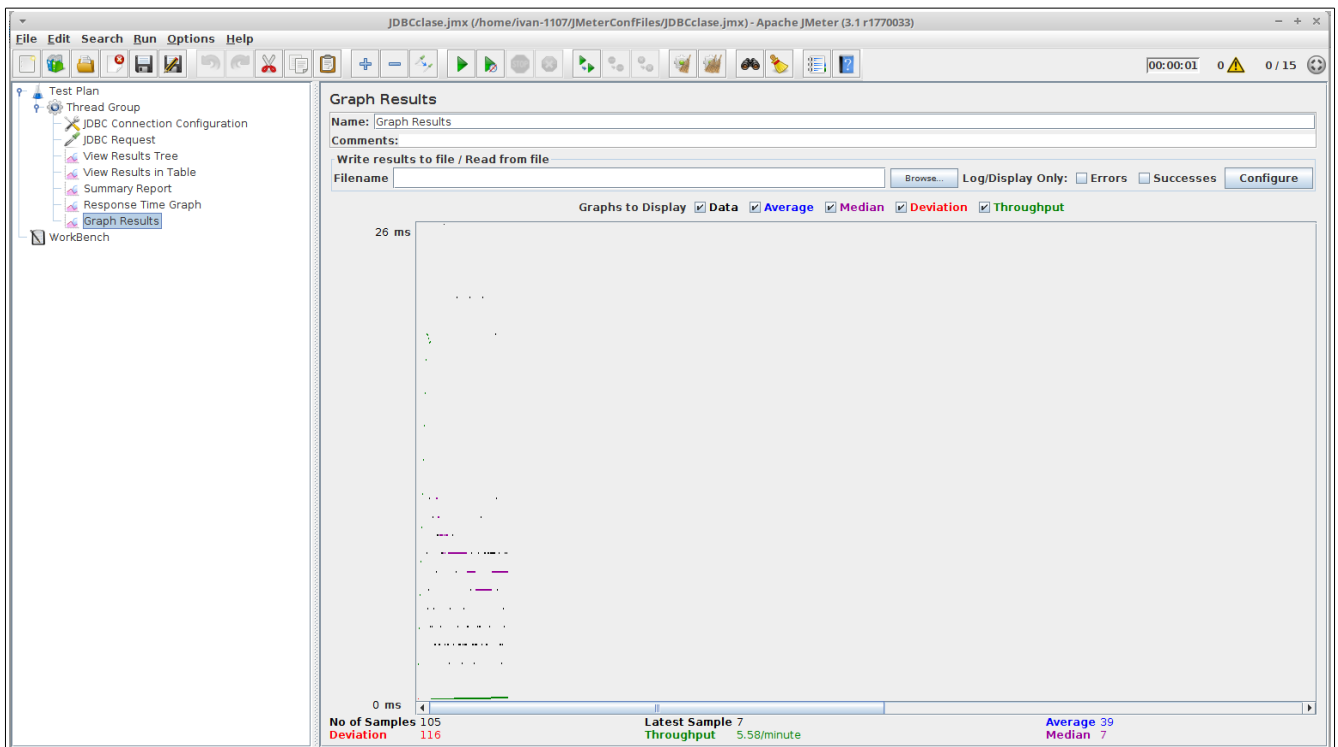
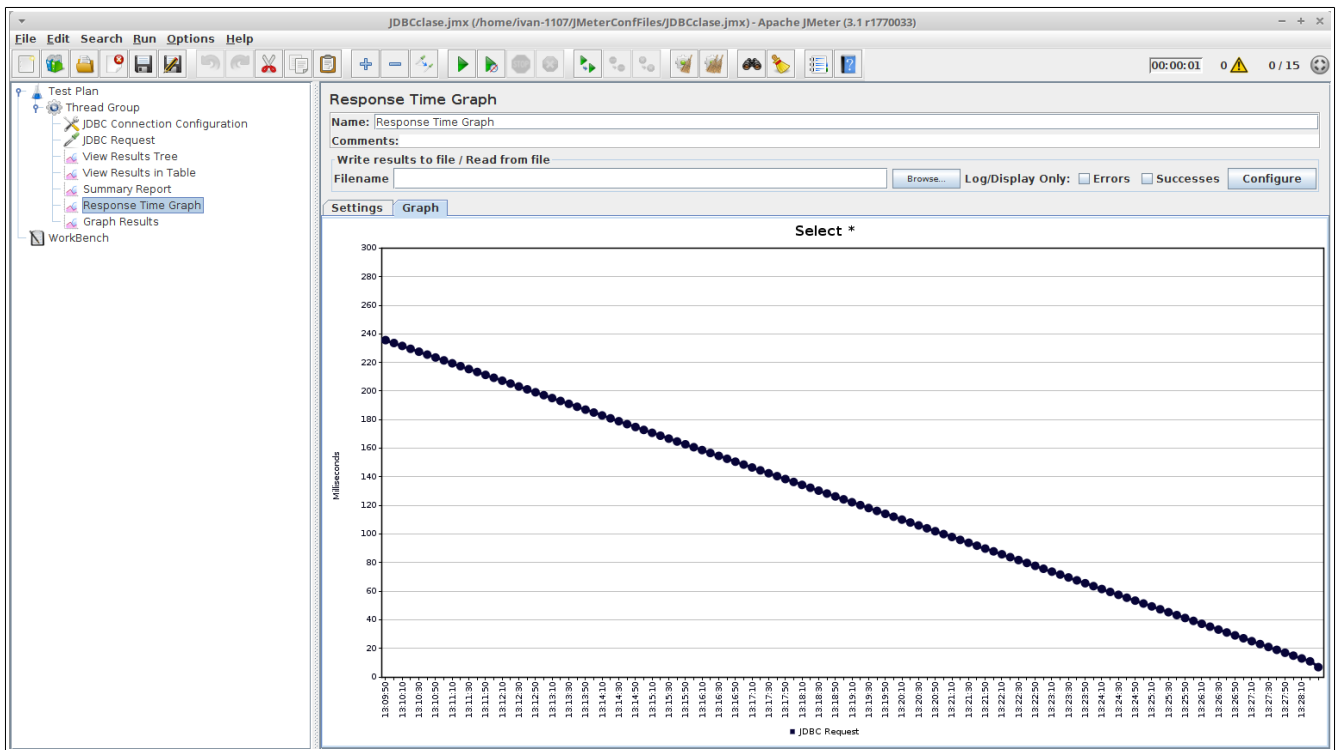
Write results to file / Read from file

Filename: Browse...

Log/Display Only: ☐ Errors ☐ Successes

Label	# Samples	Average	Min	Max	Std. Dev.	Error %	Throughput	Received KB/sec	Sent KB/sec	Avg. Bytes
JDBC Request	105	39	2	628	116.66	0.00%	5.6/min	1.87	0.00	20540.0
TOTAL	105	39	2	628	116.66	0.00%	5.6/min	1.87	0.00	20540.0

☐ Include group name in label? ☒ Save Table Header



- JDBC (Update)

JDBCcclase.jmx (/home/ivan-1107/JMeterConfFiles/JDBCcclase.jmx) - Apache JMeter (3.1 r1770033)

File Edit Search Run Options Help

Test Plan

- Thread Group
 - JDBC Connection Configuration
 - JDBC Request
 - View Results Tree**
 - View Results in Table
 - Summary Report
 - Response Time Graph
 - Graph Results
- WorkBench

View Results Tree

Name: View Results Tree

Comments:

Write results to file / Read from file

Filename: Browse... Log/Display Only: ☐ Errors ☐ Successes

Search: Case sensitive ☐ Regular exp.

Text

Sampler result Request Response data

Thread Name: Thread Group 1-15
 Sample Start: 2017-02-14 14:07:30 CST
 Load time: 23
 Connect Time: 0
 Latency: 22
 Size in bytes: 11
 Sent bytes: 0
 Headers size in bytes: 0
 Body size in bytes: 11
 Sample Count: 1
 Error Count: 0
 Data type ("text"/"bin"/""): text
 Response code: 200
 Response message: OK

Response headers:
 1433291340, URL=jdbc:mysql://127.0.0.1:3306/test, UserName=root@localhost, MySQL Connector Java

SampleResult fields:
 ContentType: text/plain
 DataEncoding: UTF-8

☒ Scroll automatically?

JDBCcclase.jmx (/home/ivan-1107/JMeterConfFiles/JDBCcclase.jmx) - Apache JMeter (3.1 r1770033)

File Edit Search Run Options Help

Test Plan

- Thread Group
 - JDBC Connection Configuration
 - JDBC Request
 - View Results Tree
 - View Results in Table**
 - Summary Report
 - Response Time Graph
 - Graph Results
- WorkBench

View Results in Table

Name: View Results in Table

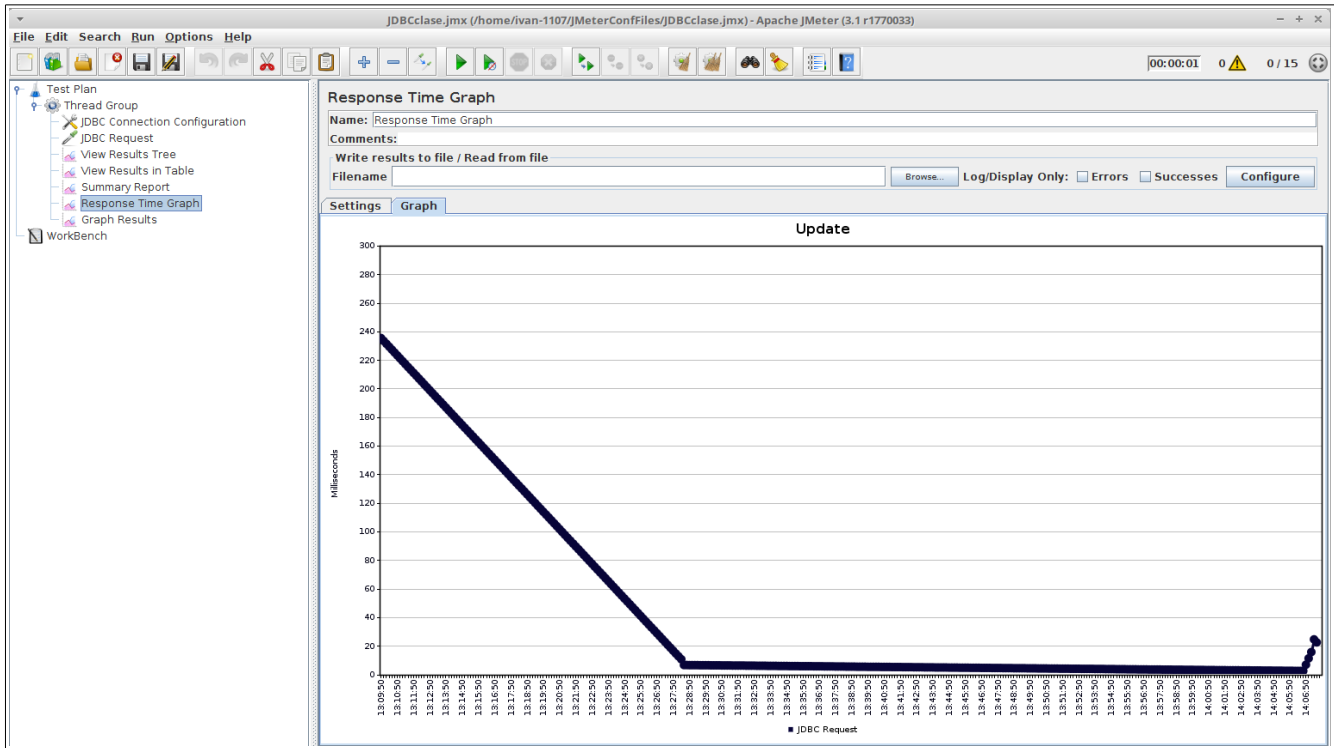
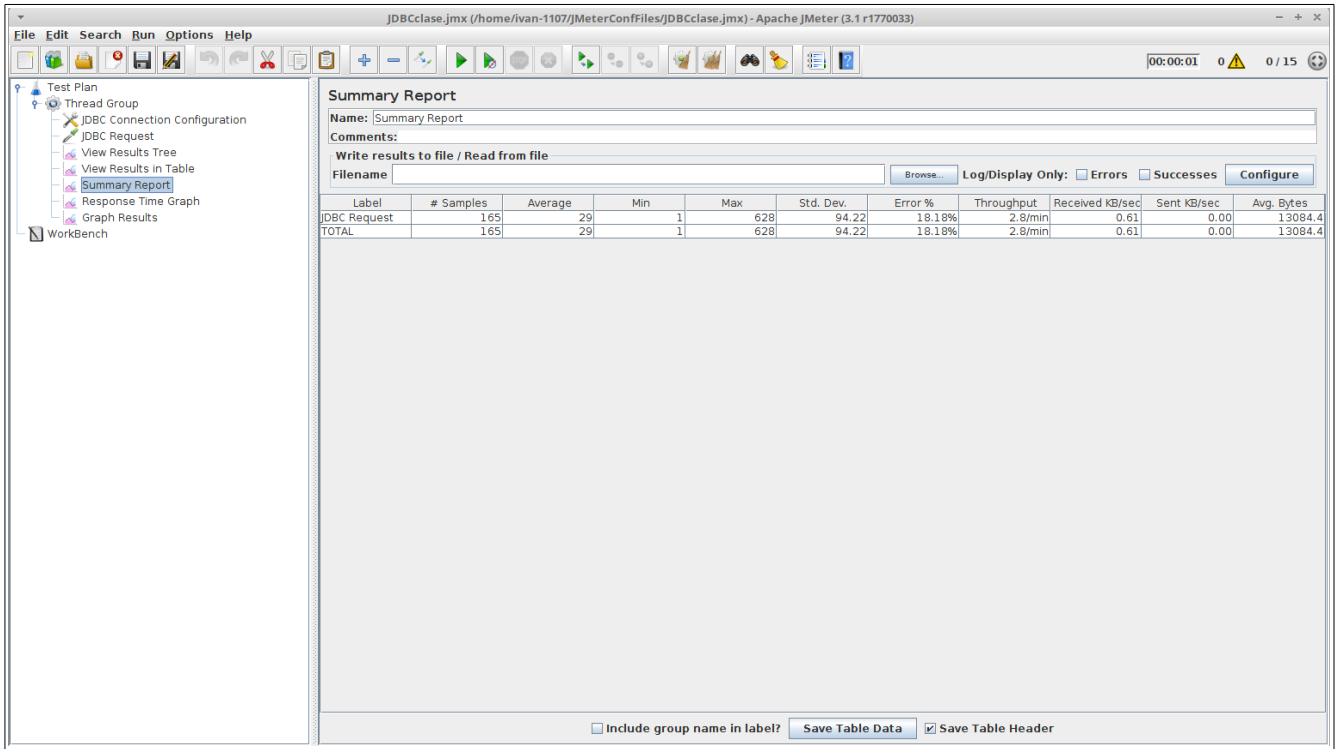
Comments:

Write results to file / Read from file

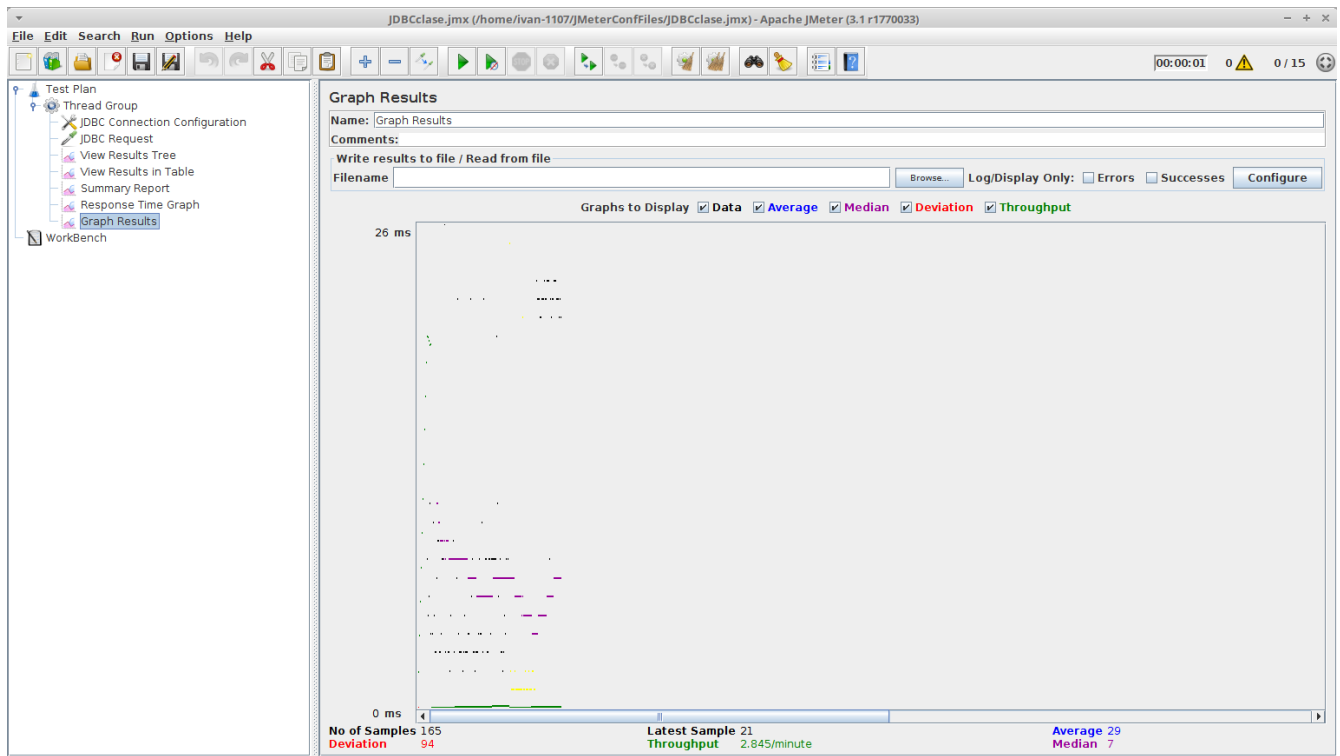
Filename: Browse... Log/Display Only: ☐ Errors ☐ Successes

Sample #	Start Time	Thread Name	Label	Sample Time(ms)	Status	Bytes	Sent Bytes	Latency	Connect Time...
1	13:09:56.674	Thread Group 1-1	JDBC Request	628	✓	20540	0	595	574
2	13:09:57.003	Thread Group 1-6	JDBC Request	295	✓	20540	0	266	245
3	13:09:56.935	Thread Group 1-5	JDBC Request	383	✓	20540	0	334	312
4	13:09:57.140	Thread Group 1-8	JDBC Request	183	✓	20540	0	134	108
5	13:09:56.869	Thread Group 1-4	JDBC Request	455	✓	20540	0	401	379
6	13:09:57.074	Thread Group 1-7	JDBC Request	253	✓	20540	0	200	174
7	13:09:57.274	Thread Group 1-...	JDBC Request	53	✓	20540	0	5	0
8	13:09:56.735	Thread Group 1-2	JDBC Request	593	✓	20540	0	536	513
9	13:09:57.207	Thread Group 1-9	JDBC Request	125	✓	20540	0	66	41
10	13:09:56.802	Thread Group 1-3	JDBC Request	532	✓	20540	0	470	446
11	13:09:57.340	Thread Group 1-...	JDBC Request	8	✓	20540	0	4	0
12	13:09:57.407	Thread Group 1-...	JDBC Request	5	✓	20540	0	4	0
13	13:09:57.474	Thread Group 1-...	JDBC Request	6	✓	20540	0	4	0
14	13:09:57.541	Thread Group 1-...	JDBC Request	11	✓	20540	0	7	0
15	13:09:57.610	Thread Group 1-...	JDBC Request	4	✓	20540	0	2	0
16	13:28:33.450	Thread Group 1-1	JDBC Request	34	✓	20540	0	33	30
17	13:28:33.515	Thread Group 1-2	JDBC Request	4	✓	20540	0	3	1
18	13:28:33.583	Thread Group 1-3	JDBC Request	10	✓	20540	0	6	0
19	13:28:33.650	Thread Group 1-4	JDBC Request	5	✓	20540	0	4	0
20	13:28:33.716	Thread Group 1-5	JDBC Request	3	✓	20540	0	2	0
21	13:28:33.783	Thread Group 1-6	JDBC Request	3	✓	20540	0	2	0
22	13:28:33.851	Thread Group 1-7	JDBC Request	7	✓	20540	0	4	0
23	13:28:33.917	Thread Group 1-8	JDBC Request	9	✓	20540	0	6	0
24	13:28:33.984	Thread Group 1-9	JDBC Request	9	✓	20540	0	6	0
25	13:28:34.051	Thread Group 1-...	JDBC Request	3	✓	20540	0	2	0
26	13:28:34.117	Thread Group 1-...	JDBC Request	3	✓	20540	0	2	0
27	13:28:34.184	Thread Group 1-...	JDBC Request	4	✓	20540	0	3	0
28	13:28:34.252	Thread Group 1-...	JDBC Request	8	✓	20540	0	5	0
29	13:28:34.318	Thread Group 1-...	JDBC Request	8	✓	20540	0	5	0
30	13:28:34.385	Thread Group 1-...	JDBC Request	8	✓	20540	0	6	0
31	13:28:35.015	Thread Group 1-1	JDBC Request	26	✓	20540	0	24	23
32	13:28:35.081	Thread Group 1-2	JDBC Request	3	✓	20540	0	2	0
33	13:28:35.148	Thread Group 1-3	JDBC Request	9	✓	20540	0	6	0
34	13:28:35.215	Thread Group 1-4	JDBC Request	9	✓	20540	0	6	1
35	13:28:35.281	Thread Group 1-5	JDBC Request	3	✓	20540	0	2	0
36	13:28:35.348	Thread Group 1-6	JDBC Request	3	✓	20540	0	2	0

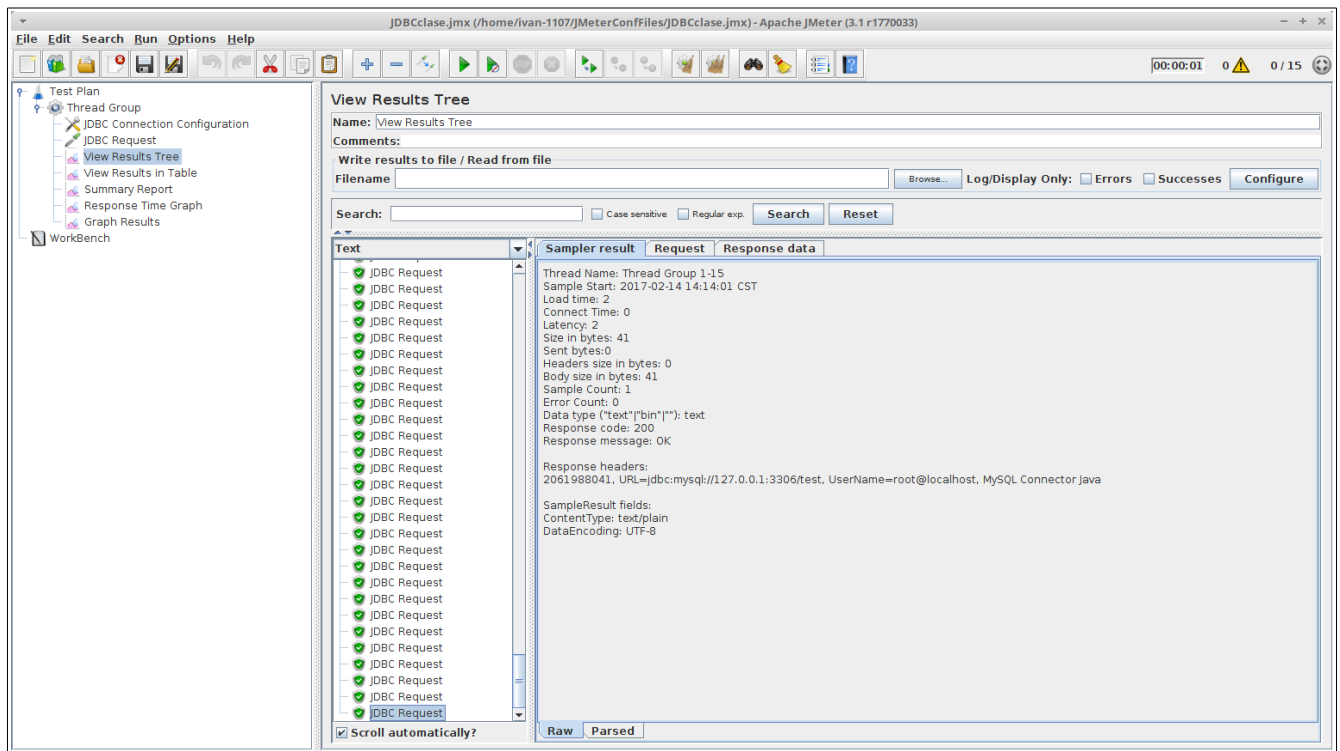
☐ Scroll automatically? ☐ Child samples? No of Samples 165 Latest Sample 21 Average 29 Deviation 94



(El último pico)



- JDBC (Delete)



JDBCclase.jmx (/home/ivan-1107/JMeterConfFiles/JDBCclase.jmx) - Apache JMeter (3.1 r1770033)

File Edit Search Run Options Help

Test Plan

- Thread Group
 - JDBC Connection Configuration
 - JDBC Request
 - View Results Tree
 - View Results in Table**
 - Summary Report
 - Response Time Graph
 - Graph Results
- WorkBench

View Results in Table

Name: View Results in Table

Comments:

Write results to file / Read from file

Filename: Browse...

Log/Display Only: ☐ Errors ☐ Successes

Sample #	Start Time	Thread Name	Label	Sample Time(ms)	Status	Bytes	Sent Bytes	Latency	Connect Time...
190	14:13:55.599	Thread Group 1...	JDBC Request	1	✓	41	0	1	0
191	14:13:55.636	Thread Group 1...	JDBC Request	2	✓	41	0	2	0
192	14:13:55.703	Thread Group 1...	JDBC Request	2	✓	41	0	2	0
193	14:13:55.770	Thread Group 1...	JDBC Request	2	✓	41	0	2	0
194	14:13:55.836	Thread Group 1...	JDBC Request	2	✓	41	0	2	0
195	14:13:55.903	Thread Group 1...	JDBC Request	2	✓	41	0	2	0
196	14:13:57.428	Thread Group 1-1	JDBC Request	15	✓	41	0	15	15
197	14:13:57.494	Thread Group 1-2	JDBC Request	2	✓	41	0	1	0
198	14:13:57.561	Thread Group 1-3	JDBC Request	2	✓	41	0	1	0
199	14:13:57.628	Thread Group 1-4	JDBC Request	1	✓	41	0	1	0
200	14:13:57.694	Thread Group 1-5	JDBC Request	1	✓	41	0	1	0
201	14:13:57.761	Thread Group 1-6	JDBC Request	2	✓	41	0	1	0
202	14:13:57.828	Thread Group 1-7	JDBC Request	2	✓	41	0	1	0
203	14:13:57.895	Thread Group 1-8	JDBC Request	0	✓	41	0	0	0
204	14:13:57.962	Thread Group 1-9	JDBC Request	1	✓	41	0	1	0
205	14:13:58.029	Thread Group 1...	JDBC Request	2	✓	41	0	1	0
206	14:13:58.095	Thread Group 1...	JDBC Request	2	✓	41	0	2	0
207	14:13:58.162	Thread Group 1...	JDBC Request	2	✓	41	0	2	0
208	14:13:58.229	Thread Group 1...	JDBC Request	2	✓	41	0	2	0
209	14:13:58.295	Thread Group 1...	JDBC Request	2	✓	41	0	2	0
210	14:13:58.362	Thread Group 1...	JDBC Request	2	✓	41	0	2	0
211	14:14:00.250	Thread Group 1-1	JDBC Request	16	✓	41	0	16	16
212	14:14:00.316	Thread Group 1-2	JDBC Request	3	✓	41	0	1	0
213	14:14:00.383	Thread Group 1-3	JDBC Request	2	✓	41	0	2	0
214	14:14:00.450	Thread Group 1-4	JDBC Request	2	✓	41	0	2	0
215	14:14:00.517	Thread Group 1-5	JDBC Request	2	✓	41	0	1	0
216	14:14:00.583	Thread Group 1-6	JDBC Request	2	✓	41	0	2	0
217	14:14:00.650	Thread Group 1-7	JDBC Request	2	✓	41	0	2	1
218	14:14:00.717	Thread Group 1-8	JDBC Request	1	✓	41	0	1	0
219	14:14:00.784	Thread Group 1-9	JDBC Request	1	✓	41	0	1	0
220	14:14:00.851	Thread Group 1...	JDBC Request	1	✓	41	0	0	0
221	14:14:00.917	Thread Group 1...	JDBC Request	2	✓	41	0	2	0
222	14:14:00.984	Thread Group 1...	JDBC Request	1	✓	41	0	1	0
223	14:14:01.051	Thread Group 1...	JDBC Request	1	✓	41	0	1	0
224	14:14:01.117	Thread Group 1...	JDBC Request	2	✓	41	0	2	0
225	14:14:01.184	Thread Group 1...	JDBC Request	2	✓	41	0	2	0

☐ Scroll automatically? ☐ Child samples? No of Samples 225 Latest Sample 2 Average 22 Deviation 81

JDBCclase.jmx (/home/ivan-1107/JMeterConfFiles/JDBCclase.jmx) - Apache JMeter (3.1 r1770033)

File Edit Search Run Options Help

Test Plan

- Thread Group
 - JDBC Connection Configuration
 - JDBC Request
 - View Results Tree
 - View Results in Table
 - Summary Report**
 - Response Time Graph
 - Graph Results
- WorkBench

Summary Report

Name: Summary Report

Comments:

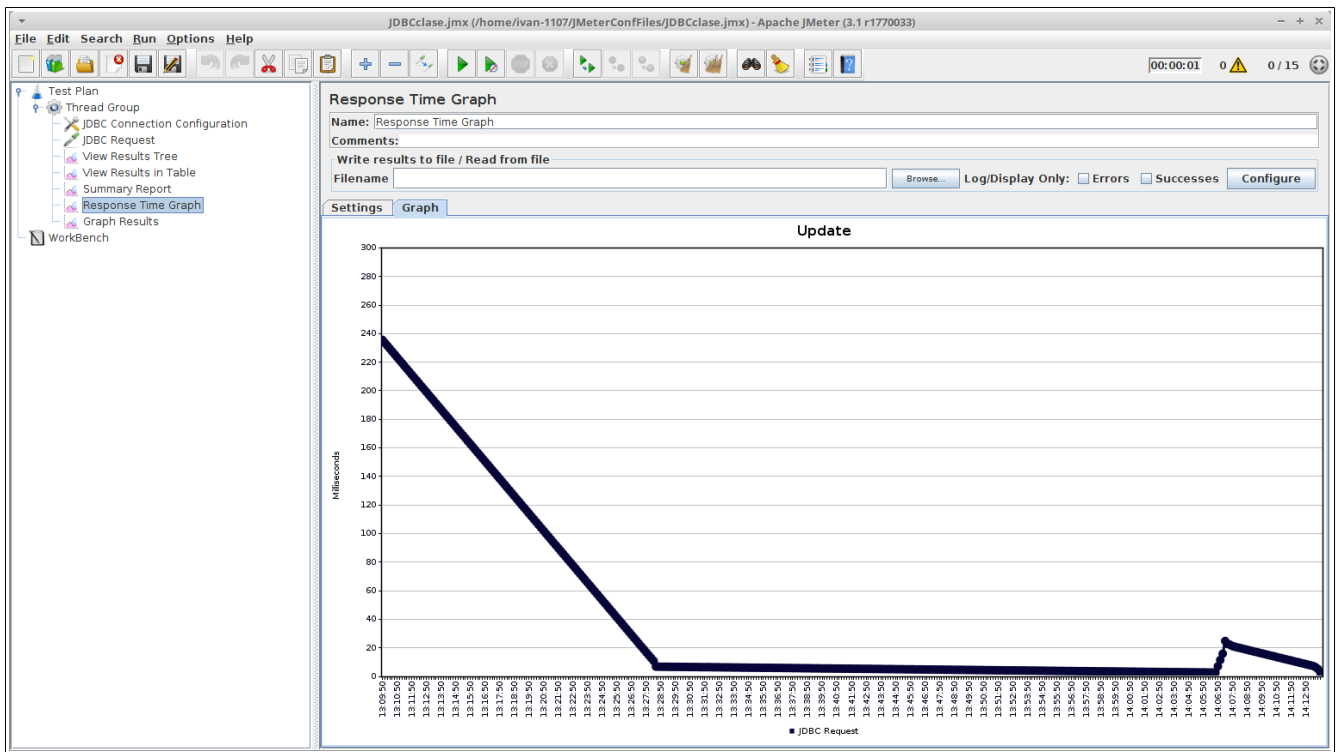
Write results to file / Read from file

Filename: Browse...

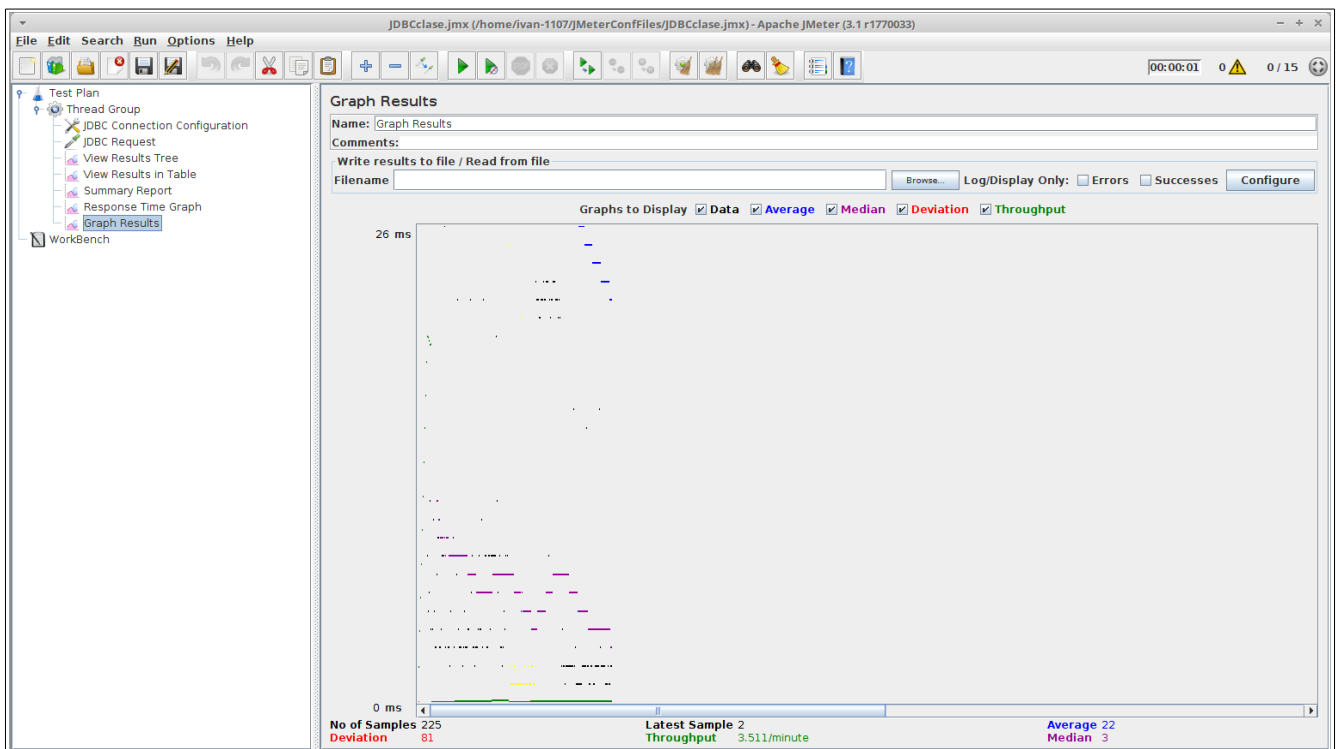
Log/Display Only: ☐ Errors ☐ Successes

Label	# Samples	Average	Min	Max	Std. Dev.	Error %	Throughput	Received KB/sec	Sent KB/sec	Avg. Bytes
JDBC Request	225	22	0	628	81.64	13.33%	3.5/min	0.55	0.00	9606.1
TOTAL	225	22	0	628	81.64	13.33%	3.5/min	0.55	0.00	9606.1

☐ Include group name in label? ☒ Save Table Header



(La ultima bajada, esta es la grafica de los 3 tiempos de respuesta)



- JDBC (Join)

JDBCcclase.jmx (/home/ivan-1107/JMeterConfFiles/JDBCcclase.jmx) - Apache JMeter (3.1 r1770033)

File Edit Search Run Options Help

Test Plan

- Thread Group
 - JDBC Connection Configuration
 - JDBC Request
 - View Results Tree**
 - View Results in Table
 - Summary Report
 - Response Time Graph
 - Graph Results
- WorkBench

View Results Tree

Name: View Results Tree

Comments:

Write results to file / Read from file

Filename: Browse... Log/Display Only: ☐ Errors ☐ Successes

Search: Case sensitive ☐ Regular exp.

Text

Sampler result Request Response data

Thread Name: Thread Group 1-15
 Sample Start: 2017-02-14 14:52:51 CST
 Load time: 29
 Connect Time: 0
 Latency: 11
 Size in bytes: 117430
 Sent bytes: 0
 Headers size in bytes: 0
 Body size in bytes: 117430
 Sample Count: 1
 Error Count: 0
 Data type ("text"/"bin"/""): text
 Response code: 200
 Response message: OK

Response headers:
 924093408, URL=jdbc:mysql://127.0.0.1:3306/test, UserName=root@localhost, MySQL Connector Java

SampleResult fields:
 ContentType: text/plain
 DataEncoding: UTF-8

☒ Scroll automatically?

JDBCcclase.jmx (/home/ivan-1107/JMeterConfFiles/JDBCcclase.jmx) - Apache JMeter (3.1 r1770033)

File Edit Search Run Options Help

Test Plan

- Thread Group
 - JDBC Connection Configuration
 - JDBC Request
 - View Results Tree
 - View Results in Table**
 - Summary Report
 - Response Time Graph
 - Graph Results
- WorkBench

View Results in Table

Name: View Results in Table

Comments:

Write results to file / Read from file

Filename: Browse... Log/Display Only: ☐ Errors ☐ Successes

Sample #	Start Time	Thread Name	Label	Sample Time(ms)	Status	Bytes	Sent Bytes	Latency	Connect Time(...)
295	14:52:47.332	Thread Group 1-15	JDBC Request	29	✓	117430	0	17	0
296	14:52:47.618	Thread Group 1-15	JDBC Request	20	✓	117430	0	11	0
297	14:52:47.686	Thread Group 1-15	JDBC Request	22	✓	117430	0	10	0
298	14:52:47.753	Thread Group 1-15	JDBC Request	47	✓	117430	0	16	0
299	14:52:47.819	Thread Group 1-15	JDBC Request	14	✓	117430	0	8	0
300	14:52:47.886	Thread Group 1-15	JDBC Request	31	✓	117430	0	14	0
301	14:52:48.017	Thread Group 1-15	JDBC Request	33	✓	117430	0	25	21
302	14:52:48.884	Thread Group 1-2	JDBC Request	11	✓	117430	0	5	1
303	14:52:48.951	Thread Group 1-3	JDBC Request	29	✓	117430	0	12	1
304	14:52:49.019	Thread Group 1-4	JDBC Request	28	✓	117430	0	11	0
305	14:52:49.084	Thread Group 1-5	JDBC Request	29	✓	117430	0	12	0
306	14:52:49.152	Thread Group 1-6	JDBC Request	28	✓	117430	0	11	0
307	14:52:49.219	Thread Group 1-7	JDBC Request	28	✓	117430	0	11	0
308	14:52:49.285	Thread Group 1-8	JDBC Request	19	✓	117430	0	8	0
309	14:52:49.352	Thread Group 1-9	JDBC Request	23	✓	117430	0	9	0
310	14:52:49.419	Thread Group 1-10	JDBC Request	28	✓	117430	0	11	0
311	14:52:49.485	Thread Group 1-11	JDBC Request	19	✓	117430	0	8	0
312	14:52:49.552	Thread Group 1-12	JDBC Request	29	✓	117430	0	12	0
313	14:52:49.619	Thread Group 1-13	JDBC Request	10	✓	117430	0	5	0
314	14:52:49.685	Thread Group 1-14	JDBC Request	25	✓	117430	0	10	0
315	14:52:49.752	Thread Group 1-15	JDBC Request	30	✓	117430	0	12	0
316	14:52:50.400	Thread Group 1-1	JDBC Request	29	✓	117430	0	24	19
317	14:52:50.467	Thread Group 1-2	JDBC Request	11	✓	117430	0	6	1
318	14:52:50.534	Thread Group 1-3	JDBC Request	25	✓	117430	0	9	0
319	14:52:50.601	Thread Group 1-4	JDBC Request	14	✓	117430	0	6	0
320	14:52:50.667	Thread Group 1-5	JDBC Request	10	✓	117430	0	4	0
321	14:52:50.734	Thread Group 1-6	JDBC Request	29	✓	117430	0	12	0
322	14:52:50.801	Thread Group 1-7	JDBC Request	12	✓	117430	0	5	0
323	14:52:50.867	Thread Group 1-8	JDBC Request	29	✓	117430	0	12	0
324	14:52:50.934	Thread Group 1-9	JDBC Request	30	✓	117430	0	13	0
325	14:52:51.002	Thread Group 1-10	JDBC Request	32	✓	117430	0	16	0
326	14:52:51.068	Thread Group 1-11	JDBC Request	19	✓	117430	0	7	0
327	14:52:51.135	Thread Group 1-12	JDBC Request	31	✓	117430	0	16	0
328	14:52:51.202	Thread Group 1-13	JDBC Request	34	✓	117430	0	8	0
329	14:52:51.268	Thread Group 1-14	JDBC Request	12	✓	117430	0	5	0
330	14:52:51.335	Thread Group 1-15	JDBC Request	29	✓	117430	0	11	0

☐ Scroll automatically? ☐ Child samples? No of Samples 330 Latest Sample 29 Average 23 Deviation 67

