















Repositório no GitHub

 New repository

 Type  to search



  |      

Create a new repository

A repository contains all project files, including the revision history. Already have a project repository elsewhere? [Import a repository.](#)


Required fields are marked with an asterisk (*).

Owner *

 Ivaneudo 


 /


Repository name *




Great repository names are short and memorable. Need inspiration? How about **scaling-system** ?

Description (optional)



☒  Public

Anyone on the internet can see this repository. You choose who can commit.

☐  Private



You choose who can see and commit to this repository.

Initialize this repository with:

☐ Add a README file



This is where you can write a long description for your project. [Learn more about READMEs.](#)

Add .gitignore


 .gitignore template: None 

Choose which files not to track from a list of templates. [Learn more about ignoring files.](#)

Choose a license

 License: None 

A license tells others what they can and can't do with your code. [Learn more about licenses.](#)

 You are creating a public repository in your personal account.

