

Overview of Employee Satisfaction

[Download PDF](#)

Overall Satisfaction **2.731**

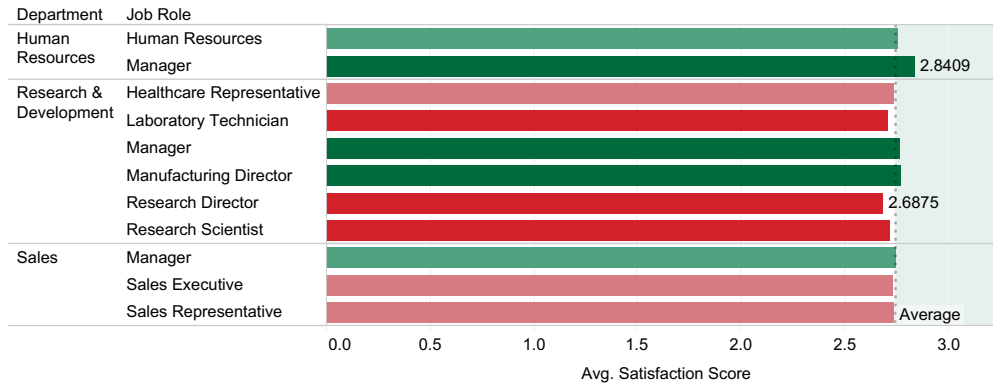
Unhappy Employees **40.88%**
(by Overall Satisfaction)

Overall Satisfaction
by Department

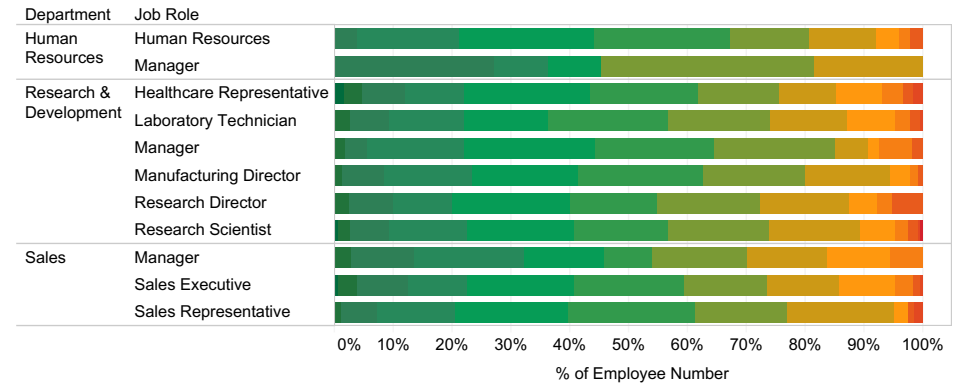
Human Resources	2.774
Research & Development	2.726
Sales	2.735

Satisfaction Metric
Overall Satisfaction

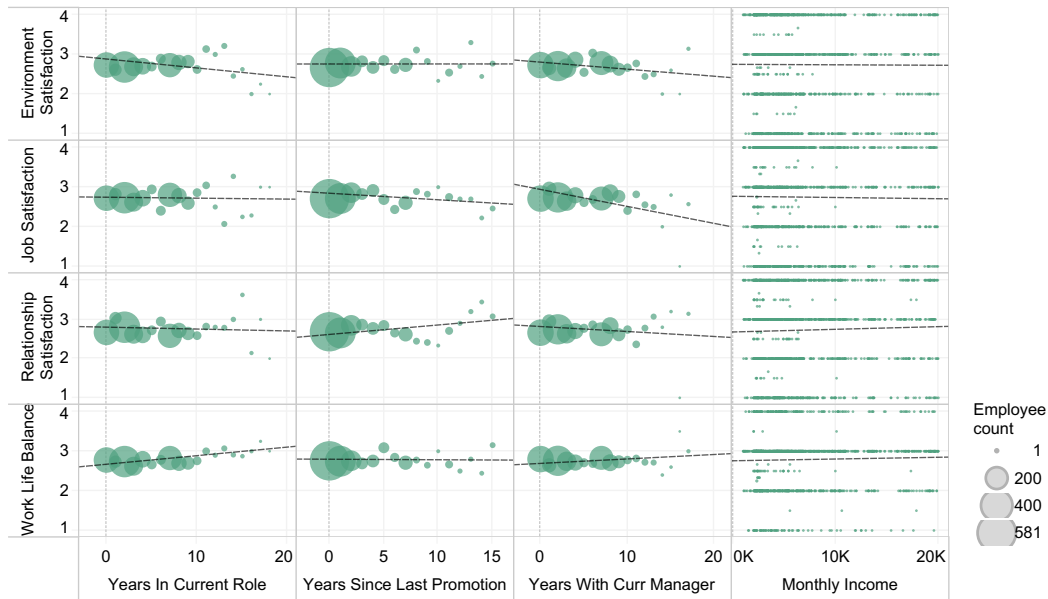
Average Score of Overall Satisfaction (click to filter)



Overall Satisfaction Scores by Department and Job Role (from score 4 to score 1)



Correlation between Satisfaction Scores and Factors



Employee's Satisfaction

Page 1

Department	Job Role	Employee Number	Job Satisfaction All	Environme.. All	Relationship Satisfaction All	Work Life Balance All	Overall Satisfaction 1.1 to 4
Human Resources	Human Resources	103	2	2	4	3	2.75
		133	1	3	4	3	2.75
		177	3	3	4	3	3.25
		184	4	3	4	1	3
		321	3	2	4	2	2.75
		424	1	1	4	3	2.25
		470	3	3	3	3	3
		566	4	1	3	4	3
		590	1	2	3	3	2.25
		608	3	2	2	2	2.25
		665	3	1	2	4	2.5
		698	2	3	3	4	3
		760	2	3	3	1	2.25
		829	2	3	2	3	2.5
		847	4	3	3	1	2.75
		869	4	2	4	3	3.25