

Opening Visual Studio

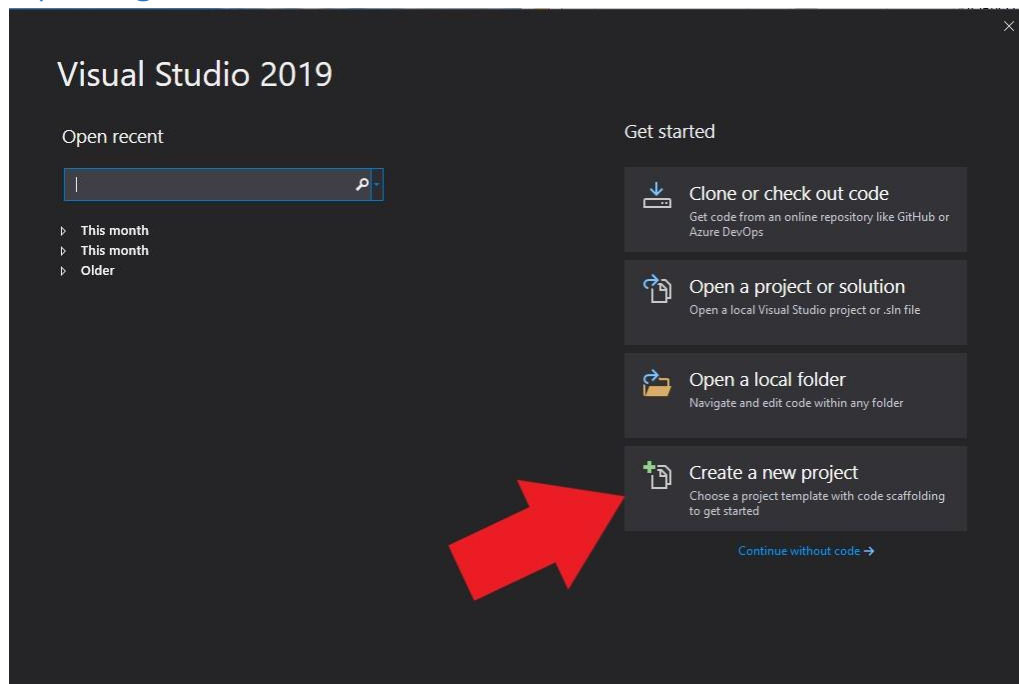


Figure 1 Create a new project

Create a Project

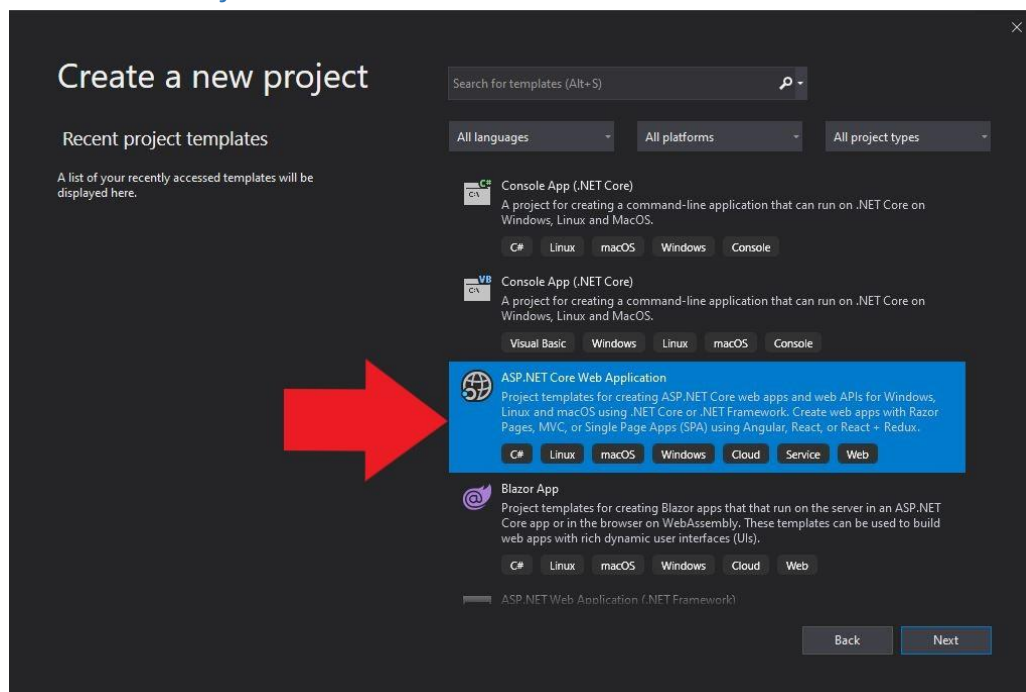


Figure 2 Select ASP .NET Core Web Application

Configure your new project

ASP.NET Core Web Application C# Linux macOS Windows Cloud Service Web

Project name
HelloWorld

Location
C:\Users\meruse\source\repos

Solution name ⓘ
HelloWorld

☐ Place solution and project in the same directory

Back Create

Figure 3 Name project

Create a new ASP.NET Core web application

.NET Core ASP.NET Core 3.1

Empty
An empty project template for creating an ASP.NET Core application. This template does not have any content in it.

API
A project template for creating an ASP.NET Core application with an example Controller for a RESTful HTTP service. This template can also be used for ASP.NET Core MVC Views and Controllers.

Web Application
A project template for creating an ASP.NET Core application with example ASP.NET Razor Pages content.

Web Application (Model-View-Controller)
A project template for creating an ASP.NET Core application with example ASP.NET Core MVC Views and Controllers. This template can also be used for RESTful HTTP services.

Angular
A project template for creating an ASP.NET Core application with Angular

React.js

[Get additional project templates](#)

Authentication
No Authentication
[Change](#)

Advanced
☒ Configure for HTTPS
☐ Require Docker Support
[Requires Docker Desktop](#)

Author: Microsoft
Source: .NET Core 3.1.1

Back Create

Figure 4 Web application Model-View-Controller

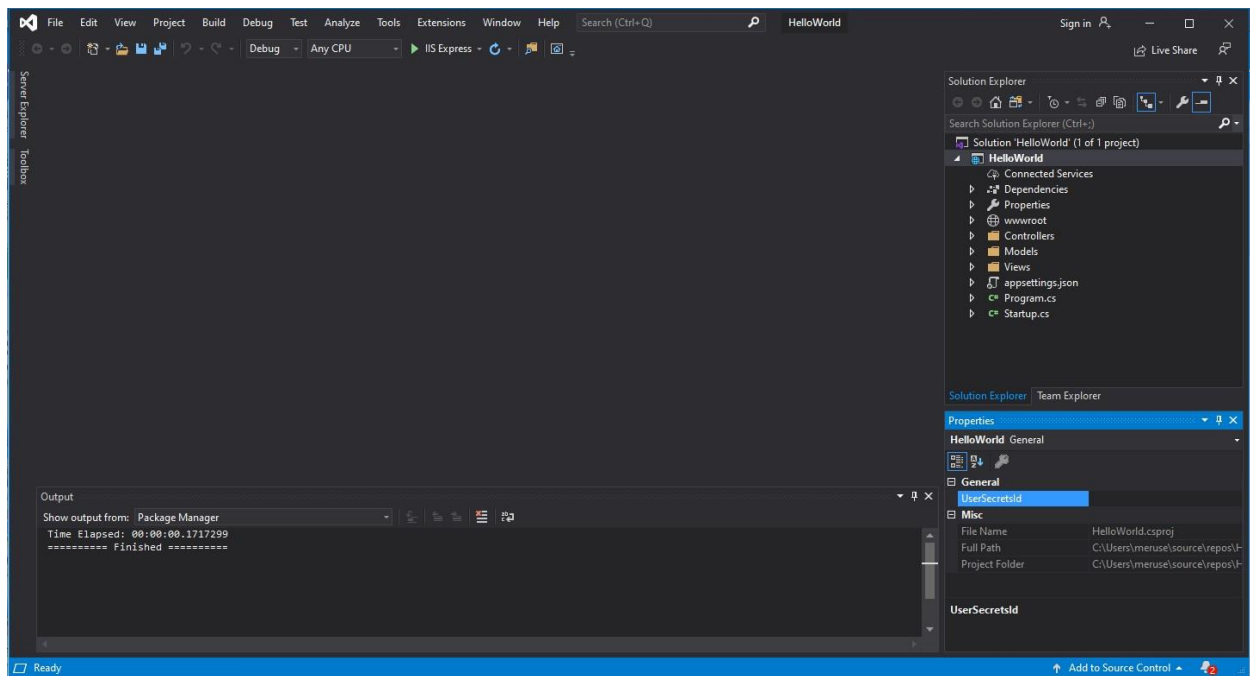


Figure 5 Empty MVC Web Application