

# HOTEL REVENUE REPORT

1/2/2018



9/14/2020



hotel

City Hotel

Resort Hotel

country

All



\$29.12M

Sum of Revenue

\$104.47

Average of adr

368K

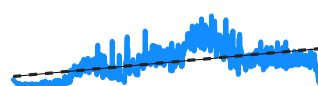
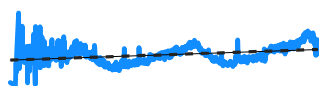
Total Nights

25.81%

Average of Discount

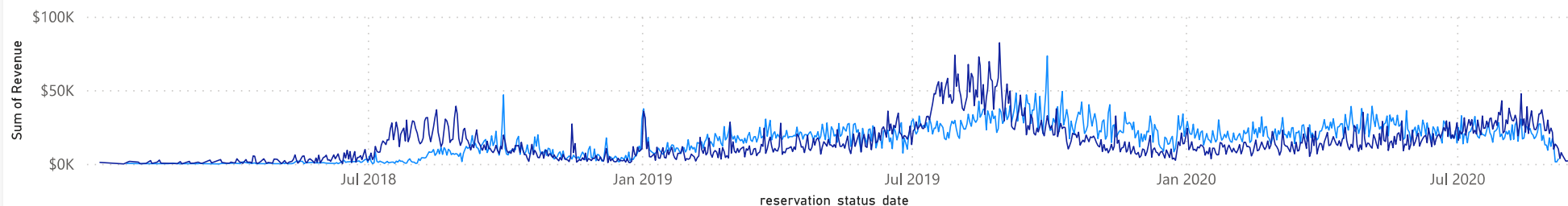
8.69K

Sum of Total Cars



## Sum of Revenue by reservation\_status\_date and hotel

hotel ● City Hotel ● Resort Hotel



Year	Sum of Revenue	Sum of Total Cars	Parking percentage
2018	\$3,725,019.548500041	1,283.00	2.49%
City Hotel	\$1,338,676.754999992	185.00	0.95%
Resort Hotel	\$2,386,342.793499998	1,098.00	3.43%
2019	\$15,497,129.454499973	5,161.00	2.50%
City Hotel	\$8,244,503.866499834	1,384.00	1.29%
Resort Hotel	\$7,252,625.588000067	3,777.00	3.80%
2020	\$9,896,131.054499906	2,248.00	2.05%
City Hotel	\$5,462,240.536500005	532.00	0.88%
Resort Hotel	\$4,433,890.518000045	1,716.00	3.51%
Total	\$29,118,280.057499968	8,692.00	2.36%

## Sum of Revenue by hotel

